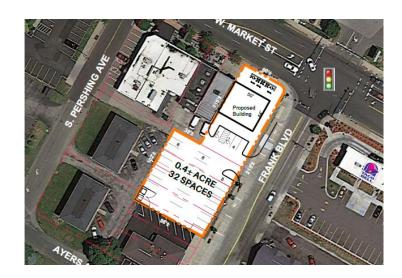


## AKRON, OHIO 1956 W. Market Street

- Potential Retail development located on the corner of West Market and Frank Boulevard
- High traffic area located next to Ken Stewart's Grill and Larry's Main Entrance

Location: 1956 West Market Street, Akron, Ohio 44313





## **PROPERTY DETAILS:**

Proposed retail up to 3,000 Square Feet

**DEMOGRAPHICS: 3- mile** 

Population: 65,511 Households: 29,752 Average Income: \$68,462

## **CONTACT:**

**Chase Darling/ Vice President of Leasing & Site Acquisitions** 

P: 330.800.2345

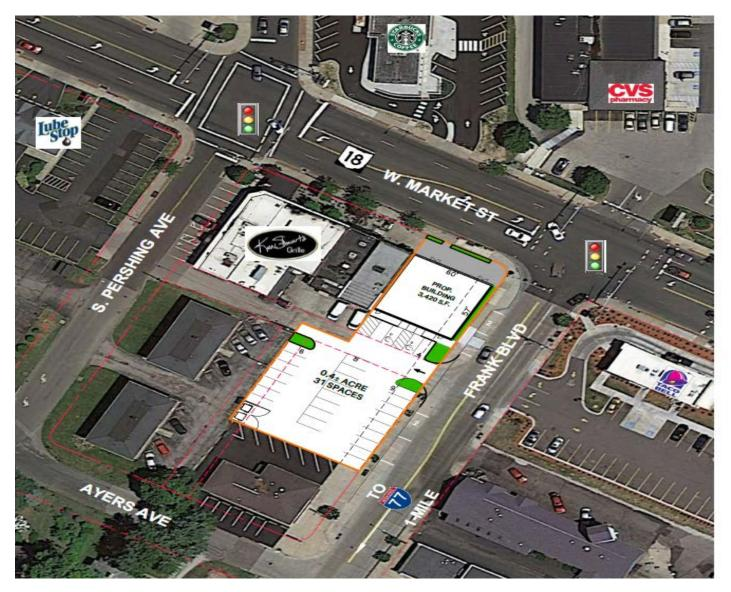
CDarling@LRCRealty.com

1585 Frederick Blvd, Akron, Ohio 44320

P: 330.253.6958 F: 330.253.5242

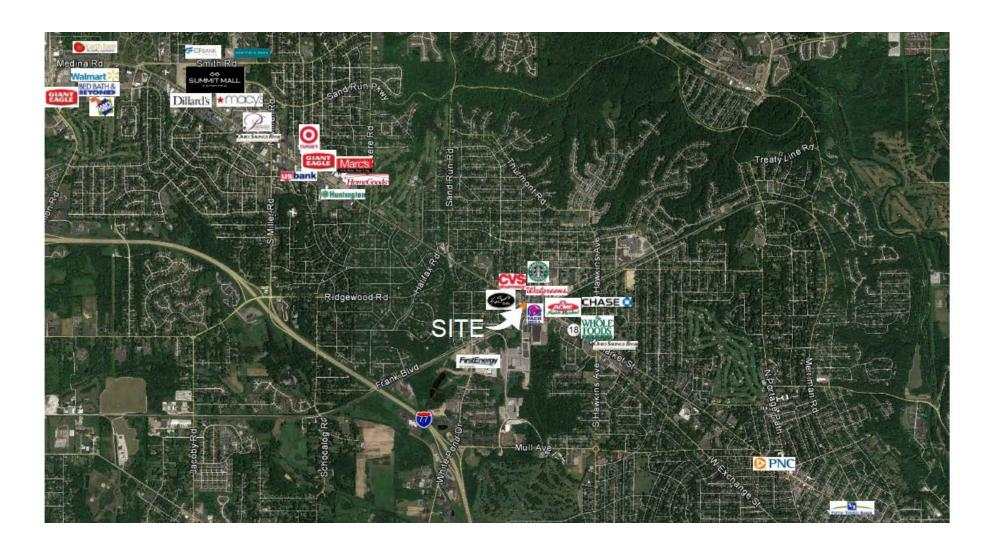
www.LRCRealty.com





1585 Frederick Blvd, Akron, Ohio 44320 P: 330.253.6958 F: 330.253.5242 www.LRCRealty.com





1585 Frederick Blvd, Akron, Ohio 44320 P: 330.253.6958 F: 330.253.5242 www.LRCRealty.com



## **2017 DEMOGRAPHICS**

	1956 West Market Street - 1 mi Radius	1956 West Market Street - 3 mi Radius	1956 West Market Street - 5 mi Radius
	Total	Total	Total
Population			
2017 Estimate	8,816	65,511	157,345
Households			
2017 Estimate	4,198	29,752	67,317
2017 Est. Population by Sex			
Male	4,162	31,017	76,325
Female	4,654	34,493	81,019
Median Age	40.95	41.85	38.59
Average Age	41.20	42.10	40.00
2017 Est. Households by HH In			
Income < \$15,000	625	4,865	12,568
Income \$15,000 - \$24,999	490	3,268	8,493
Income \$25,000 - \$34,999	372	3,082	7,292
Income \$35,000 - \$49,999	553	4,344	9,388
Income \$50,000 - \$74,999	828	5,237	11,340
Income \$75,000 - \$99,999	511	3,069	6,546
Income \$100,000 - \$124,999	290	1,964	4,134
Income \$125,000 - \$149,999	212	1,455	2,766
Income \$150,000 - \$199,999	159	1,144	2,209
Income \$200,000 - \$249,999	67	505	955
Income \$250,000 - \$499,999	73	605	1,183
Income \$500,000+	19	214	444
2017 Est. Avg. Household Incom	•	68,462.00	63,263.00
2017 Est. Median Household Inc	ome 51,634	47,461.21	43,100.03

1585 Frederick Blvd, Akron, Ohio 44320

P: 330.253.6958 F: 330.253.5242

www.LRCRealty.com