

# Turn Key Retail/Office Suite 2,700 SF | 4619 Woodland Ave


4619 Woodland Avenue • Philadelphia • PA

Call: 215-300-9688



#### **Property Summary**

4619 Woodland Avenue, Philadelphia, PA 19143



#### **Location Overview**

Located in West Philadelphia near St. Joseph's University City Campus, at the corner of Woodland Avenue & S Markoe Street.Nearby tenants include Loco Pez, Clarkville, Starbucks, The Green Line Cafe, Dunkin', Four Worlds Bakery, Dottie's Donuts and much more.

## 40,000 SF Total Building Size

#### Main Highlights

- Turn-key retail/office suite
- > 2,700 SF
- Constructed in 2016
- Soft corner location
- Surrounded by market rate and student housing
- Located near St. Joseph's University City
   Campus (formally University of the Sciences)



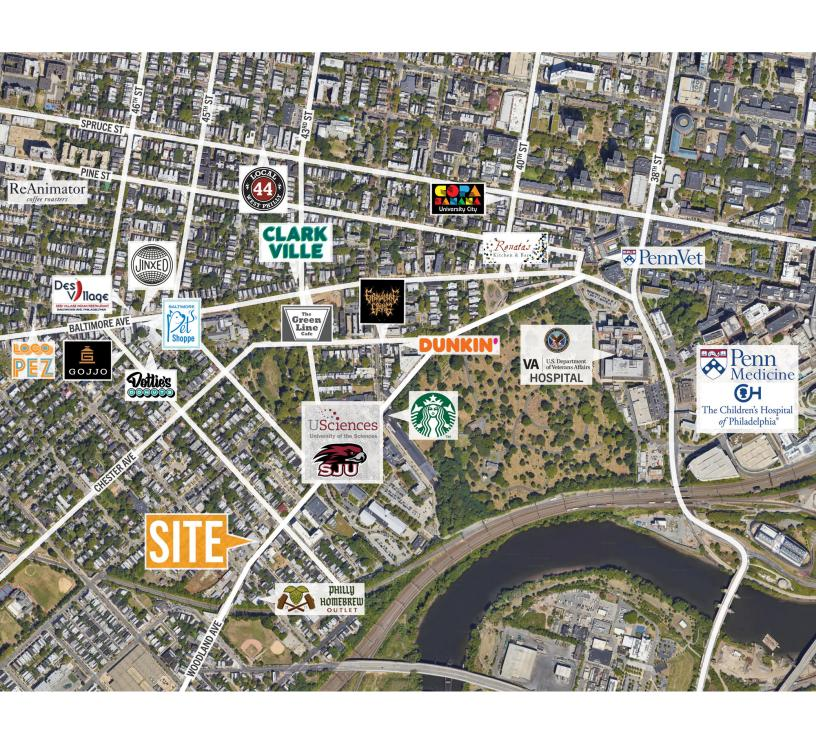
FOR SUBLEASE • 1 Unit • 2,700 SF

Call: 215-300-9688



#### Site Aerial

4619 Woodland Avenue, Philadelphia, PA 19143



FOR SUBLEASE • 1 Unit • 2,700 SF

Call: 215-300-9688

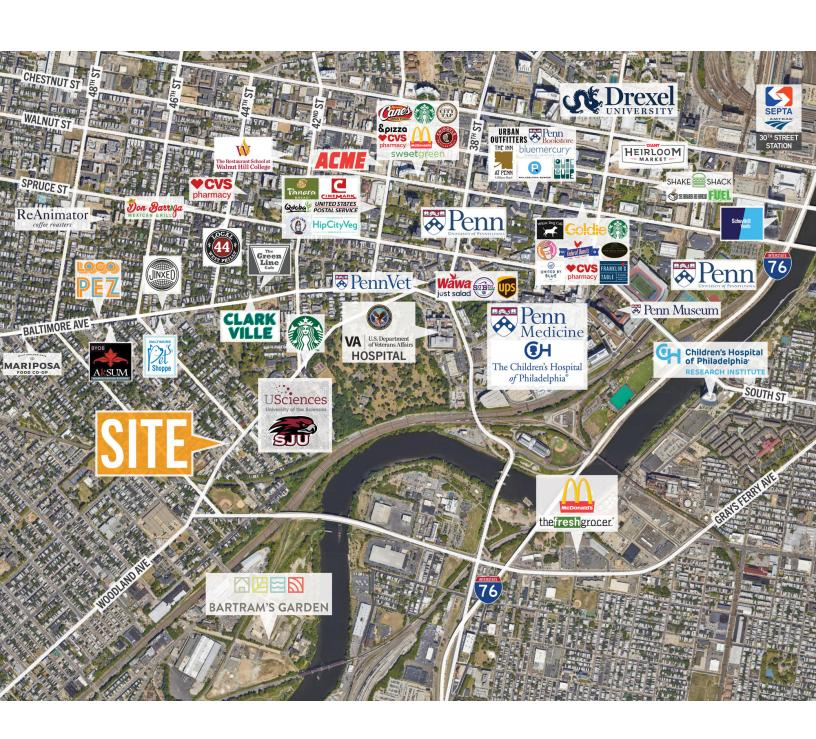
Steve Jeffries
215.300.9688
steve.j@tristatecr.com

Broker is relying on Landlord or other Landlord-supplied sources for the accuracy of said information and has no knowledge of the accuracy of it. Broker makes no representation and/or warranty, expressed or implied, as to the accuracy of such information.



#### **Location Aerial**

4619 Woodland Avenue, Philadelphia, PA 19143



FOR SUBLEASE • 1 Unit • 2,700 SF

Call: 215-300-9688

Steve Jeffries
215.300.9688
steve.j@tristatecr.com

Broker is relying on Landlord or other Landlord-supplied sources for the accuracy of said information and has no knowledge of the accuracy of it. Broker makes no representation and/or warranty, expressed or implied, as to the accuracy of such information.





### 2,700 SF | 4619 Woodland Ave Turn Key Retail/Office Suite

2,700 SF · Call: 215-300-9688

4619 Woodland Avenue • Philadelphia • PA