

71,750 SF for Sale/Lease

Mark Anderson Senior Vice President | Pittsburgh Retail Brokerage +1 412 515 8521 mark.anderson@colliers.com Todd Sussman
Senior Managing Director | Philadelphia
Retail Brokerage
+1 215 928 7575
todd.sussman@colliers.com

Jonathan Levinson Senior Associate | Pittsburgh Retail Brokerage +1 412 515 8545 jonathan.levinson@colliers.com





- **71,750 SF** in 161,685 SF anchor box
- 6.91 AC
- Nearby Baltimore Pike annual average daily traffic over 26,000
- RetailStat estimates **6.8 million visits** in 2023
- Fantastic local demographics
- Nearby tenants include Macy's, Primark,
 Bloomingdales, Nordstrom Rack, and
 Planet Fitness

7-Mile Radius **Demographics**



Number of Households

230,810




Avg. HH Income

\$119,384

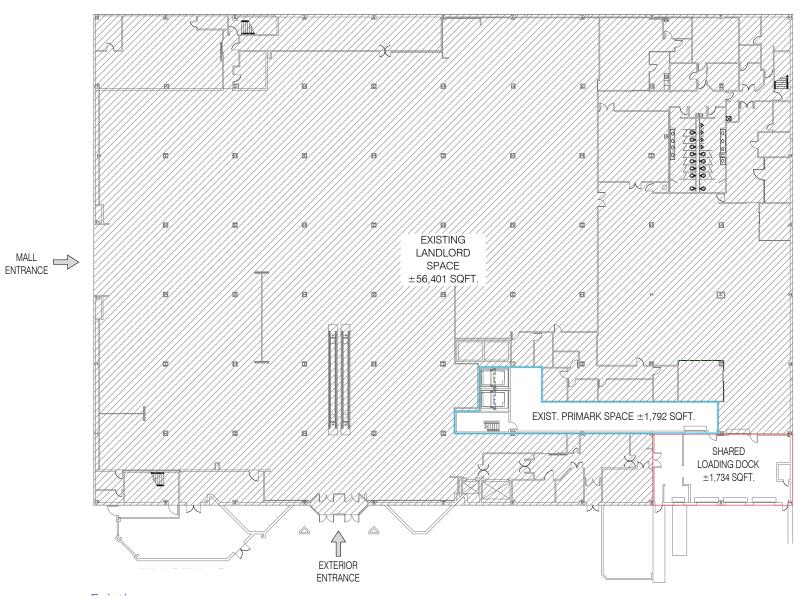


Population

582,632

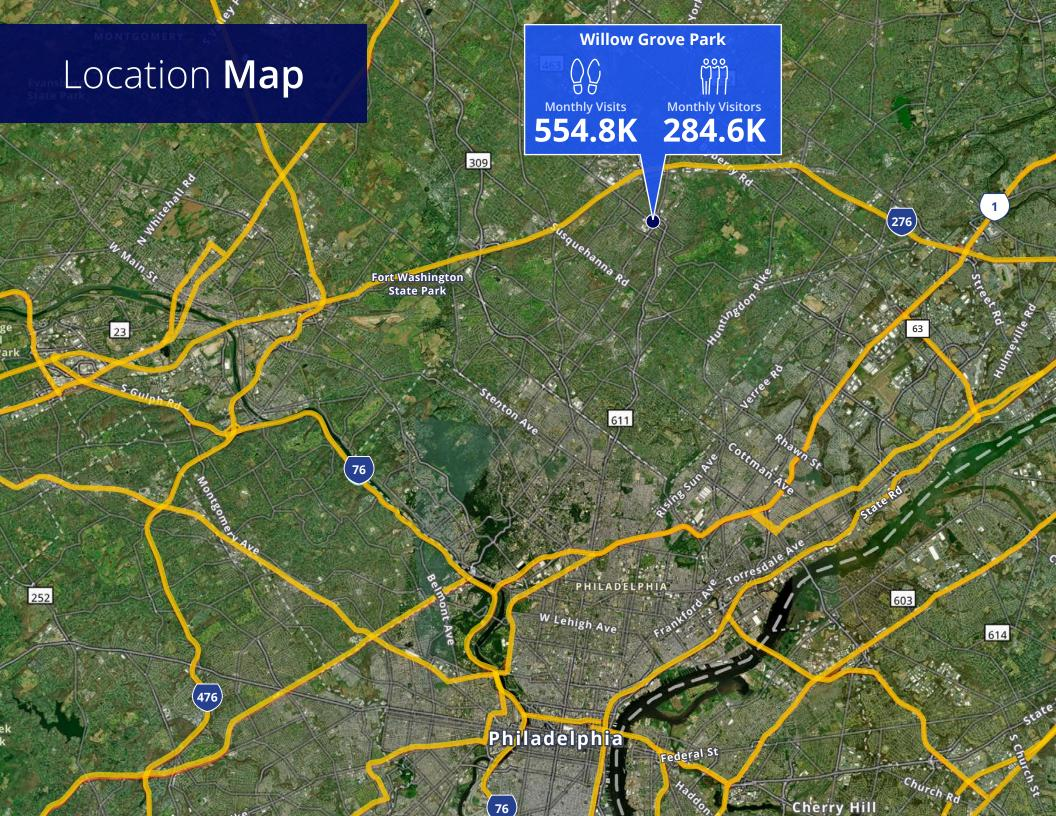


Floor **Plan**



Existing **Level 1 Plan**





Historic Park Rt 202 Drive Time Map Pineville Rd Woodh Cowpath Rd Tyler State Park 213 State Park 15-min Rhawn St Roosevelt-Blvd PHILADELPHIA

Willow Grove, PA

Willow Grove, PA, situated in Montgomery County, is renowned for its robust retail environment, anchored by the expansive Willow Grove Park Mall. This mall is a retail paradise, featuring a wide range of stores from high-end brands to popular chains, alongside diverse dining options. The area around the mall pulses with additional shopping and service businesses, making Willow Grove a comprehensive retail hub. Its accessibility and variety draw shoppers from across the region, solidifying its status as a key destination for retail and entertainment.

Downtown Philadelphia *40-minute drive*

King of Prussia Mall 25-minute drive

Temple University *40-minute drive*



The property is a 161,685 three story retail building attached to the The Willow Grove Mall in Willow Grove PA, approximately 40 min (14 mile) drive to downtown Philadelphia. Part of the property is currently leased to Primark. The Willow Grove Park Mall in Willow Grove, Pennsylvania, opened in 1982 on the historic site of an amusement park. Over the years, it has seen significant changes, including the addition of major retailers like Macy's in 2001 and the introduction of new anchors such as Primark and a Tilted 10 entertainment center, adapting to the evolving retail environment.

| 2500 W. Moreland Road |
|---------------------------------------|
| Willow Grove, PA |
| Montgomery |
| Nordstrom Rack, Macy's, Bloomingdales |
| 161,685 SF |
| 3 |
| 1982 |
| |

| Tax Parcel # | 300014236809 (owned) |
|----------------------|----------------------|
| Zoning | BC - Business Center |
| Intended Use | Retail |
| Opportunity Zone | No |
| Acres | 6.91 AC |
| Premises Type | Anchor |
| Type of Construction | Masonry |
| | |

Contact Us:





Mark Anderson
Senior Vice President | Pittsburgh
Retail Brokerage
+1 412 515 8521
mark.anderson@colliers.com



Todd Sussman
Senior Managing Director | Philadelphia
Retail Brokerage
+1 215 928 7575
todd.sussman@colliers.com



Jonathan Levinson
Senior Associate | Pittsburgh
Retail Brokerage
+1 412 515 8545
jonathan.levinson@colliers.com

This analysis has not been performed in accordance with the Uniform Standards of Professional Appraisal Practice which require valuers to act as unbiased, disinterested third parties with impartiality, objectivity and independence and without accommodation of personal interest. It is not to be construed as an appraisal and may not be used as such for any purpose.