

# V

# **Industrial Warehouse Space**

600 2nd Street, Ellwood City, PA 16117





### **Location Description**

Located in Ellwood City in close proximity to I-79, 376 and the PA Turnpike (76).

## **Property Highlights**

- Approximately 123,000 SF Industrial Warehouse Space (Includes 7,300 SF Office)
- Nine (9) Cranes
- Two (2) Overhead Doors
- One (1) Dock Door (Shared)
- 230V/3Phase/AC

### **Offering Summary**

Lease Rate:	\$2.50 SF/yr (Plus Utilities)
Available SF:	123,000 SF
Building Size:	202,791 SF



#### **PRESENTED BY:**

### **RAY THIMONS**

O:412.995.2231 | C:412.638.1681 rthimons@penncom.com





# Industrial Warehouse Space

600 2nd Street, Ellwood City, PA 16117





### **PRESENTED BY:**

**RAY THIMONS**O:412.995.2231 | C:412.638.1681 rthimons@penncom.com



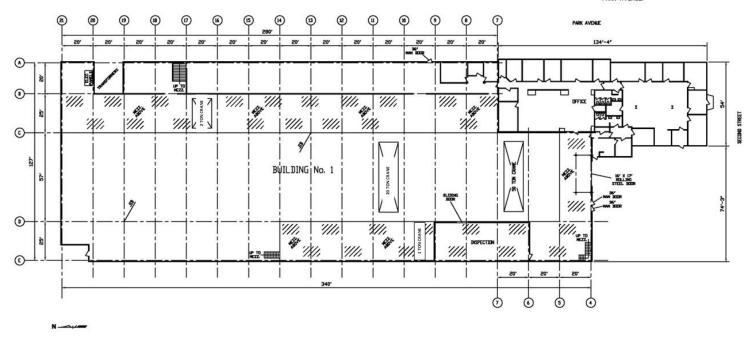
## **FOR LEASE**



# **Industrial Warehouse Space**

600 2nd Street, Ellwood City, PA 16117

WATER SHUTDFF FOR BUILDING #3 % #1 MENS ROOM LOCATED APPROX. 40' FROM FRONT OF OFFICE ON PARK AVENUE.



#### PRESENTED BY:

**RAY THIMONS**O:412.995.2231 | C:412.638.1681 rthimons@penncom.com





### 600 2nd Street Ellwood City, PA 16117

Township/Boro/Ward County Building Number

Lawrence 600

Cranes: (1) 50/10-ton (37' lift); (4) 20-ton; (1) 7.5-ton; (1) 5-ton; (1) 2-ton; (1) 1-ton

Building and Land Data

Gross SF: 202,791

Floors: 1

Dimensions:

Lot Size: acres

Parking: spaces

Ind. Intended Use:

Ind Present Use: Industrial Warehouse

Year Built: Year Renv:

Construction: Metal/Block

**Building Details** 

Truck Height: 1 Ceiling: 45' (height varies by bay)

Grade Level: 2 Zoning:

Column Spacing: Sprinklers: N

Elevators: N Rail: N

Barge: N Cranes: Y

Utilities

Heat in Warehouse: CoRayVac

Freezer or A/C in Warehouse:

HVAC in Office: Y
Lighting Type: LED

Electric Company: Ellwood City

Amps: Volts: 230 Phase: 3

Gas Company: Columbia
Sewer Company: Ellwood City

Water Company: PA American Water

Pricing

Tax Amount: Office Rental Rate:

Rent per Month: Warehouse Rental Rate:
Gross/Net: Modified Gross Blended Rental Rate:

Escalations: Rental Price/SF: \$2.50/SF (+utilities)

Sale Price: Smallest Division:
Sale Price/SF: Largest Division::

Availabilities

Available SF: Office SF: Warehouse SF: Possession Date: 123,000 7,300 115,700

No warranty or representation, express or implied, is made as to the accuracy of the information contained herein, and same is submitted subject to errors, omissions, change of price, rental or other conditions, withdrawal without notice, and to any special listing condition, imposed by our principals.