

SUBLEASE | 4,708 SF – DOCK HIGH & CLEAR SPAN 6102 Benjamin Road, Tampa, FL 33634

2 DOCK HIGH DOORS | CORNER UNIT | 1 MILE FROM TAMPA INTERNATIONAL

Robbie Lober, SIOR Managing Member 727 999 1806 Robbie@Loberrealestate.com Devin Beeler, CPA
Senior Associate
727 709 2179
Devin@Loberrealestate.com




Property Overview

Google Maps Link:	Click Link Here!
Address:	6102 Benjamin Rd, Tampa, FL 33634
Unit Size:	4,708 SF (clear span)
Term:	Negotiable
Loading:	Two (2) dock high doors (10'Wx10'H)
Power:	400 Amps 280 Volt 3 phase
Clear Height:	18 ft
Zoning:	SPI-AP-3 - Special Public Interest - Airport
Office:	400 sq ft + 2 restrooms
County / Market:	Hillsborough / Tampa Airport

Call or text for pricing & details!
Same day showings offered!


Devin Beeler (727) - 709 - 2179 Robbie Lober (727) - 999 - 1806



Unit Photos











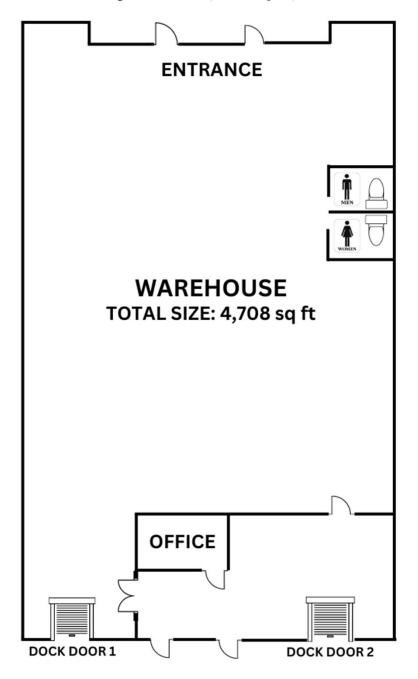




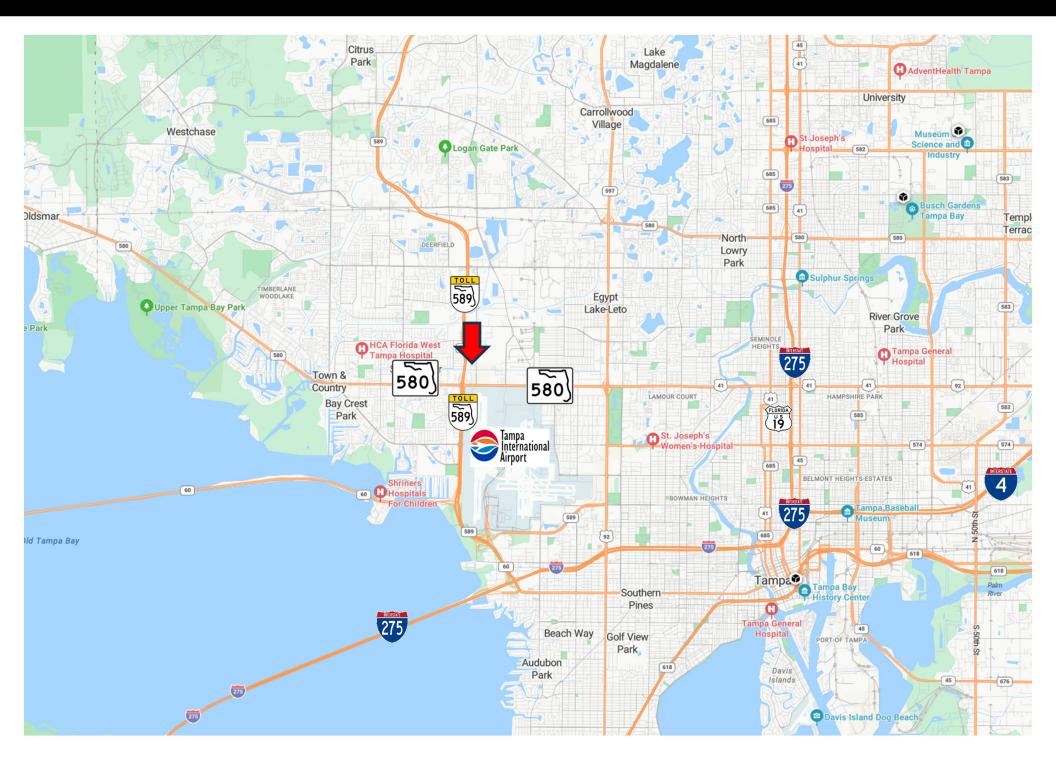


FLOOR PLAN

6102 Benjamin Rd, Tampa, FL 33634



Easy access to TPA, Hillsborough Ave, Anderson Rd, and SR 589 (Vet Expressway)





Contact for pricing and more info:

Robbie Lober, SIOR Managing Member 727 999 1806

Robbie@Loberrealestate.com

Devin Beeler, CPA Senior Associate 727 709 2179 Devin@Loberrealestate.com

