



THE PROPERTY



6955 Stockton Blvd Sacramento, 95823

REGION **AVAILABILITY** ZONING **OPPORTUNITY PRICING**



Sacramento Sacramento APN: 043-022-0032



-/+12,400 SF Building -/+0.88 Acres



SC- Shopping Center



Retail and Automotive Building



\$2,999,000.00





This building +/-12,400 of retail / auto repair with roll-up doors and secured by the fenced and gated yard.



The building is zoned **Shopping Center (SC)**.



The asking price is \$2,990,000.00 NNN.



FOR SALE

















THE BUILDING

- This **multi-tenant retail building** was constructed in 1989 and is now being offered for Sale.
- The building consists of +/-12,400 SF of retail and automotive repair space.
- The property has seven retail spaces with a variety of users ranging from mobile phone and restaurant tenants to hair supply and automotive repair.
- The building offers the opportunity to penetrate the desirable south Sacramento marketplace.





























VALUATION

Rent Roll	Suite	Start		Actual (Monthly)							
			End	USF		Vacant SF	Rent/USF	Rent/RSF	Rent	CAM	Total
Lugo Auto	Н		1/31/2016	4,450	4,450	0		\$1.29	\$5,750.00	\$667.50	\$6,417.50
Family Chiropractic	G		11/30/2014	1,010	1,010	0		\$1.71	\$1,724.00	\$151.50	\$1,875.50
Salah Mobile	F		3/3/2017	1,010	1,010	0		\$1.70	\$1,717.00	\$151.50	\$1,717.00
Barber Shop	E		11/30/2016	1,010	1,010	0		\$1.71	\$1,724.00	\$151.50	\$1,724.00
Mind My Business	D			1,010	1,010	0		\$1.71	\$1,717.00	\$151.50	\$1,868.50
Mexican Restaurant	С			1,010	1,010	0		\$2.52	\$2,550.00	\$151.50	\$2,701.50
Vacancy	A+B			2,500	2,500	2,500		\$0.00	\$0.00	\$0.00	\$0.00
Sub Total Additional Income					12,000	2,500	CodAs		\$15,182.00	\$1,425.00	\$16,304.00
Total											\$16,304.00

INCOME AND EXPENSE STATEMENT Annual Income NET

Net Operating Income

Cap Rate Stabilized Value Price Per RSF Price Per Total Lot SF \$182,184.00

\$182,184.00

Sale Price: 6.0%

\$2,999,000.00

\$249.91

We obtained the information above from sources we believe to be reliable. However, we have not verified its accuracy and make no guarantee, warranty or representation about it. It is submitted subject to the possibility of errors, omissions, change of price, rental or other conditions, prior sale, lease or financing, or withdrawal without notice. We include projections,

opinions, assumptions or estimates for example only, and they may not represent current or future performance of the property. You and your tax and legal advisors should conduct your own investigation of the property and transaction.





THE REGION

California is the fifth largest economy in the world with Sacramento being its capital. Historically known for its flooding, Sacramento is an intersecting point for both the American & Sacramento River at Discovery Park.

The City of Sacramento has roughly 525,000 residents while entire Sacramento County has nearly 1,600,000 residents.

Sacramento County is home to numerous other populated and expanding metro areas: Elk Grove, Natomas, Rancho Cordova, & Citrus Heights.

With a reputation of being a small capital city compared to the much larger cities of L.A. & S.F, Sacramento continues to grow as the state population continues to decrease.

A majority of California's state workers are employed within county limits while the capital city of California continues to see job growth and constant real estate development in both residential and commercial sectors, despite high interest rates.

The corridor is home to a wide range of small, often family-owned businesses, reflecting the diverse cultural makeup of the surrounding neighborhoods.

Compared to other areas in Sacramento, and especially to the Bay Area, South Sacramento often offers more affordable real estate and business opportunities. This lower entry point can make it attractive to investors.



DEMOGRAPHICS

CONSUMER SPENDING

5 mile Households



RESIDENT POPULATION



2010 32,633 2023 32,982 2028 33,036

TRAFFIC COUNT



-/+ 29,669

EDUCATION

% Breakdown - 2024



30% Some College, No Degree

21% Bachelor's Degree

18% High School Graduate

18% Advanced Degree

8% Some High School, No Diploma

7% Associate Degree

HOUSE HOLD INCOME



5 mile 2024 Households

< \$25K **23,750**

\$25K - 50K **22,952**

\$50K - 75K **22,450**

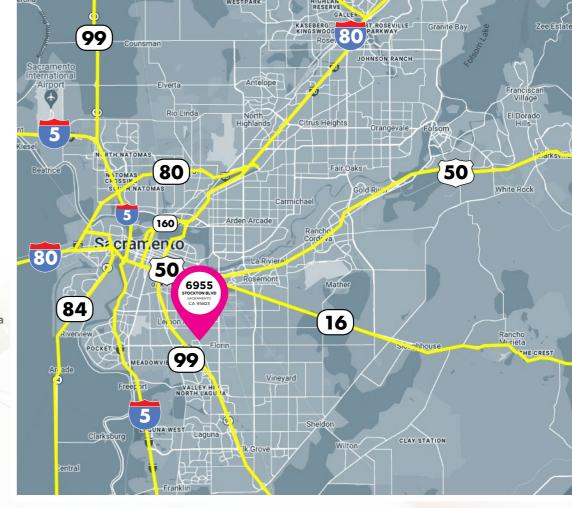
\$75K - 100K **17,132**

\$100K - 125K **15,754**

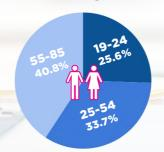
\$125K - 150K 1,015,509,211

\$150K - 200K **9,211**

\$200K+ 9,701



2023 POPULATION BY AGE



TOTAL HOUSE HOLDS - 2024



10 mile

358,820



BUYER REPRESENTATION







The Mueller Team has experience in all aspects of Buyer representation be it Retail, or Restaurants, Office, or Industrial, Apartments, or Land.

As a Buyer of Real Estate, you have needs, and expectations which our team understands. Whether you are an owner/user, developer, institutional investor, or boutique, our market knowledge is superior, and we know how to locate the asset ideal for your needs at the price you desire. Whether the asset is currently listed for sale, or one that has yet to be brought to market.

We have the contacts, relationships, and skill to find the perfect fit for your requirements, and at the price you are seeking. And, to deliver on our promise and commitment to you, our client, service above self. We look forward to working with you.









should be verified through an independent investigation by the recipient, prior to execution of legal documents or purchase, to determine the suitability of the property for their needs. Logos and/ or pictures are displayed for visual purpose only and are the property of their respective owners. CalDRE# 01011224

