

Millburn Village Mall - ±67,228 SF For Lease



Millburn Village is a 66,614 SF neighborhood shopping center located on Vauxhall Road, just north of Valley Street. There is convenient access from Route 24, I-78 and Garden State Parkway. The customer base is drawn from the surrounding residential communities of Millburn, Short Hills, Livingston and Union / Vauxhall.

UNIT	TENANT	SF	UNIT	TENANT	ST
A01	5 Guys Burgers & Fries	2,000	B19	Vacant	1,500
A02	Bottle Crown Liquors	2,500	OF-1	LEASED	300
A03	Kicks & Sticks Sporting Goods	2,042	OF-2	AVA Nails	580
A07	Staples – Office Superstore	20,700	OF-3	LEASED	418
A09	Melovino	2,600	OF-4	LEASED	300
A10	Walgreen's	21,112	OF-5	LEASED	213
A11	Maple Kosher Butcher	1,980	OF 2-1/2	Kumon Learning Center	1,741
A12	Twin Boro PT	2,260	OF 2-3	Arnold's Tailor Shop	528
B13	LEASED	939	OF 2-5	Vacant	1,900
B14	D&M Jewelers (1) (2)	544	OF 2-6	Lightstone Group	580
B15	Subway	890	OF 2-7	Authentic Pilates	1,200
B16	Dragon Garden	600	OF 2-9	LEASED	297
B17	H&J Convenience	800	Padsite (1)	Vacant	1,500
B18	Porto Falafel (2)	1,100	(1) Can be combined (2) Can be available with 60 days notice		

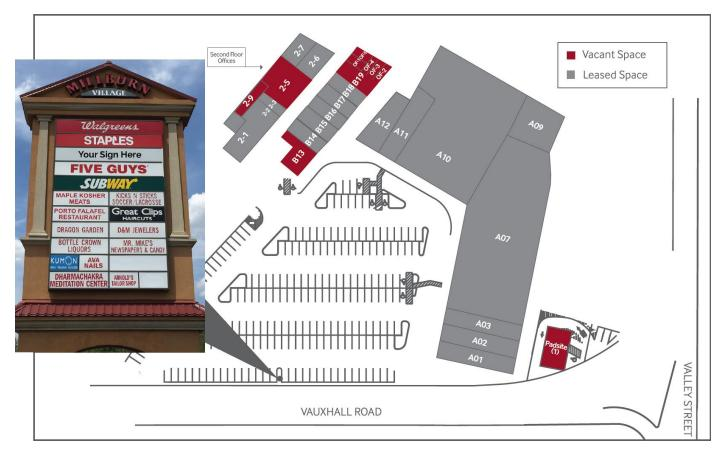
For additional property information or to arrange an inspection, please contact the exclusive brokers:

Tamara J. Blau Senior Director 973.379.6644 x 148 tblau@blauberg.com





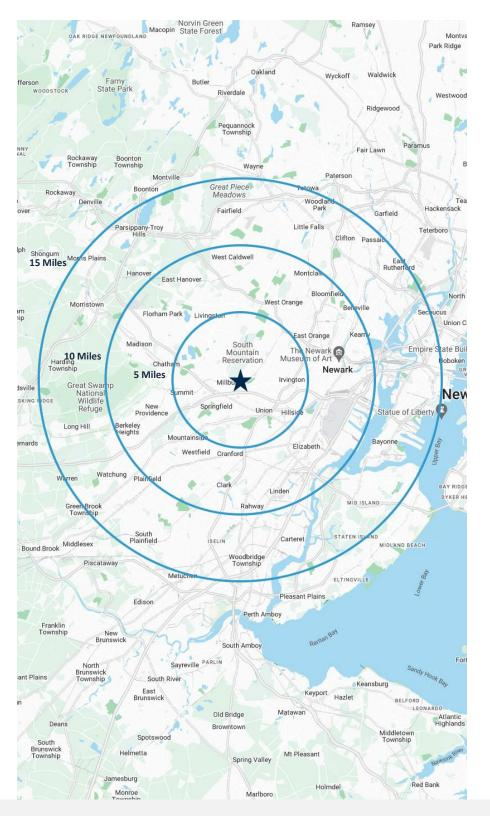




For additional property information or to arrange an inspection, please contact the exclusive brokers:

Tamara J. Blau Senior Director 973.379.6644 x 148 tblau@blauberg.com





5 MILES

Total Population: 551,313

• Households: 199,861

Median Household Income: \$107,540

• Average Household Size: 2.7

Transportation to Work: 290,516

Labor Force: 440,087

10 MILES

• Total Population: 1.7M

Households: 625,001

Median Household Income: \$108,695

• Average Household Size: 2.7

Transportation to Work: 888,763

Labor Force: 1.37M

15 MILES

Total Population: 3.78M

Households: 1.41M

Median Household Income: \$114,943

Average Household Size: 2.6

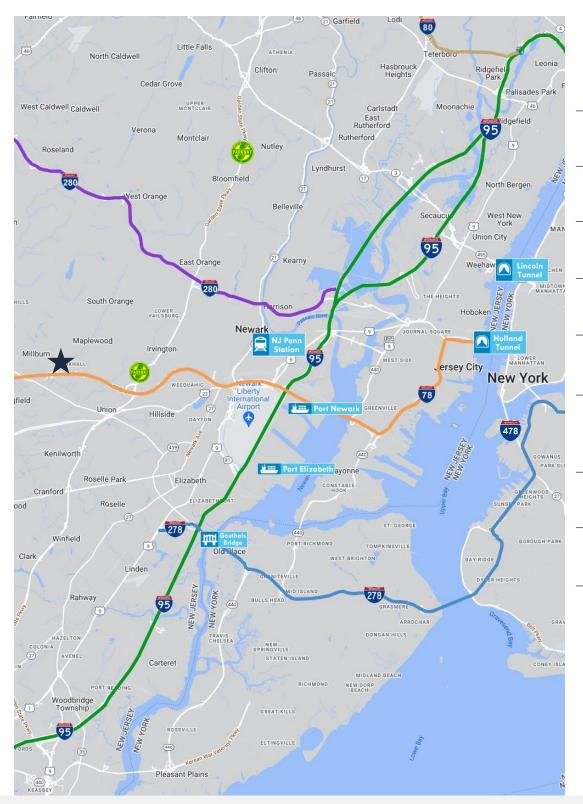
Transportation to Work: 2.01M

Labor Force: 3.07M

For additional property information or to arrange an inspection, please contact the exclusive brokers:

Tamara J. Blau Senior Director 973.379.6644 x 148 tblau@blauberg.com





ACCESSIBILITY



0.8 MI I-78



2.5 MI GSP Exit 142



7.9 MI US Hwy 1 & 9



8.8 MI I-95 Exit 14



9.0 MI Penn Station



9.7 MI Newark Airport



10.6 MI Ports Newark and Elizabeth



17.4 MI Holland Tunnel



18.5 MI Lincoln Tunnel

For additional property information or to arrange an inspection, please contact the exclusive brokers:

Tamara J. Blau Senior Director 973.379.6644 x 148 tblau@blauberg.com

