

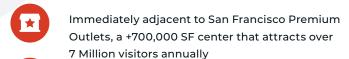
Pacific Pearl is a grocery-anchored, Asian-themed, foodcentric center with heavy regional draw. Anchored by 99 Ranch Market and relevant and exciting restaurant concepts, Pacific Pearl draws local and regional consumers alike and is located in the heart of the Tri-Valley trade area serving Dublin, Pleasanton and Livermore with an immediate trade area of over 200,000 people.





PROPERTY

HIGHLIGHTS



569 Parking stalls / 5.15 per 1,000 SF

Direct Access to I-580

Seeking - Quick Service Restaurants, Financial Services, Health & Wellness and Specialty Retail Uses

DEMOGRAPHICS	1 MILE	3 MILES	5 MILES	
Population	8,647	88,049	202,198	
Avg. Household Income	\$196,817	\$209,142	\$221,018	
Daytime Population	18,625	55,882	108,250	

TRAFFIC COUNTS	Source: 2020 Esri
Interstate 580	209,000 ADT
El Charro Road	165,000 ADT

FULL PROPERTY

SITE PLAN

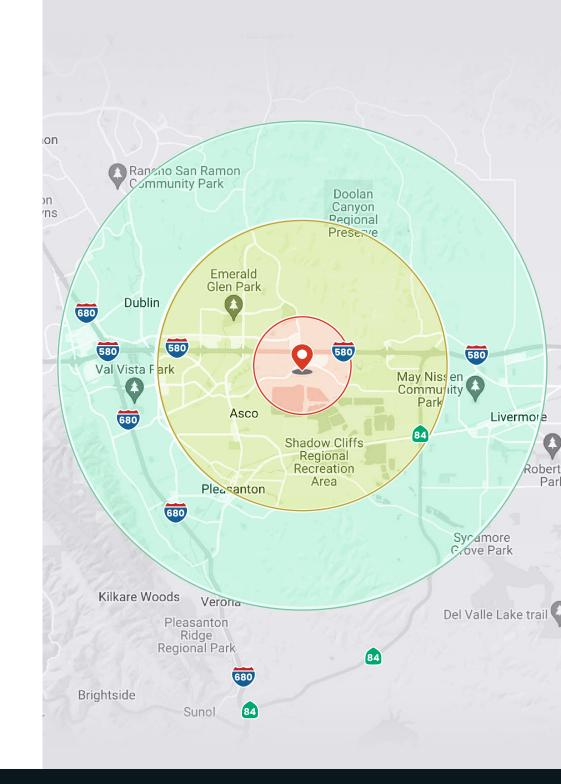
UNIT	TENANT	SF
A-101	AVAILABLE	3,690
A-102	AVAILABLE	3,754
A-105	ТОР РОТ	2,968
B-101	85 DEGREES BAKERY	3,044
B-103	мими нотрот	2,617
B-104	MYEONGDONG JA JANG	1,403
B-105	LERN EDUCATION	963
B-106	SOMISOMI SOFT SERVE	963
B-107	HEY! IM YOGOST	958
B-109	BONCHON CHICKEN	1,906
B-110	HAIR CODE SALON	963
B-113	KURA SUSHI	3,549
B-114	AVAILABLE	1,309
B-115	AVAILABLE	1,296
B-116	PAINT NAIL BEAUTY SPA	1,230
B-118	A2B INDIAN VEGETARIAN RESTAURANT	2,231
C-101	MALATOWN	3,009
C-103	FIERY SHANGHAI	4,424
D-101	BASIL DELIGHT	1,404
D-102	BAMBU	1,037
D-103	PLEASANT DENTAL CARE	1,041
D-104	TAK YUAN HERBAL	1,060
D-105	AVAILABLE	1,301
D-106	AVAILABLE	1,223
D-107	AVAILABLE	1,220
D-108	AVAILABLE	1,174
D-109	TRANSPACIFIC INSURANCE	1,605
D-110	LEASED	1,706
D-112	EAST BAY VISION CENTER	1,532
E-101	CLOUDDISH	1,371
E-102	AVAILABLE	1,647
E-103	SPECIAL NOODLE	2,424
E-104	YIN JI CHANG FEN	1,798
E-106	LEASED	3,166
F-108	99 RANCH MARKET	30,125
G-101	KING WAH	15,625



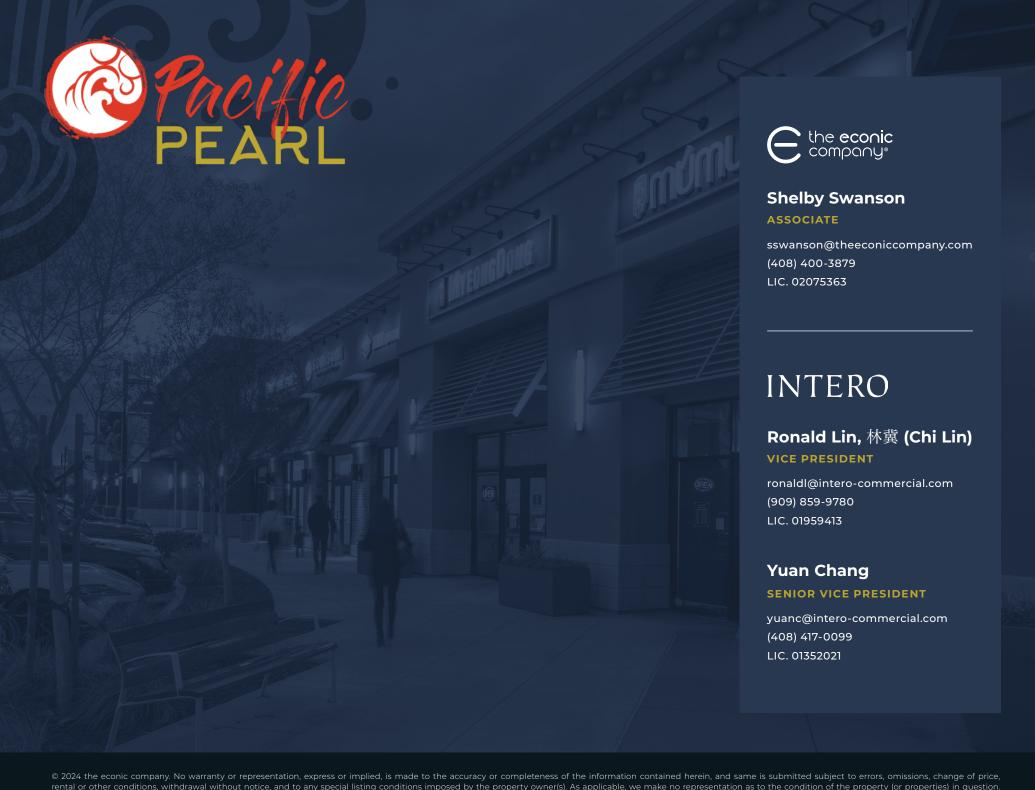
DEMOGRAPHICS

DRIVE TIME

DEMOGRAPHICS (2023)	5 MIN	10 MIN	15 MIN
2028 Total Population (Estimated)	20,491	145,779	288,914
2023 Total Population	20,475	143,585	285,032
Total Daytime Population	21,049	164,561	308,726
Median Age	37.4	38.2	39.3
Total Households	7,158	50,070	98,462
Total Housing Units	7,372	52,348	102,456
Total Owner Occupied Housing Units	4,443	32,293	68,480
Total Renter Occupied Housing Units	2,715	17,777	29,982
Average Household Income	\$220,614	\$202,861	\$211,249
Median Household Income	\$188,316	\$162,664	\$170,038
Per Capita Income	\$76,102	\$70,558	\$72,944
Population 25+ yrs	13,488	97,546	195,105
% Population 25+ yrs & Some College	9.5%	12.8%	13.1%
% White Collar Occupations	87.1%	82.5%	81.7%
% Blue Collar Occupations	5.3%	8.0%	8.4%
Average Household Size	2.85	2.79	2.84







rental or other conditions, withdrawal without notice, and to any special listing conditions imposed by the property owner(s). As applicable, we make no representation as to the condition of the property (or properties) in question.