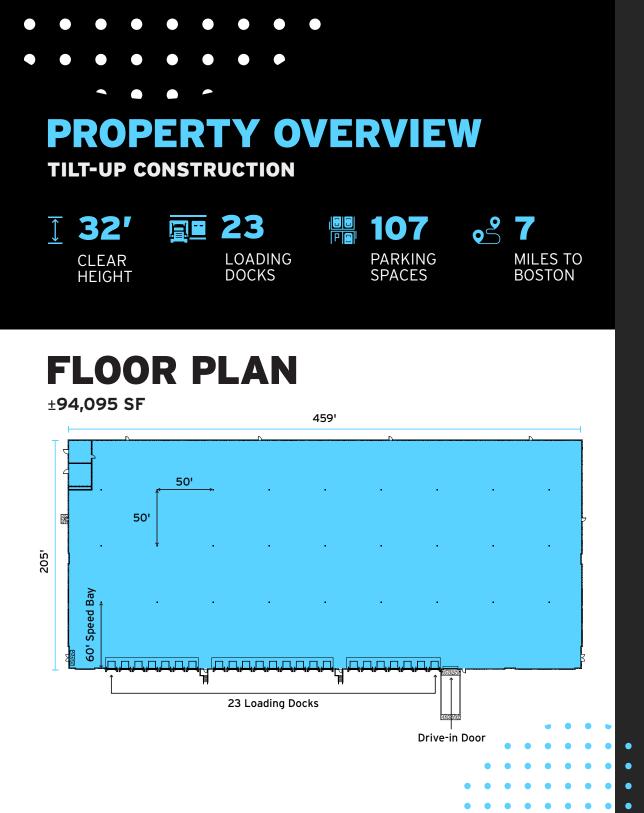


±25,000-94,095 SF AVAILABLE BRAND NEW CONSTRUCTION URBAN INFILL LOCATION



D-PH PM Pugh Management

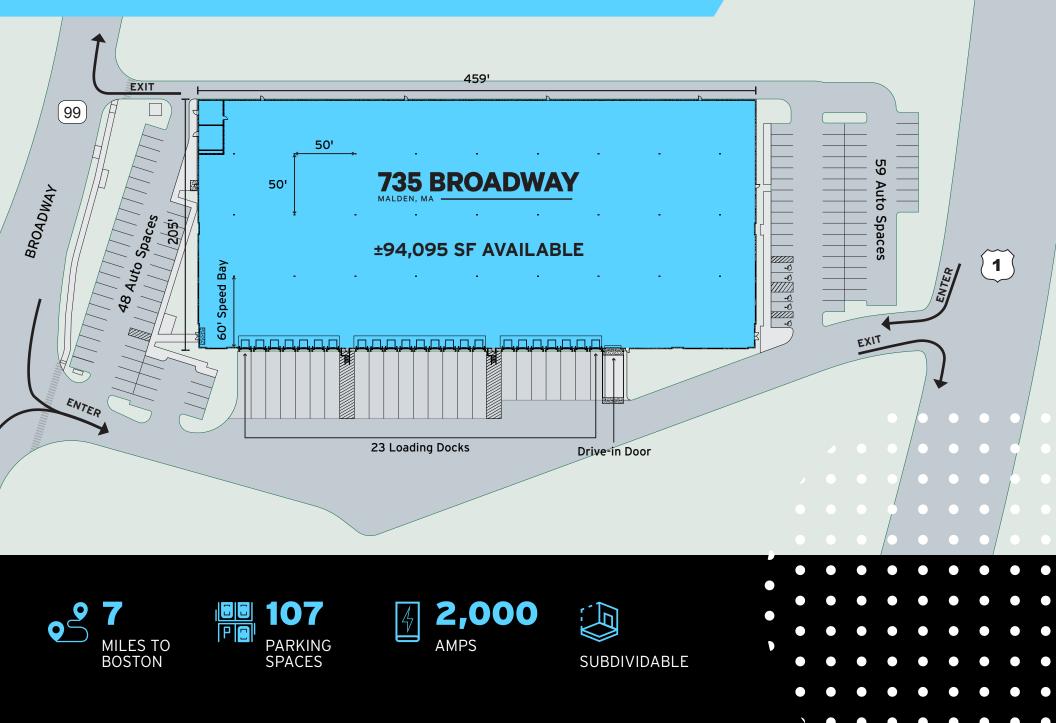




Building SF Warehouse Office	± 25,000-94,095 SF (Ability to subdivide) ±94,095 SF BTS
Acreage	±4.69 Acres
Clear Height	32'
Column Spacing	50' x 50' with 60' Speed Bay
Loading	23 Loading Docks 1 Drive-in Door
Power	2,000 amps, 480 volt, 3-phase, 4 wire
Parking	107 Spaces
Lighting	LED
Sprinklers	ESFR with Diesel Pump
Floor Slab	7" Unreinforced Concrete Slab
HVAC	100% Heated (RTU's)
Truck Court Depths	140'
Building Dimension	205' x 459'
Construction	Tilt-Up Construction
Roof	60 Mil Tpo
Utilities Water/Sewer Gas Electric	City of Malden National Grid National Grid

•

SITE PLAN



SITE ACCESS

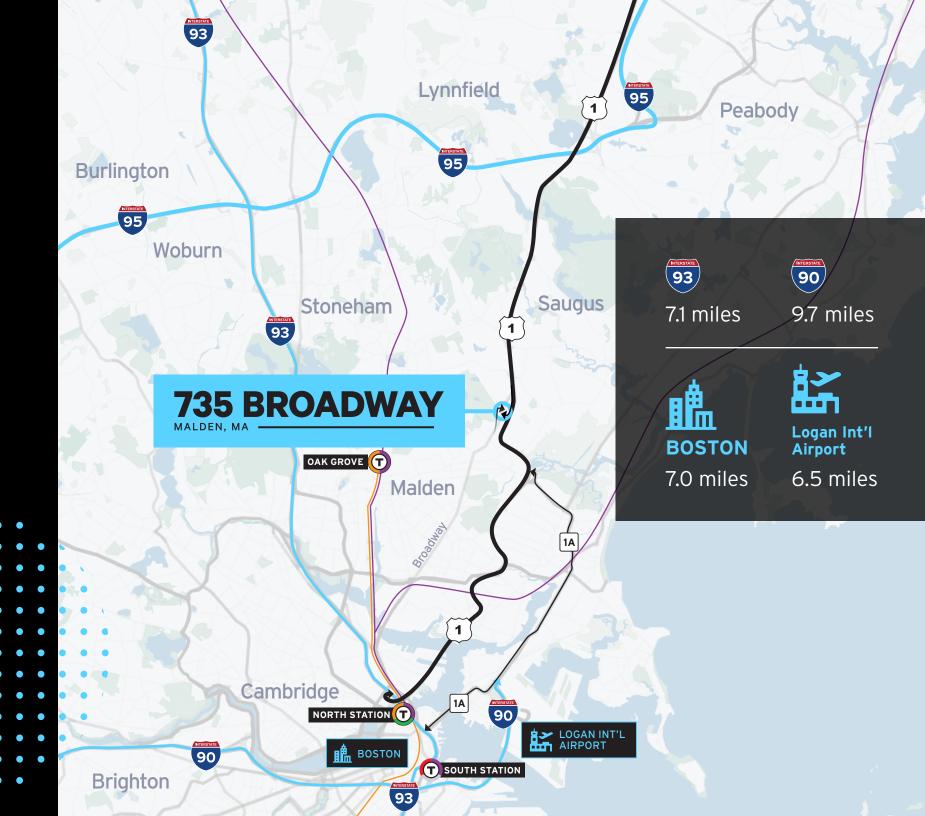
Route 99 Access Leads Directly to Route 1 North & South EXIT Z35 BROADWAY TER


99

99

Direct Access to & from Route 1 South Dé/

ACCESS REGIONAI





1

BOSTON

Overlook Ridge

T NORTH STATION



1A

Encore BOSTON HARBOR



93

возтон 11 minutes via Route 1 Logan International 12 minutes Airport

2024 Population Demographics

3-MILE RADIUS 224k population 84k households \$100k median

508k population 194k households \$90k median

- **10-MILE RADIUS**
- \$105k median household income

URBAN ACCESS household income

5-MILE RADIUS household income

1.65M population 669k households

735 BROADWAY MALDEN. MA

735 BROADWAY

495

CONTACTS

ROB BYRNE

Executive Vice President +1 617 827 7486 robert.byrne@cbre.com

STEVE CLANCY Executive Vice President +1 617 633 8083

+1 617 633 8083 +1 steve.clancy@cbre.com ke

KENDALL LYNCH Vice President +1 781 812 6435 kendall.lynch@cbre.com

90

JULIANA FIORE Senior Associate +1 781 801 3423 juliana.fiore@cbre.com

95

95

CAROLINE MUNN

93

IL

BOSTON 7 Miles

93

90

Associate +1 516 851 6261 caroline.munn@cbre.com

D-PH PM Pugh Management

h



© 2024 CBRE, Inc. All rights reserved. This information has been obtained from sources believed reliable but has not been verified for accuracy or completeness. CBRE, Inc. makes no guarantee, representation or warranty and accepts no responsibility or liability as to the accuracy, completeness, or reliability of the information contained herein. You should conduct a careful, independent investigation of the property and verify all information. Any reliance on this information is solely at your own risk. CBRE and the CBRE logo are service marks of CBRE, Inc. All other marks displayed on this document are the property of their respective owners, and the use of such marks does not imply any affiliation with or endorsement of CBRE. Photos herein are the property of their respective owners. Use of these images without the express written consent of the owner is prohibit.