#### **OFFERING SUMMARY**



#### PROPERTY DESCRIPTION

NNN Leased Dental Condo for Sale in Plainfield! This space is currently occupied by Smile Partners USA, a strong DSO with 100+ locations across Alabama, Colorado, Georgia, Illinois, and Michigan. The Smile Partners USA ("SPUSA") is an affiliated community of like minded practices that, while independently different, share common visions and values built on unrivaled quality, reputation, longevity, and care. SPUSA, otherwise known as the "Smile Alliance Network," or "SAN" to its networked partner practices, allows each supported practice to "plug into" a set of shared services and "pull" from a set of ideas and practices used by other standard bearers within the field of dentistry, all within a collegial environment.

This opportunity boasts 20+ years of remaining INITIAL LEASE TERM with 13% base rent increases every 5 years, along with a 10-Year renewal option with the same base rent increase structure.

#### **PROPERTY HIGHLIGHTS**

- NNN Investment
- Strong National DSO with 100+ Locations
- · 20 Years of initial lease term
- 13% Base Rent Increases every 5 years
- 10 Year renewal option
- Low Taxes & CAM

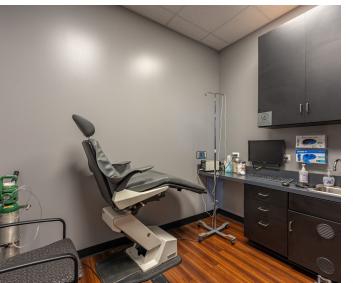
| OFFERING SUMMARY |              |
|------------------|--------------|
| Sale Price:      | \$1,717,000  |
| NOI:             | \$119,400.00 |
| Cap Rate:        | 6.95%        |



## **ADDITIONAL PHOTOS**











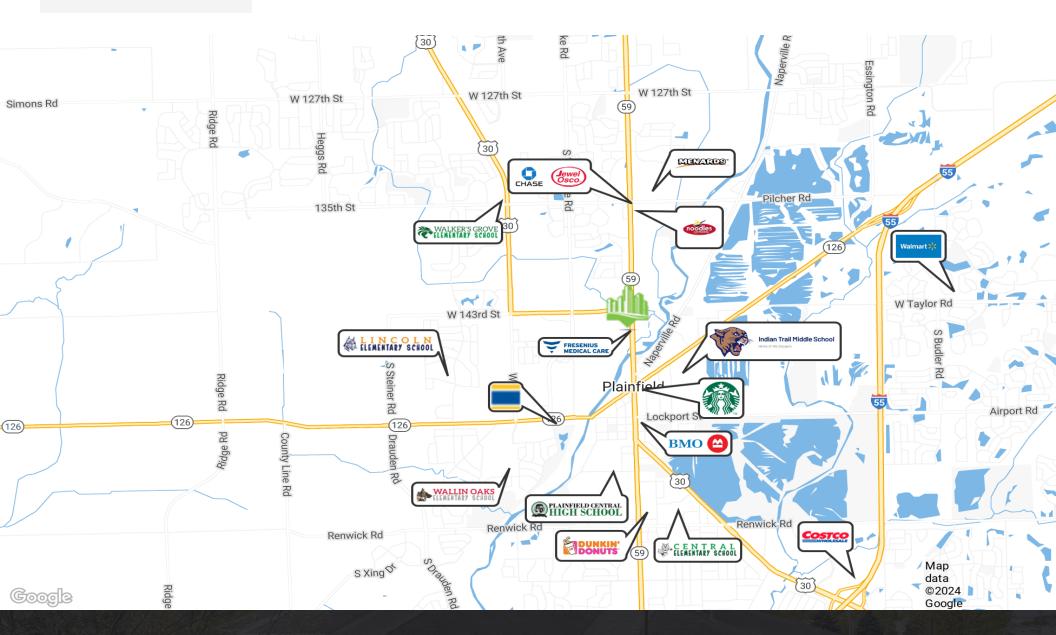
## RENT ROLL

| SUITE           | TENANT NAME        | SIZE SF  | % OF BUILDING | ESCALATION DATES   | PRICE / SF / YEAR  | ANNUAL RENT | LEASE START | LEASE END |
|-----------------|--------------------|----------|---------------|--|--|-------------|-------------|-----------|
| 101             | Smile Partners USA | 1,950 SF | 100%          | 4/1/2025<br>4/1/2030<br>4/1/2035<br>4/1/2040<br>4/1/2045<br>4/1/2050 | \$61.23<br>\$70.46<br>\$80.92<br>\$93.23<br>\$107.07<br>\$123.07<br>\$141.54 | \$119,399   | 4/1/2018    | 3/31/2045 |
| TOTALS          |                    | 1,950 SF | 100%          |  | \$61.23  | \$119,399   |             |           |
| <b>AVERAGES</b> |                    | 1,950 SF | 100%          |  | \$61.23  | \$119,399   |             |           |

## **INCOME & EXPENSES**

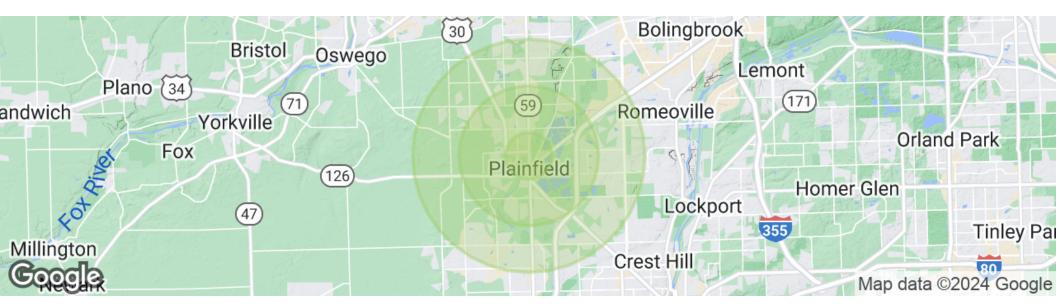
| INCOME SUMMARY             | DENTAL NNN INVESTMENT |
|----------------------------|-----------------------|
| Smile Partners             | \$128,678             |
| GROSS INCOME               | \$128,678             |
|                            |                       |
| EXPENSES SUMMARY           | DENTAL NNN INVESTMENT |
| Taxes                      | \$4,526               |
| CAM/Condo Association Dues | \$4,752               |
| OPERATING EXPENSES         | \$9,278               |
|                            |                       |
| NET OPERATING INCOME       | \$119,400             |

### PLAINFIELD RETAILER MAP





#### **DEMOGRAPHICS MAP & REPORT**



| POPULATION                            | 1 MILE              | 3 MILES               | 5 MILES               |
|---------------------------------------|---------------------|-----------------------|-----------------------|
| Total Population                      | 4,359               | 50,426                | 148,648               |
| Average Age                           | 41                  | 37                    | 39                    |
| Average Age (Male)                    | 39                  | 37                    | 38                    |
| Average Age (Female)                  | 42                  | 38                    | 39                    |
|                                       |                     |                       |                       |
|                                       |                     |                       |                       |
| HOUSEHOLDS & INCOME                   | 1 MILE              | 3 MILES               | 5 MILES               |
| HOUSEHOLDS & INCOME  Total Households | <b>1 MILE</b> 1,494 | <b>3 MILES</b> 15,838 | <b>5 MILES</b> 48,510 |
|                                       |                     |                       |                       |
| Total Households                      | 1,494               | 15,838                | 48,510                |
| Total Households # of Persons per HH  | 1,494<br>2.9        | 15,838<br>3.2         | 48,510<br>3.1         |

