

Jones Lang LaSalle Brokerage, Inc., a licensed real estate broker

Although information has been obtained from sources deemed reliable, JLL does not make any guarantees, warranties or representations, express or implied, as to the completeness or accuracy as to the information contained herein. Any projections, opinions, assumptions or estimates used are for example only. There may be differences between projected and actual results, and those differences may be material. JLL does not accept any liability for any loss or damage suffered by any party resulting from reliance on this information. If the recipient of this information has signed a confidentiality agreement with JLL regarding this matter, this information is subject to the terms of that agreement. Images courtesy of CoStar. ©2023. Jones Lang LaSalle Brokerage, Inc. All rights reserved.



# Presenting the opportunity to pre-lease Class A medical office space in Wesley Chapel

### **Availability details**

- 3,000 to 12,500 SF available for lease
- Located on second floor
- Space offered in shell condition with ample tenant improvement allowance, providing flexible improvement options for medicalrelated users
- Asking rate: \$32.00/SF NNN \$11.29/SF CAM

#### Lucia Hedke

+1 202 294 5359 Lucia.Hedke@jll.com **Bryan Rodriguez** +1 813 387 1307

Bryan.Rodriguez@jll.com

### **Building details**

- 60,000 SF, two-story Class A medical office building
- 5.00/1,000 SF parking ratio
- Currently under construction, ground breaking occured Q1 2023
- Anticipated delivery by Q2 2024
- Anchored by Florida Cancer Specialists
  & Research Institute, the largest independent medical oncology/hematology practice in the US
- Less than one mile from Orlando Health's new Wiregrass Ranch facility

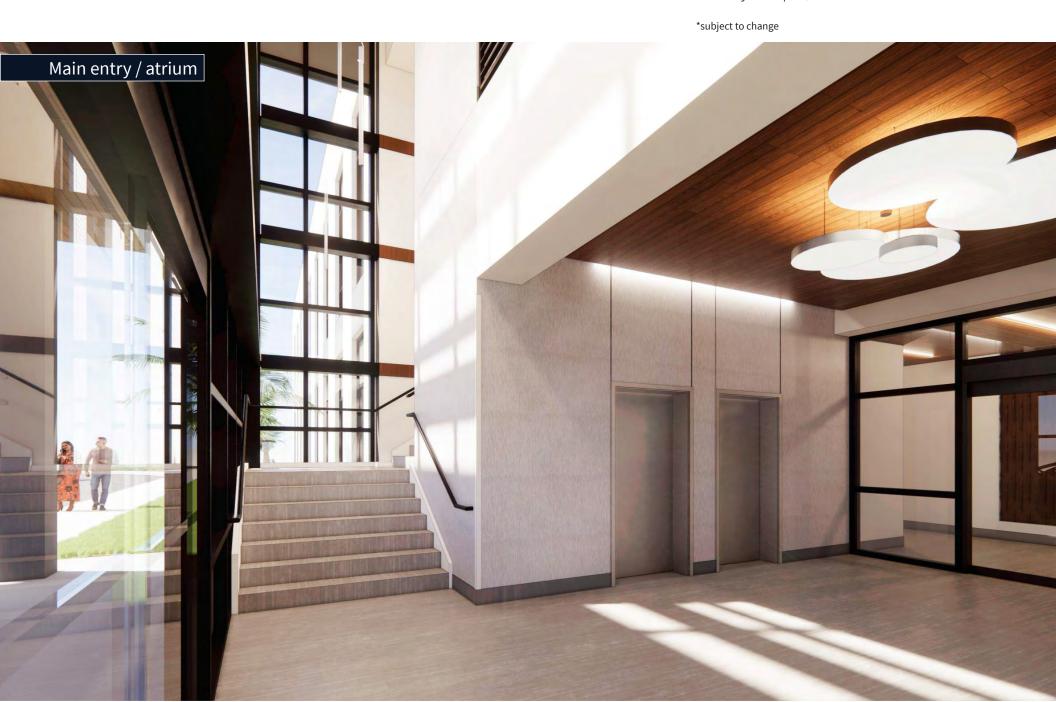


Developed by Onicx Group, a full-service real estate owner and developer of commerical real estate in Florida.



# Interior renderings\*

2894 Hueland Pond Blvd. Wesley Chapel, FL 33543







# Interior renderings\*

2894 Hueland Pond Blvd. Wesley Chapel, FL 33543

\*subject to change











# Level 2 floorplan\*

2894 Hueland Pond Blvd. Wesley Chapel, FL 33543

\*subject to change

#### Space 1:

- 12,500 SF
- Shell space
- Double doors for main entrance
- Includes two terraces on the Northwest and Southwest corners



#### Space 2:

- 3,000 SF
- Shell space
- Entry directly across from elevator lobby

**Lucia Hedke** +1 202 294 5359

Lucia.Hedke@jll.com

**Bryan Rodriguez** 

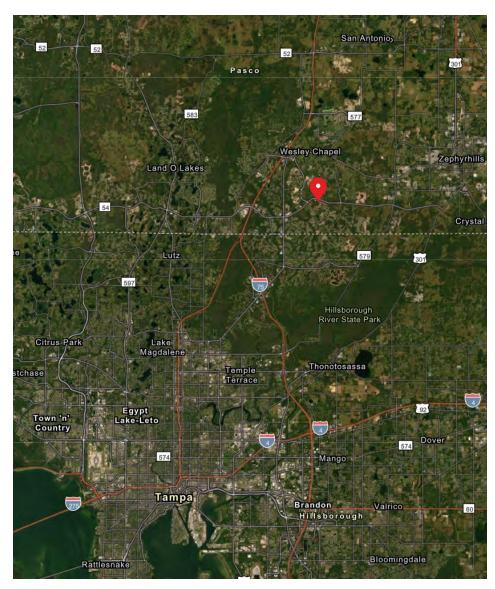
+1 813 387 1307

Bryan.Rodriguez@jll.com



## Location and site plan

2894 Hueland Pond Blvd. Wesley Chapel, FL 33543





### **Lucia Hedke** +1 202 294 5359 Lucia.Hedke@jll.com

Bryan Rodriguez +1 813 387 1307 Bryan.Rodriguez@jll.com

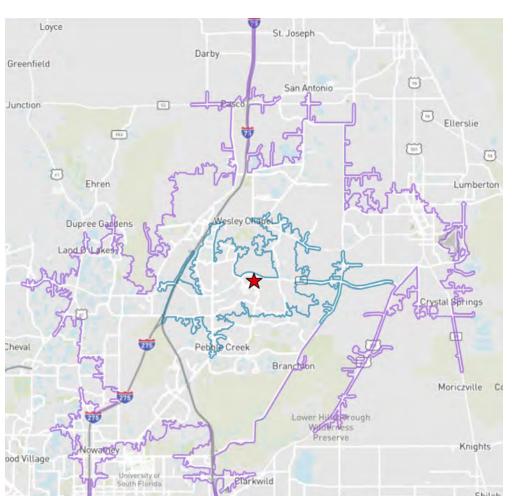


# Medical and demographic analysis

2894 Hueland Pond Blvd. Wesley Chapel, FL 33543



Demographic and Medical data by 10-minute and 20-minute drive times



Demographics	10 minute drive time	20 minute drive time
Total population	48,328	303,841
Total households	17,130	116,384
2022-2027 population annual growth ra	1.41%	1.00%
Average household Income	\$122,203	\$103,296
Median age	38.8	38.5
Ages 65+ (%)	15.06%	17.46%
Bachelor's Degree	9,595	52,200
Health care consumer spending		
Health care	\$141,948,387	\$819,511,607
Health insurance	\$92,784,966	\$538,299,036
Medicare payments	\$16,484,230	\$106,030,939
Medicaid premiums	\$164,450	\$1,106,281
Blue Cross/Blue Shield	\$24,962,329	\$139,310,025
Blue Cross/Blue Shield (avg)	1,457	1,197
Health care (avg)	8,287	7,041
Physician services	\$6,074,557	\$33,855,390
Dental services	\$9,687,781	\$54,876,316
Eyecare services	\$1,602,658	\$9,189,502
Lab tests/x-rays	\$1,662,958	\$9,188,359
Hospital room & service	\$5,402,424	\$28,352,508
Convalescent/nursing home care	\$648,469	\$4,584,328

Lucia Hedke +1 202 294 5359 Lucia.Hedke@jll.com Bryan Rodriguez +1 813 387 1307 Bryan.Rodriguez@jll.com



## Medical and demographic analysis

2894 Hueland Pond Blvd. Wesley Chapel, FL 33543



Hospitals within a 3, 5 and 10-mile radius

Orlando Health Wiregrass Ranch (announced) NEC SR 56 & Wiregrass Ranch Blvd.

Hospital, 300 beds Less than one mile

N. Tampa Behavioral Health 29910 State Road 56 Wesley Chapel, FL 33543 Psychiatric, 126 beds

1.8 miles

AdventHealth Wesley Chapel 2600 Bruce B. Downs Blvd. Wesley Chapel, FL 33544 STAC, 169 beds 3.0 miles

BayCare Wesley Chapel (opens 03/2023) 4501 Bruce B. Downs Blvd. Wesley Chapel, FL 33544 STAC. 86 beds 4.8 miles

AdventHealth Zephyrhills 7050 Gall Blvd. Zephyrhills, FL 33541 STAC, 149 beds 13.2 miles

### A little beyond 10 miles

AdventHealth Tampa **Moffitt Cancer Center** 3100 E. Fletcher Ave. 12902 Magnolia Drive Tampa, FL 33613 Tampa, FL 33612 Hospital, 626 beds STAC, 218 beds 12.7 miles south 13.7 miles south

AdventHealth Dade City 13100 Fort King Road Dade City, FL 33525 STAC, 120 beds 17.5 miles north

James A. Haley VA Hospital 13000 Bruce B. Downs Blvd. Tampa, FL 33612 STAC, 499 beds

Lutz, FL 33548 Rehabilitation, 50 beds 13.5 miles south

15.3 miles west

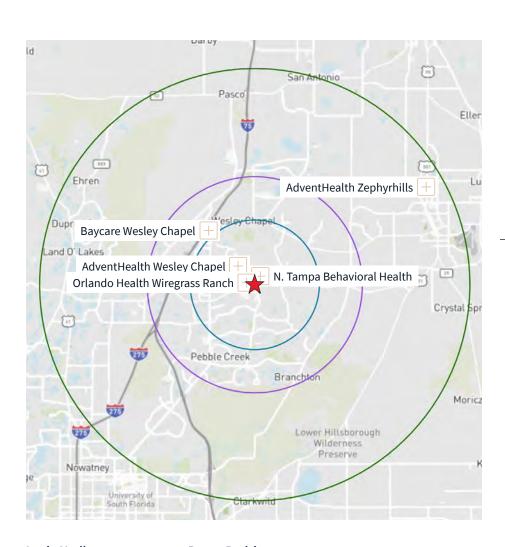
Northside Behavioral Health 12512 Bruce B. Downs Blvd. Tampa, FL 33612 Psychiatric, 15 beds 13.5 miles south

St. Joseph's Hospital - North 4211 Van Dyke Road Lutz, FL 33558

3840 Atmore Grove Drive

Encompass Health of North Tampa

STAC, 216 beds 16.0 miles west



Lucia Hedke +1 202 294 5359 Lucia.Hedke@jll.com **Bryan Rodriguez** +1 813 387 1307 Bryan.Rodriguez@jll.com