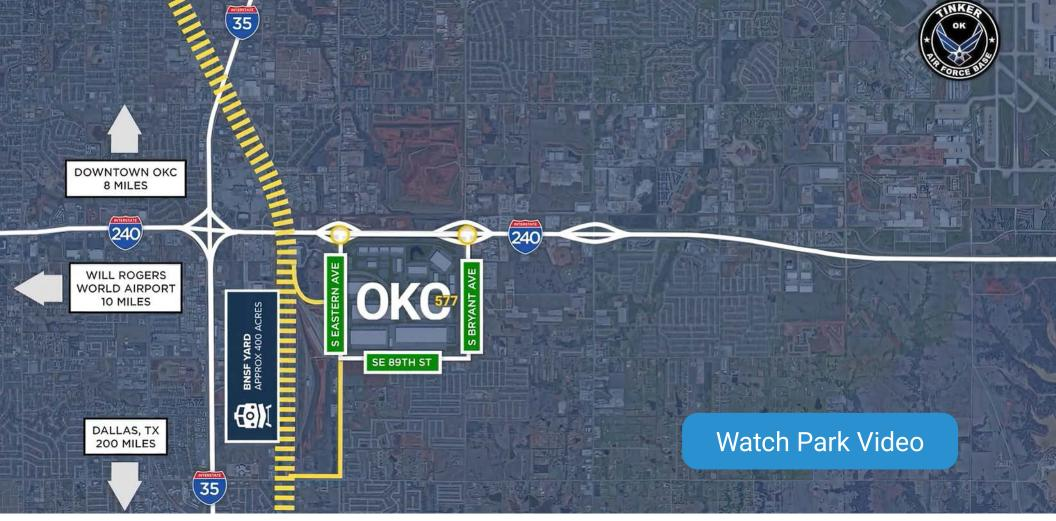


577± ACRE MASTER PLANNED PARK

BRETT PRICE, CCIM, SIOR bprice@newmarkrp.com C: 405.613.8380



## **KEY PARK FEATURES**

- 577± acre Master Planned park in the heart of Oklahoma City
- · Contiguous sites up to 235 acres
- Building sizes range from 20,000 SF 2M SF
- Located 1 mile east of the I-35 and I-240 interchange. Interstate 35 connects Mexico to Canada.
- Two-way I-240 frontage road and 4-way interchanges on S Eastern Ave. & S Bryant
- Located 3 miles west of Tinker Air Force Base, the largest maintenance, repair and overhaul depot in the US.
- · BNSF rail adjacent to site
  - BNSF Logistics Centers (link) located on the west side of the park
  - Flynn yard located on the west side of the park

## **PARK HIGHLIGHTS**

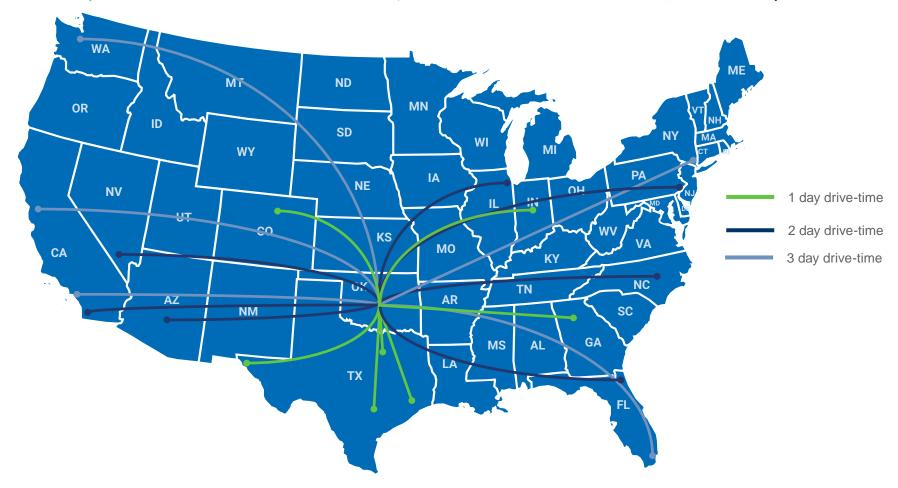
- Central Spine Maximizing site access
- · Site Flexibility Parcels & building sizes can change to meet & react to market demand
- · Multiple Access Points Providing efficient traffic flow
- Natural Park Features Enhancing the parks setting
- · Gathering Spaces To improve quality of work life
- Pedestrian Friendly Allowing all forms of movement through the park
- Environmental Responsibility and sustainability are key components in the park
- Activity Spaces To promote health and wellness

## **MULTIPLE INCENTIVE ZONES (link)**

- Priority Enterprise Zone (State)
- Quality Jobs Program (State)
- Federal Opportunity Zone (Federal)
- Foreign Trade Zone (Federal)
- New Market Tax Credits (Federal)
- Hub Zone/Qualified Census Tract (Federal)
- Disadvantaged Zone (Federal)

## **DRIVE-TIME MAP | 30 LARGEST US CITIES**

CITY, STATE	DISTANCE	CITY, STATE	DISTANCE	CITY, STATE	DISTANCE
1. New York, NY	3 days	11. Jacksonville, FL	2 days	21. Nashville, TN	2 days
2. Los Angeles, CA	2 days	12. San Jose, CA	3 days	22. El Paso, TX	1 day
3. Chicago, IL	2 days	13. Fort Worth, TX	1 day	23. Washington, DC	2 days
4. Houston, TX	1 day	14. Columbus, OH	2 days	24. Las Vegas, NV	2 days
5. Phoenix, AZ	2 days	15. Charlotte, NC	2 days	25. Boston, MA	3 days
6. Philadelphia, PA	2 days	16. Indianapolis, IN	1 day	26. Portland, OR	3 days
7. San Antonio, TX	1 day	17. San Francisco, CA	3 days	27. Louisville, KY	2 days
8. San Diego, CA	2 days	18. Seattle, WA	3 days	28. Memphis, TN	2 days
9. Dallas, TX	1 day	19. Denver, CO	1 day	29. Detroit, MI	2 days
10. Austin, TX	1 day	20. OKLAHOMA CITY	r, ok	30. Baltimore, MD	2 days





## SITE I BUILDING OVERVIEWS & PARK UTILITIES

2200 E I-240 Serv. Rd.	2300 E I-240 Serv. Rd.	2400 E I-240 Serv. Rd.	2500 E I-240 Serv. Rd.
80,000 SF Available	80,000 SF Available	60,000 SF Available	120,000 SF
\$8.00/SF/YR (NNN)	\$8.00/SF/YR (NNN)	\$8.00/SF/YR (NNN)	100% leased
TIA - \$8.00/SF	TIA - \$8.00/SF	TIA - \$8.00/SF	
22 dock high doors	22 dock high doors	22 dock high doors	
22 dock pits	22 dock pits	22 dock pits	
4 grade level	4 grade level	4 grade level	
32' clear height	32' clear height	32' clear height	
50' x 50' column spacing	50' x 50' column spacing	50' x 50' column spacing	
200' truck court	200' truck court	150' truck court	
36 trailer parks	38 trailer parks	No trailer parks	
86 car parks	79 car parks	82 car parks	
LED lighting	LED lighting	LED lighting	
Divisible to 30,000 SF	Divisible to 30,000 SF	Divisible to 15,000 SF	
Available Q4 2024	Available Q4 2024	Available Q4 2025	

## PARK UTILITIES

#### • ELECTRIC

- Substation on-site, main substation 1 mile± east
- Total capacity 60 MW
- Available 25 MW
- Distribution voltage 12.47 kV
- Transmission line servicing substation 138 kV

## • NATURAL GAS

- 12", 6" & 2" lines serving the site
- 190 250 PSIG pressure
- Total capacity 300 MCFH
- Available 20 MCFH

## • WATER

- 48", 16" & 12" lines serving the site
- Water treatment plant total capacity 225M GPD
- Available 100M GPD

## • WASTE WATER

- 12" & 8" lines serving the site
- Wastewater treatment plant total capacity 80M GPD
- Available 20M GPD



## GARDNER TANENBAUM

## **GARDNER TANENBAUM**

We're a privately held commercial development firm based in Oklahoma City. With more than 60 years of development and ownership experience, we've mastered the art of collaborative execution.



**UNDER CONSTRUCTION** 



**CURRENT PORTFOLIO** 

## **FEATURED CLIENTS**

































# OKC MARKET REPORT

## COST OF LIVING INDEX COMPARABLES





STATE CAPITAL OF OKLAHOMA



624 SQ MI

# OKC METRO CITY OF OKC POPULATION AREA SIZE



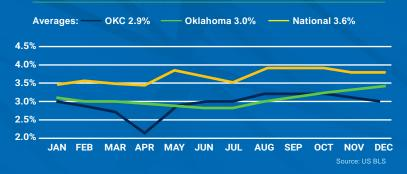
OKC METRO
UNEMPLOYMENT
Jan 2024



OKC 2023
Moody's and S&P



## **UNEMPLOYMENT RATES 2023**



## **MAJOR EMPLOYERS**

HQ Employer	Empl.	Sector	Market Cap
Amazon	8,000	Retail	\$1.82T
Hobby Lobby Stores Inc.	6,500	Retail	Private
• Paycom	4,200	Technology	\$10.63B
The Boeing Co.	3,740	Aerospace	\$122.53B
MidFirst Bank	3,100	Finance	Private
AT&T	2,700	Business Svcs.	\$120.12B
Love's Travel Stops & Country Stores	2,500	Retail	Private
Dell	2,100	Business Svcs.	\$63.82B
American Fidelity	1,950	Finance	Private
Devon Energy	1,800	Energy	\$28.11B
Continental Resources*	1,400	Energy	Private

\*Continental went from a public to a private company in 2022

## **2023 OVERVIEW**

Situated in the middle of the country at the crossroads of two major interstates, Oklahoma City is the regional leader in oil and gas, aviation and aerospace, biotechnology, transportation and

logistics, and business services.

Tinker Air Force Base in SE OKC is the largest single-site employer in the state. Significant private employers include homegrown companies Paycom, Hobby Lobby, Love's Travel Stops & Country

Stores, Devon Energy, Chesapeake Energy, Continental Resources, and American Fidelity.

Population growth and job growth remain strong as OKC is a desirable location for those starting their career or looking to advance in industries from oil and gas to biosciences.

The taxpayer-funded MAPS projects entered their fourth decade with the latest iteration, MAPS 4, which will bring capital improvements and the first MAPS projects to address issues including homelessness and those who have suffered abuse.

In December 2023, OKC voters overwhelmingly approved an extension of the penny MAPS tax to fund a new downtown arena to house the NBA's OKC Thunder and concerts and events in the coming decades.

OKC is on an upward trajectory based on industry diversity, publicprivate partnerships, low unemployment, a low cost of living, and a quality of life that is hard to find in many cities due to soaring costs.

## **NEWMARK ROBINSON PARK IN REVIEW**



6.6M SF

SOLD AND LEASED
Previous 3-year average



\$1.3B

TOTAL TRANSACTIONS

Previous 3-year average

**CITY FINANCES** | The City of Oklahoma City pays for day-to-day operations from the General Fund. General Fund sales tax collections for Feb. 2023 were \$27.7M. That's around \$1.4M or 4.7% below projections and \$628,000 or 2.3% above the same month in 2022.



4.125%
City Tax Rate
by the Cent Per
Dollar Spent

21/4¢ GENERAL FUND

%¢ PUBLIC SAFETY

1¢ TEMPORARY

1/8¢ ZOO



OKLAHOMA CITY'S PREMIER COMMERCE PARK

BRETT PRICE, CCIM, SIOR bprice@newmarkrp.com

C: 405.613.8380

TIT NEWMARK

GARDNER
TANENBAUM
ROBINSON PARK

204 N. Robinson, Ste 700 OKC, OK, 73102 for more information, visit us at 110 W. 7th, Ste 2600 Tulsa, OK, 74119 NEWMARKP.COM

The information contained herein was obtained from sources believed reliable; however, Newmark Robinson Park makes no guarantees, warranties or representations as to the completeness or accuracy thereof. The presentation of this property is submitted subject to errors, omissions, change of price or conditions prior to sale or lease, or withdrawal without notice. Independently Owned and Operated.