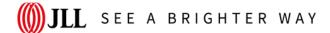


# For Sublease

1701 Bridgeport Way Suffolk, VA 23455







### 1701 Bridgeport Way Suffolk, VA 23455

• Size: 2,211 sf

• Ac: 0.52

• Current status: Warm dark shell

• Drive-thru

• Located at the heart of Bridgeport development

• Mixed -use 730 luxury apartments and thriving first floor retail

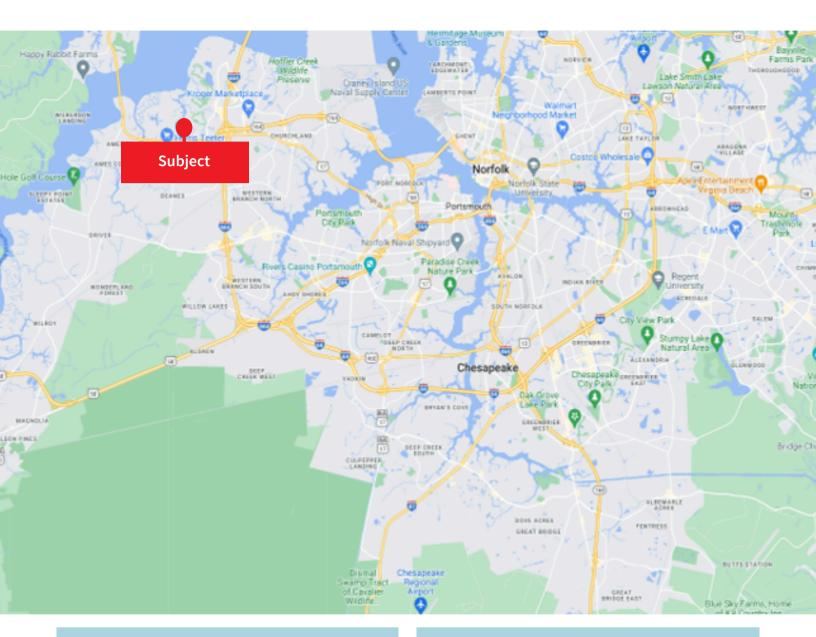
• Class A office and medical suites, boutique retail, dining options and outdoor entertainment venue











#### **Number of households**

1-miles 3-miles 5-miles

2,289 16,688 35,235

#### Average household income

1-miles 3-miles 5-miles

\$116,061 \$111,824 \$114,532

#### **Estimated population**

1-miles 3-miles 5-miles

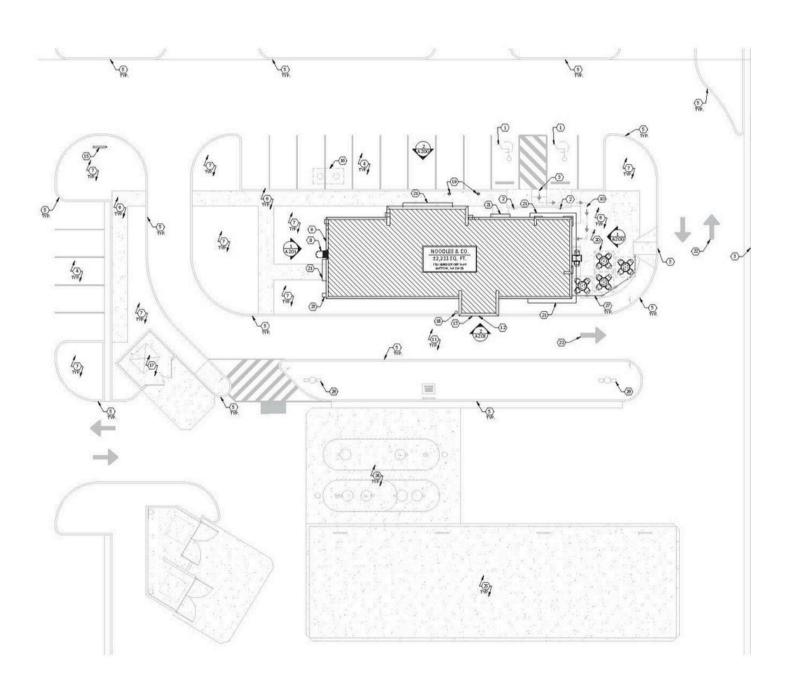
5,586 43,620 92,552

#### Housing

1-miles 3-miles 5-miles

\$381,013 \$310,356 \$297,683

## Site Plan





#### **Chanda Chann**

Senior Vice President chanda.chann@jll.co m +1 757 202 9548