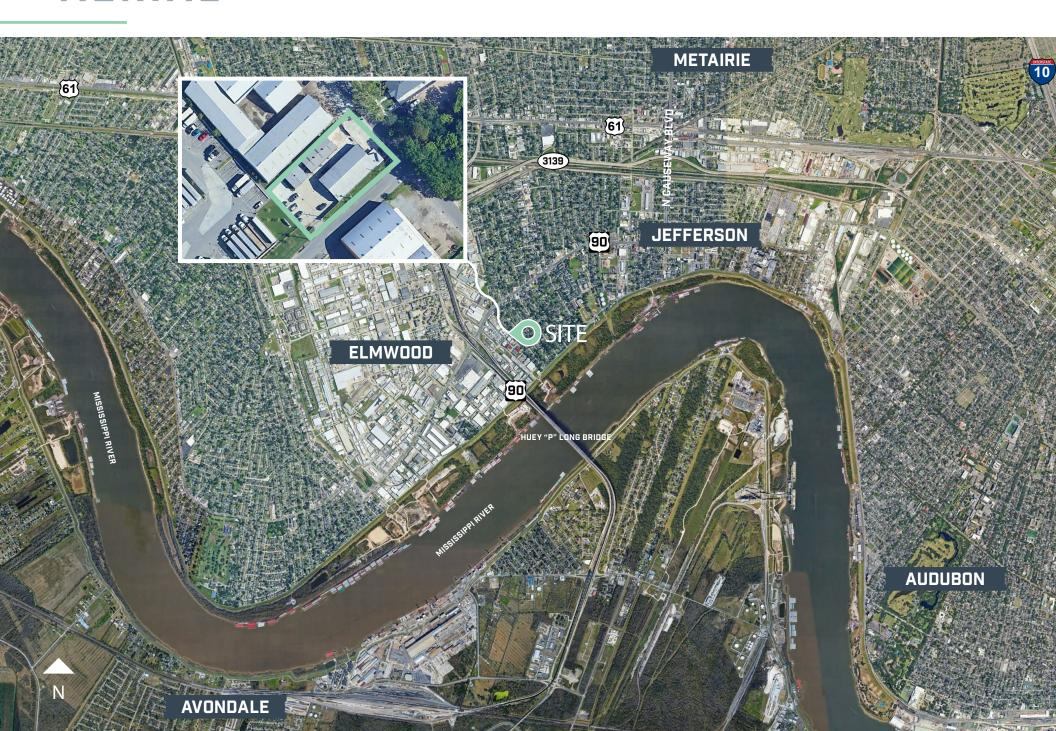


AERIAL



SITE SPECIFICATIONS

Key Features

- ±.46 acres of land
- Two buildings totaling ±7,223 SF

Building 1

- ±4,405 SF ±2466 SF fully enclosed with ±580 Office ±1,939 SF partially enclosed
- 14' eaves / 16' peak
- 4-ton overhead crane


Building 2

- · ±2,818 SF
- 12' eaves / 16' peak
- 4 grade level/roll up doors
- Private fenced and gated
- All space outside of building footprint is stabilized and paved
- Property is situated in the Elmwood area with convenient access to Hwy 90 connecting to the entire New Orleans MSA north and south of the Mississippi River

OFFERING

Sales Price

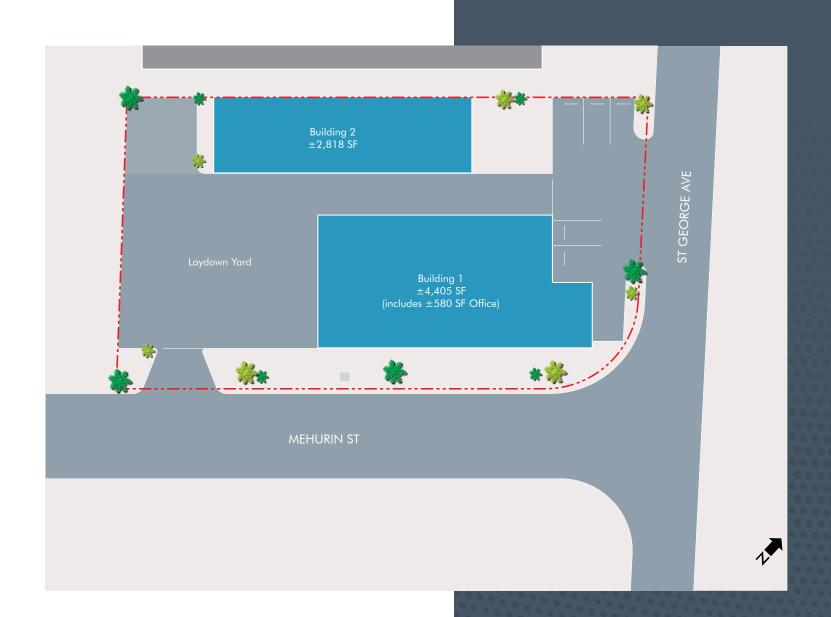
\$999,000







SITE PLAN



TOTAL SF $\pm 7,223$ S F

Building 1


±4,405 SF

Building 2

±2,818 SF











FOR SALE

308 st. george ave

±7,223 SF INDUSTRIAL WAREHOUSE/OFFICE

BRYCE FRENCH

Senior Vice President +1 504 427 2090 bryce.french@cbre.com

JACK SIKORA

Senior Associate +1 205 907 9658 jack.sikora@cbre.com

CBRE

© 2024 CBRE, Inc. All rights reserved. This information has been obtained from sources believed reliable but has not been verified for accuracy or completeness. CBRE, Inc. makes no guarantee, representation or warranty and accepts no responsibility or liability as to the accuracy, completeness, or reliability of the information contained herein. You should conduct a careful, independent investigation of the property and verify all information. Any reliance on this information is solely at your own risk. CBRE and the CBRE logo are service marks of CBRE, Inc. All other marks displayed on this document are the property of their respective owners, and the use of such marks does not imply any affiliation with or endorsement of CBRE. Photos herein are the property of their respective owners. Use of these images without the express written consent of the owner is prohibited.