WILMINGTON, NORTH CAROLINA

AIRGATER LOGISTICS CENTER

71,244 SF OF WAREHOUSE SPACE AVAILABLE
IDEALLY POSITIONED BETWEEN ILM AIRPORT & DOWNTOWN WILMINGTON WITH ON-SITE RAIL ACCESS



BUILDING SPECIFICATIONS

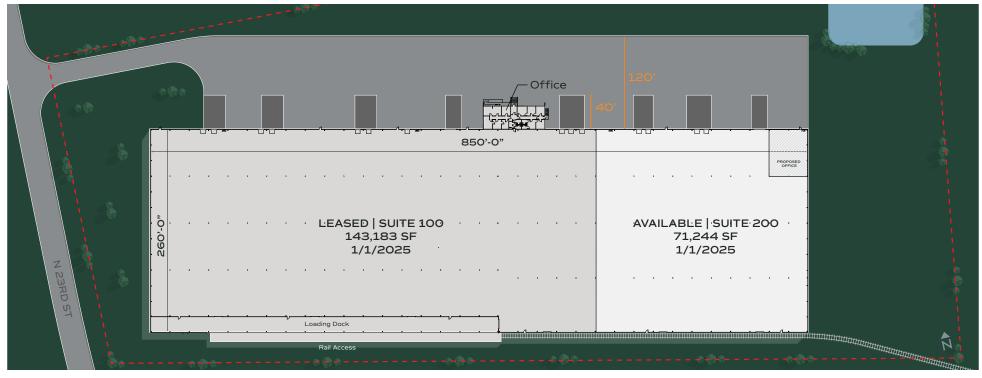
PROPERTY INFORMA	ATION
ADDRESS	802 N 23rd Street
CITY	Wilmington
STATE	North Carolina
COUNTY	New Hanover
DATE AVAILABLE	Q1 2025
LEASE RATE	Call for Details
TICAM	Estimated \$1.10 PSF
TAX PARCEL ID#	R04811-002-001-001
BUILDING TYPE	Warehouse / Distribution
YEAR BUILT	1981
NO. OF ACRES	13.02 AC
ZONING	Al - Airport Industrial

BUILDING DIMENSIONS	260' x 850'
TOTAL SF	214,427 SF
AVAILABLE SF	71,244 SF
OFFICE SF	Suite 100: 2,402 SF
	Suite 200: Spec office plans for 1,950 SF
EXTERIOR WALL MATERIAL	Reinforced Concrete
ROOF	Metal Panel
ROOF CEILING HEIGHT	Metal Panel 17'6" - 26'6"

LIGHTING	Fluorescent	
ELECTRICAL	208Y/120V, 3-phase, 4-wire	
TRUCK COURT	120' with 40' concrete apron	
LOADING DOCKS	Fourteen (14) 8' x 10' dock-high doors Two (2) 16' x 16' drive-in doors Six (6) 10' x 10' rail doors (rear) One (1) 12' x 14' rail door (rear)	
UTILITIES	NATURAL GAS	Piedmont Natural Gas
	WATER & SEWER	Cape Fear Public Utility Autority
	ELECTRIC	Duke Energy



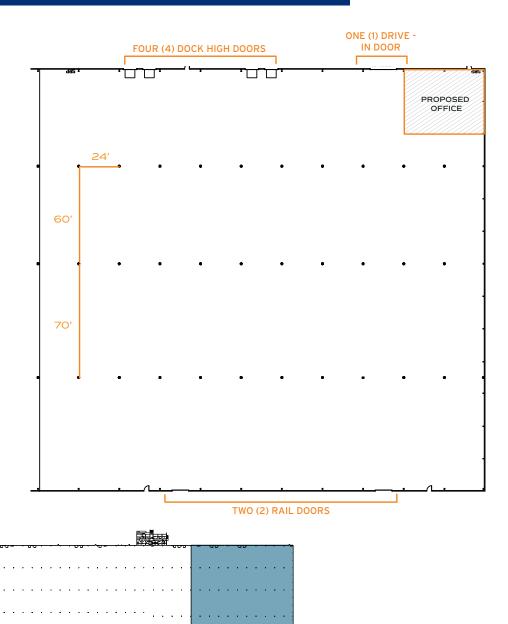
SITE FEATURES







FLOOR PLAN - SUITE 200 | 71,244 SF AVAILABLE



SUITE 200 INFORMATION

71,244 SF

1,950 SF of spec office planned **OFFICE**

71,244 SF

Four (4) dock-high doors
One (1) 16' x 16' drive in door
Two (2) 10' x 10' rail doors

LOADING



DRIVE TIMES

0.5 MILES



1 MILE WILMINGTON AIRPORT

3 MILES

DOWNTOWN WILMINGTON

5 MILES

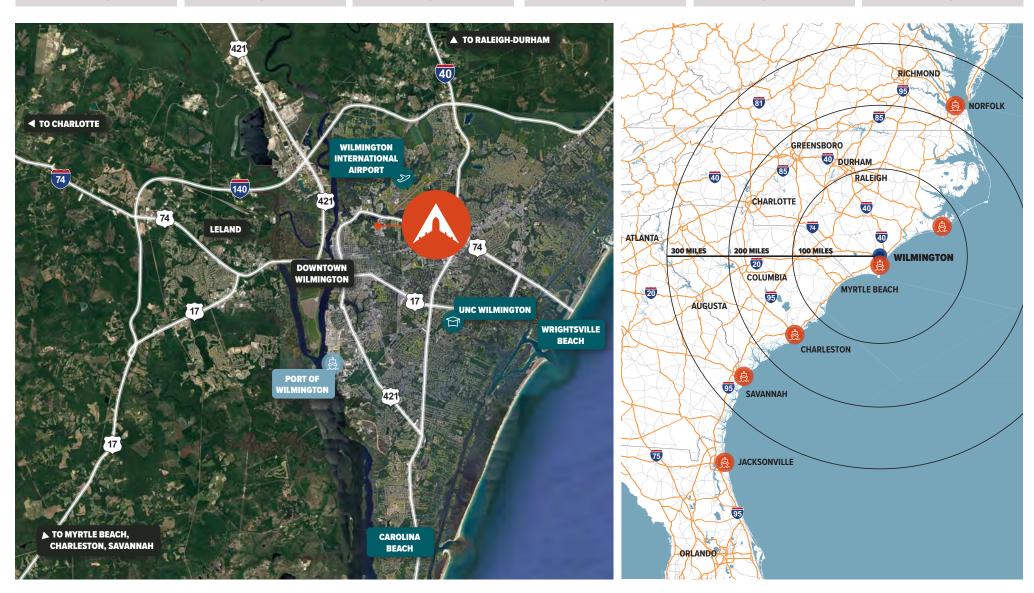
PORT OF WILMINGTON

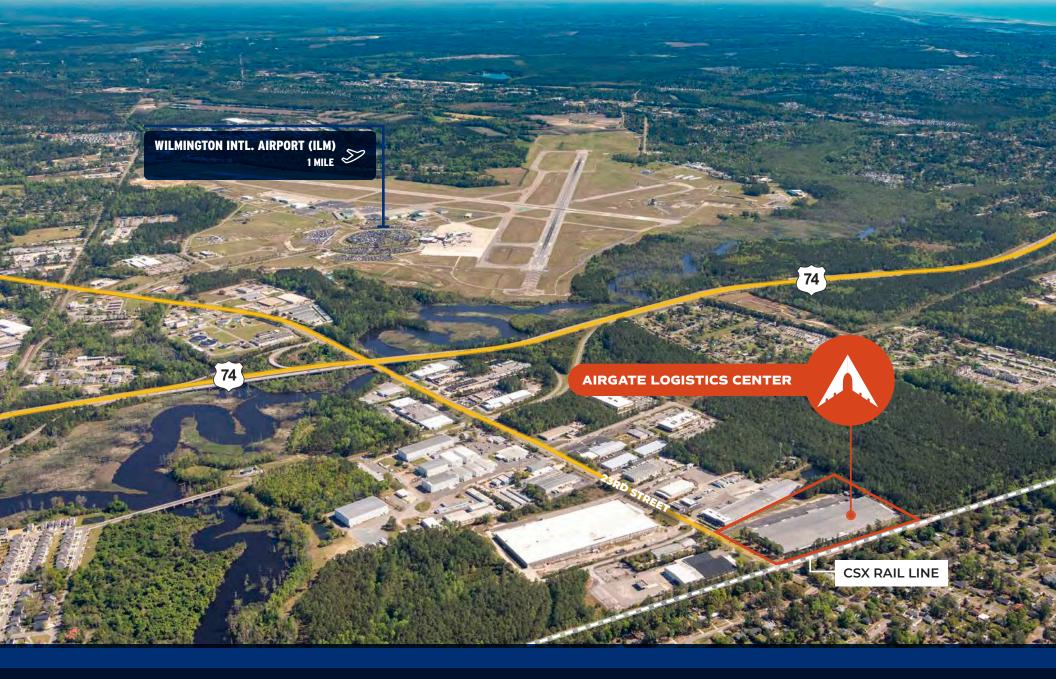
75 MILES

RALEIGH-DURHAM

192 MILES

CHARLOTTE





OWNED + OPERATED BY



LEASING BY



WILL LEONARD

Cape Fear Commercial wleonard@capefearcommercial.com M. 910.233.5351