
1636 WILSHIRE BLVD

LOS ANGELES, CA 90017



Property Information

Asking Price: Negotiable

16,866 SF building size

5142-012-027 (parcel)

5,846 SF land (.13 acre)

2 elevator shafts

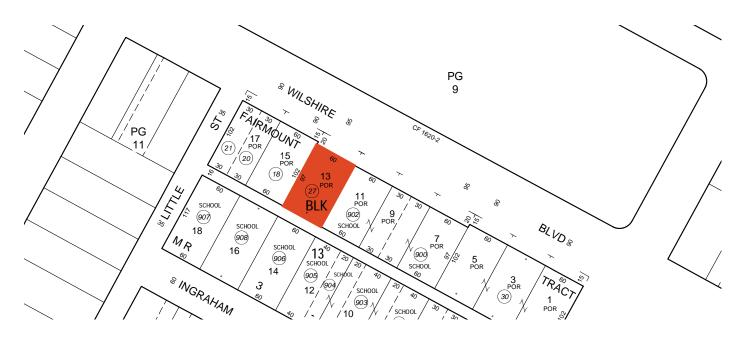
Built in 1982

C4-2 zoning

CHRISTOPHER STECK, CCIM 213.225.7231 christopher.steck@kidder.com LIC N° 01841338 JOHN ANTHONY, SIOR 213.225.7218 john.anthony@kidder.com LIC N° 01226464 CHRISTOPHER GIORDANO 213.225.7219 christopher.giordano@kidder.com



Parcel Map





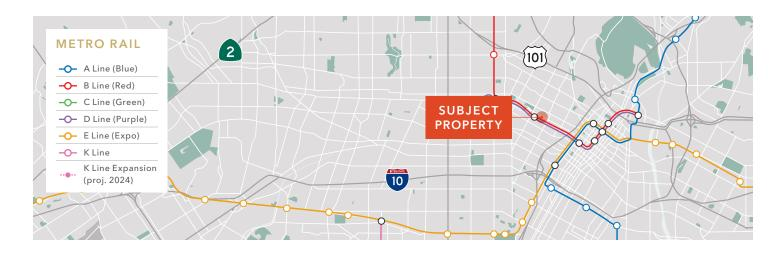
KIDDER.COM

This information supplied herein is from sources we deem reliable. It is provided without any representation, warranty, or guarantee, expressed or implied as to its accuracy. Prospective Buyer or Tenant should conduct an independent investigation and verification of all matters deemed to be material, including, but not limited to, statements of income and expenses. Consult your attorney, accountant, or other professional advisor.



Amenity Map





KIDDER.COM

This information supplied herein is from sources we deem reliable. It is provided without any representation, warranty, or guarantee, expressed or implied as to its accuracy. Prospective Buyer or Tenant should conduct an independent investigation and verification of all matters deemed to be material, including, but not limited to, statements of income and expenses. Consult your attorney, accountant, or other professional advisor.

