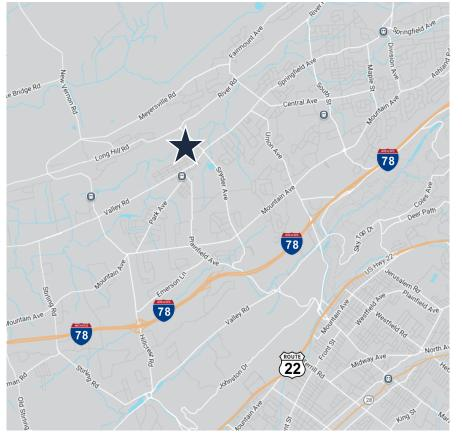


## 10 Summit Avenue, Berkeley Heights, NJ

±3,400 SF Office with Small Commercial Vehicle Parking for Lease





**UNIT A:** \$4,500 per month full gross ±1,950 SF (±1,050 SF office and ±900 SF shop), utilities included, 6' x 8' drive-in door, ±8' clear ceiling height, 480 amp service, common area bathroom

**UNIT B:** \$1,500 per month full gross ±550 SF office with common area bathroom, utilities included

**UNIT C:** \$1,500 per month full gross ±550 SF office with common area bathroom, utilities included

**UNIT D:** \$750 per month full gross ±350 SF office with common area bathroom, utilities included

LOT SIZE: ±1.75 AC

Specifications

PARKING: To Fit Tenant's Needs

LOCATION: Berkeley Heights Business Campus

For additional property information or to arrange an inspection, please contact the exclusive brokers:

Rick Vanderbeck *Executive Director* 973.379.6644 x 237 RVanderbeck@blauberg.com Nicholas Bio *Associate* 973.379.6644 x 233 NBio@blauberg.com Alex Dombrowski 973.379.6644 x 229 ADombrowski@blauberg.com






For additional property information or to arrange an inspection, please contact the exclusive brokers:

Rick Vanderbeck *Executive Director* 973.379.6644 x 237 RVanderbeck@blauberg.com Nicholas Bio *Associate* 973.379.6644 x 233 NBio@blauberg.com Alex Dombrowski 973.379.6644 x 229 ADombrowski@blauberg.com

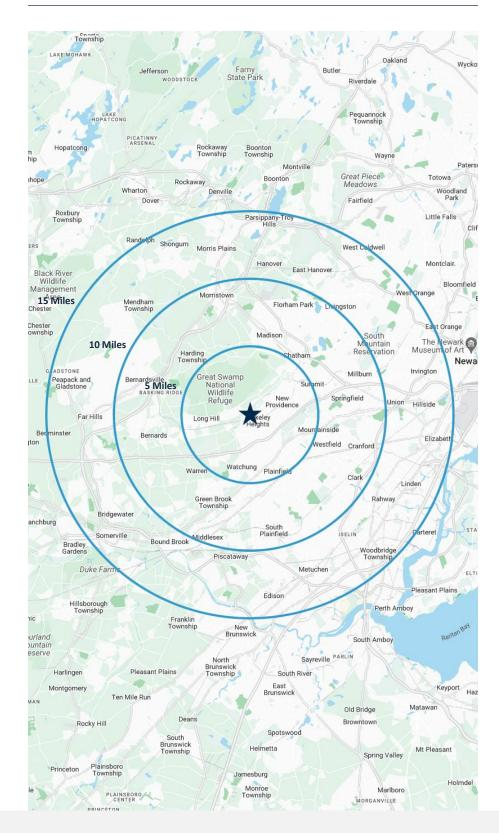




For additional property information or to arrange an inspection, please contact the exclusive brokers:

Rick Vanderbeck *Executive Director* 973.379.6644 x 237 RVanderbeck@blauberg.com Nicholas Bio *Associate* 973.379.6644 x 233 NBio@blauberg.com Alex Dombrowski 973.379.6644 x 229 ADombrowski@blauberg.com





## **5 MILES**

- Total Population: 159,697
- Households: 55,821
- Median Household Income: \$169,385
- Average Household Size: 2.8
- Transportation to Work: 80,922
- Labor Force: 126,566

## **10 MILES**

- Total Population: 773,257
- Households: 277,510
- Median Household Income: \$155,266
- Average Household Size: 2.8
- Transportation to Work: 404,259
- Labor Force: 621,988

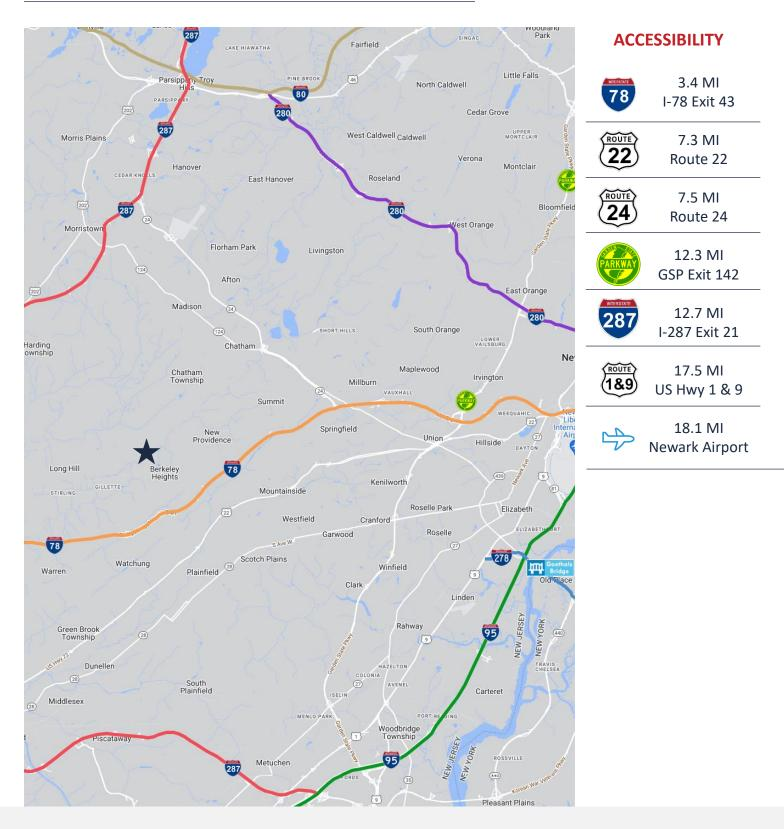
## **15 MILES**

- Total Population: 2.23M
- Households: 805,799
- Median Household Income: \$117,385
- Average Household Size: 2.7
- Transportation to Work: 1.13M
- Labor Force: 1.79M

For additional property information or to arrange an inspection, please contact the exclusive brokers:

Rick Vanderbeck *Executive Director* 973.379.6644 x 237 RVanderbeck@blauberg.com Nicholas Bio *Associate* 973.379.6644 x 233 NBio@blauberg.com Alex Dombrowski 973.379.6644 x 229 ADombrowski@blauberg.com





For additional property information or to arrange an inspection, please contact the exclusive brokers:

Rick Vanderbeck *Executive Director* 973.379.6644 x 237 RVanderbeck@blauberg.com Nicholas Bio *Associate* 973.379.6644 x 233 NBio@blauberg.com Alex Dombrowski 973.379.6644 x 229 ADombrowski@blauberg.com

