FOR LEASE | 2.02 AC SOUTHLAND MARKET | SFV





For More Information Please Contact: Mark Repstad | Principal M: 213.453.1155 mark@southlandcre.com License ID: 01492673

INDUSTRIAL LAND

Southland Commercial Real Estate 251 S Lake Ave, Ste. 800 | Pasadena, CA 91101 T: 213.338.8000 | License ID: 02154676 www.southlandcre.com

FOR LEASE | 2.02 AC SOUTHLAND MARKET | SFV





Exclusively Listed By:

FOR LEASE | 2.02 AC SOUTHLAND MARKET | SFV





Exclusively Listed By:


FOR LEASE | 2.02 AC SOUTHLAND MARKET | SFV





Exclusively Listed By:

FOR LEASE | 2.02 AC SOUTHLAND MARKET | SFV





Exclusively Listed By:

FOR LEASE | 2.02 AC SOUTHLAND MARKET | SFV

PROPERTY HIGHLIGHTS

- 2.02 ACRES WITH 23,819 SF BUILDING ON SITE
 - M2, CITY OF LOS ANGELES ZONE
 - 100% CONCRETE YARD, FENCED AND LIT
- RARE TRANSPORTATION FACILITY IN THE SAN FERNNADO VALLEY
 - ADJACENT TO VAN NUYS AIRPORT

PROPERTY DETAILS

Property Type: Industrial Land

Available SF: 87,820 SF

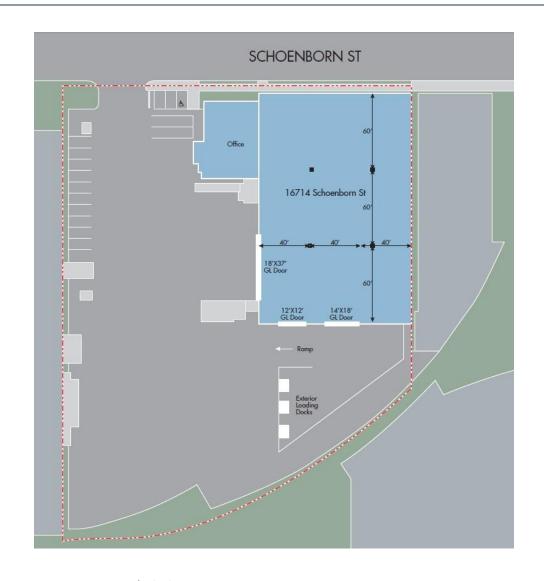
Available AC: 2.02 AC

Zone: M2, City of Los Angeles

Building: 23,819 SF

DH/GL: 3/3

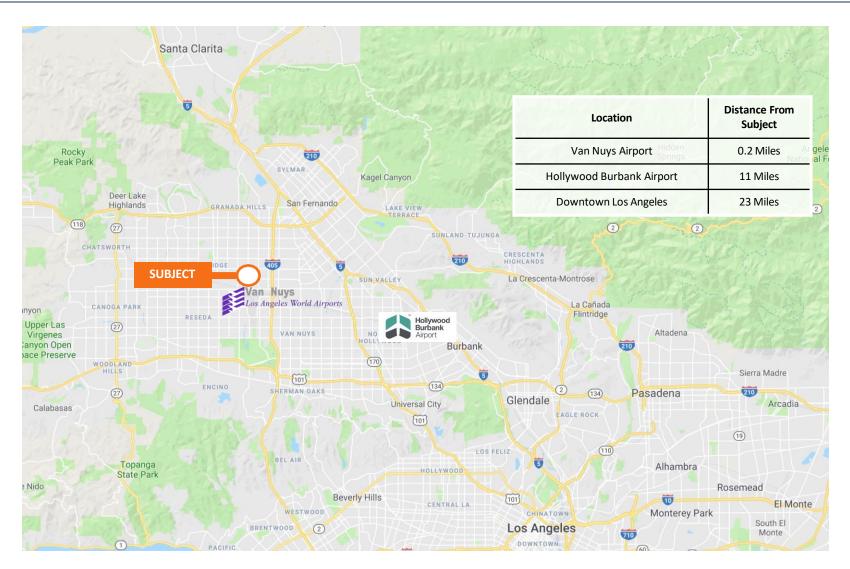
Clear Height: 21'





Exclusively
Listed By:

FOR LEASE | 2.02 AC SOUTHLAND MARKET | SFV





Exclusively Listed By:

Mark Repstad | Principal M: 213.453.1155 mark@southlandcre.com License ID: 01492673

INDUSTRIAL LAND

Corporate License II: U2154676

The information contained herein has been obtained from sources deemed reliable but has not been verified and no guarantee, warranty or representation, either express or implied, is made with respect to such information. Terms of sale or lease and availability are subject to change or withdrawal without notice.