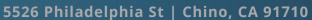
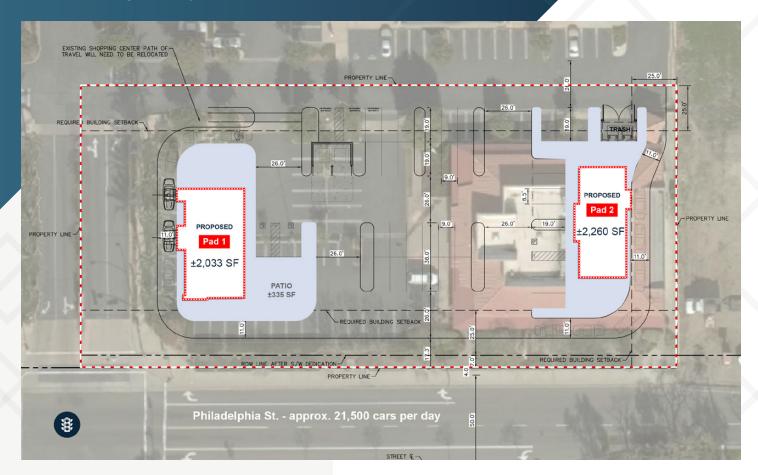
±1.2 Acre Pad/Retail Redevelopment





Retail / Restaurant + Drive-Thru Opportunity

±2,033 SF + Patio

Proposed Pad 1

±2,260 SF

Proposed Pad 2

CONTACT

Terrison Quinn 949.698.1107 | terrison.guinn@srsre.com CA License No. 01789657

Tony Vuona 949.270.8211 | tony.vuona@srsre.com CA License No. 02046746

© SRS Real Estate Partners 610 Newport Center Drive, Suite 1500 Newport Beach, CA 92660

The information presented was obtained from sources deemed reliable; however SRS Real Estate Partners does not guarantee its completeness or accuracy.

DESCRIPTION

- Drive-thru restaurants OK
- · Located at signalized intersection; Main Entrance to Chino Town Square
- High growth area; over 174K est population within 3 miles
- Landlord prepared to deliver buildable pad with stubbed utilities
- Strong traffic counts along Philadelphia St; approx. 21,500 cpd

2023 DEMOGRAPHICS

	TIVITE	3 WITES	5 ivilles
Population	18,963	174,191	424,275
Avg Household Income	\$104,590	\$99,705	\$98,700
Daytime Population	6,965	58,902	160,457
Source: Esri			

4 84:10

2 1/1100

TRAFFIC COUNTS

Philadelphia Street
Central Avenue
Source: Costar

approx. 21,500 cpd approx. 48,000 cpd

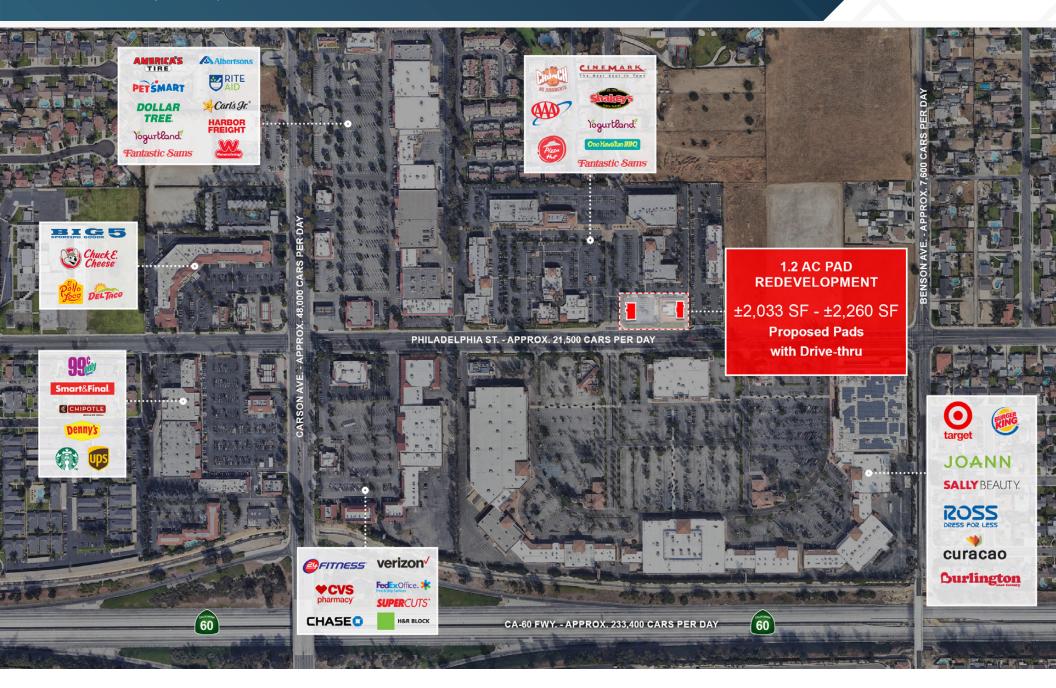
SRS

E M/Hor

±1.2 Acre Pad/Retail Redevelopment

SRS

5526 Philadelphia St | Chino, CA 91710



© SRS Real Estate Partners | 610 Newport Center Drive, Suite 1500 | Newport Beach, CA 92660 The information presented was obtained from sources deemed reliable; however SRS Real Estate Partners does not guarantee its completeness or accuracy.

±1.2 Acre Pad/Retail Redevelopment

5526 Philadelphia St | Chino, CA 91710



