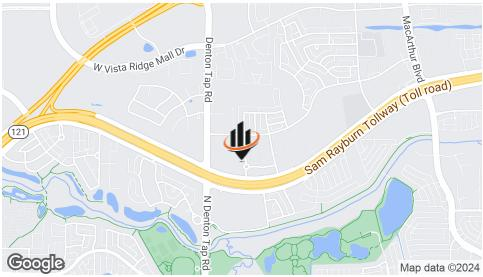


## Property Summary







### **OFFERING SUMMARY**

Lease Rate: \$22.00 SF/yr (NNN)
Building Size: 20,041 SF

Available SF: 4,410 SF

Year Built: 2005

### **PROPERTY OVERVIEW**

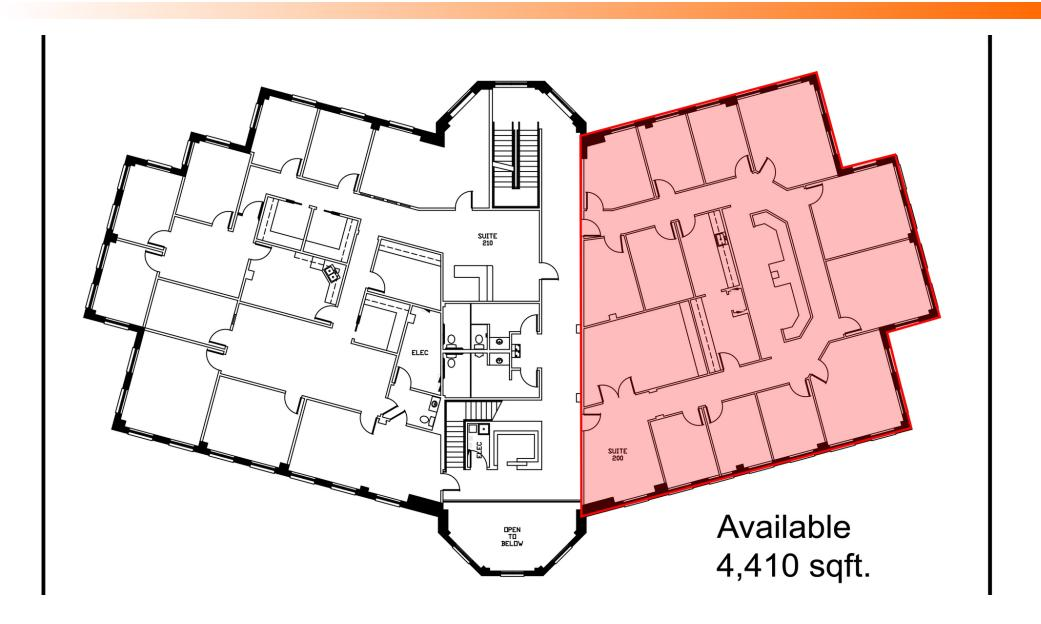
The available suite is located on the 2nd floor of this true Class A Office Building. The suite includes 12 private offices, with 4 of those being oversized executive style office spaces. In addition to the ample office space, the suite also includes a reception area, conference room, break room, work room and administrative desk area. The common restrooms are located just outside the suite, along with elevator and two stairwells.

### **LOCATION OVERVIEW**

This Class A Office Building is conveniently located in the heart of the DFW Metroplex. The property is easily accessible from State Highway 121/Sam Rayburn Tollway. This is a great location for professional office users and within 10 minutes of DFW Airport.

## Floor Plan





# Lease Spaces





### **LEASE INFORMATION**

Lease Type:NNNLease Term:NegotiableTotal Space:4,410 SFLease Rate:\$22.00 SF/yr


### **AVAILABLE SPACES**

SUITE	TENANT	SIZE (SF)	LEASE TYPE	LEASE RATE	DESCRIPTION
Suite 200	Available	4,410 SF	NNN	\$22.00 SF/yr	Class A Office Space

## Additional Photos















## Location Map



