

SOUTHRIDGE RETAIL CENTER 121st & Metcalf (NWC), Overland Park, KS

SPACE

LEASE

FOR

5,100 SF RESTAURANT SPACE AVAILABLE Bawarchi Indian Cuisine AVAILARI

LEASE RATE: \$22/SF NNN

				 873, 2,000 & 2,370 SF retail spaces available
				 5,100 SF end cap restaurant space available
DEMOGRAPHICS				 Major retail corridor minutes from Aspiria, Black &
	1 mile	3 miles	5 miles	Veach Headquarters, YRC Headquarters, Century Link Headquarters
Estimated Population	8,450	86,302	240,768	 Excellent demographics and traffic counts
Avg. Household Income	\$133,318	\$163,853	\$162,865	 Newly built in 2008 directly across the street from Costco
				 Co-tenants include Ivy Learning Center, Sonic, and many more
			RE	For More Information Contact:Exclusive AgentsPHIL PECK, CCIM 816.412.7364 ppeck@blockandco.comGREG ROBERTS 816.412.7384 groberts@blockandco.com

Block & Company, Inc., Realtors | 605 W. 47th Street, Ste. 200, Kansas City, MO 64112 | 816.753.6000 | www.blockandco.com

All information furnished regarding property for sale or lease is from sources deemed reliable, but no warranty or representation is made as to the accuracy thereof and the same is subject to errors, omissions, changes of prices, rental or other



121st & Metcalf (NWC), Overland Park, KS

SPACE FOR LEASE

AERIAL







121st & Metcalf (NWC), Overland Park, KS

SPACE FOR LEASE

PROPERTY PHOTOS













Block & Company, Inc., Realtors | 605 W. 47th Street, Ste. 200, Kansas City, MO 64112 | 816.753.6000 | www.blockandco.com

All information furnished regarding property for sale or lease is from sources deemed reliable, but no warranty or representation is made as to the accuracy thereof and the same is subject to errors, omissions, changes of prices, rental or other conditions, prior sale or lease or withdrawal without n

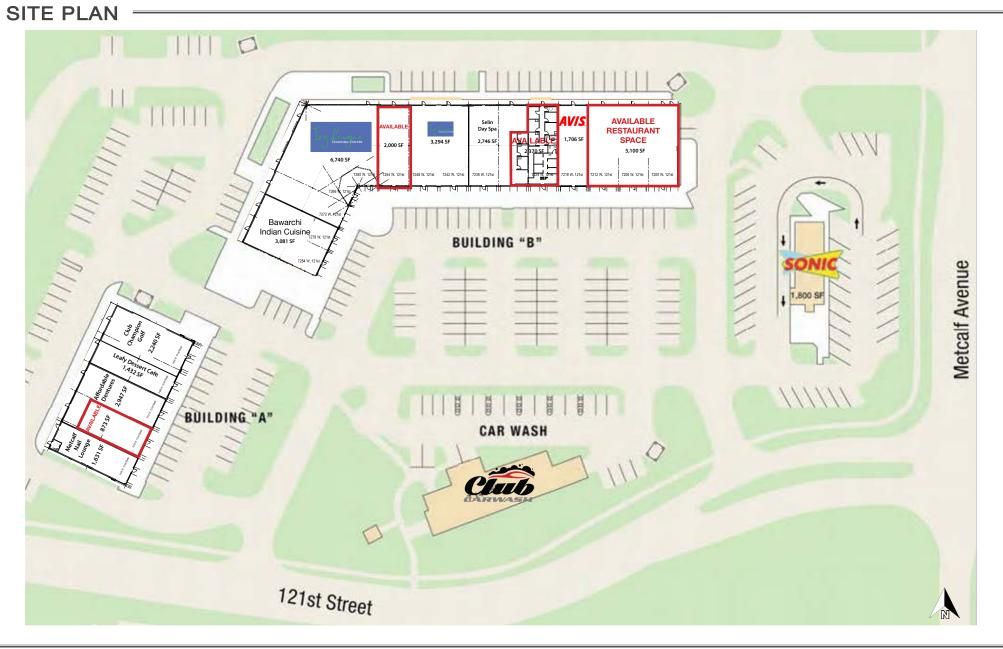


All information

SOUTHRIDGE RETAIL CENTER

121st & Metcalf (NWC), Overland Park, KS

SPACE FOR LEASE



Block & Company, Inc., Realtors | 605 W. 47th Street, Ste. 200, Kansas City, MO 64112 | 816.753.6000 | www.blockandco.com

reliable.





121st & Metcalf (NWC), Overland Park, KS

SPACE FOR LEASE

BUILDING A SITE PLAN

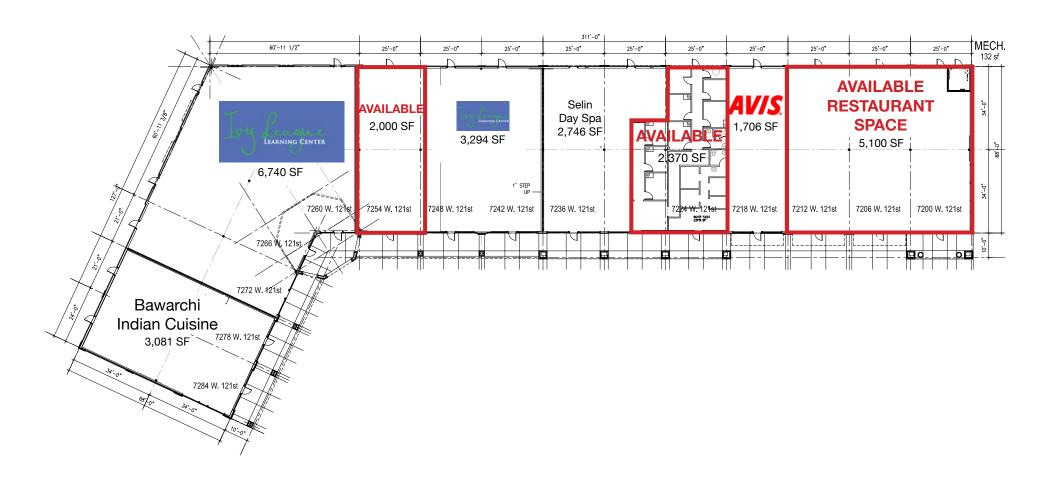






121st & Metcalf (NWC), Overland Park, KS

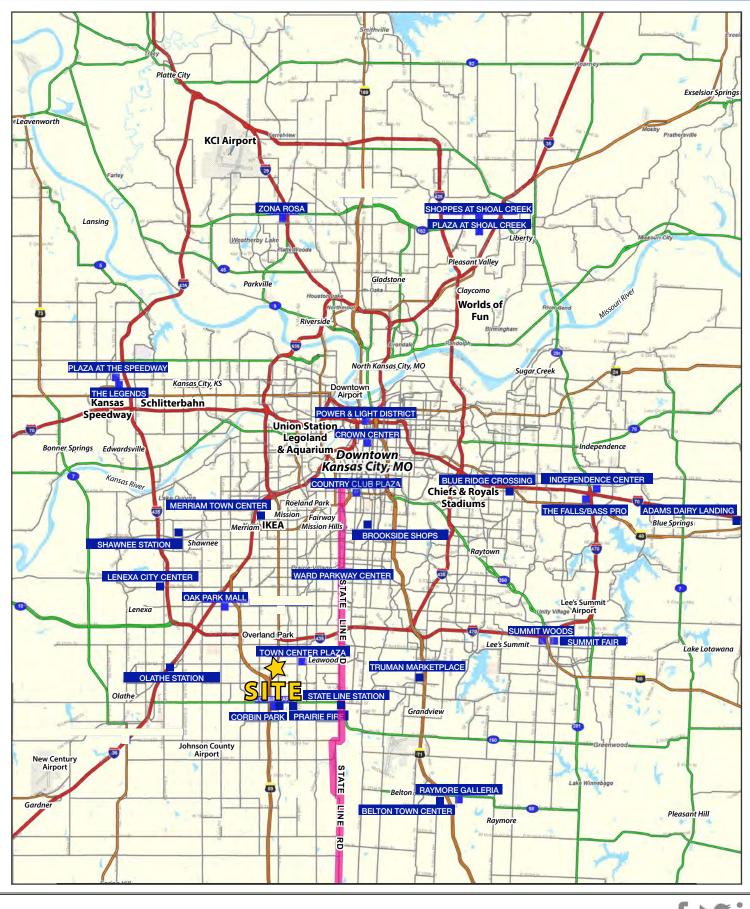
BUILDING B SITE PLAN





121st & Metcalf (NWC), Overland Park, KS

SPACE FOR LEASE



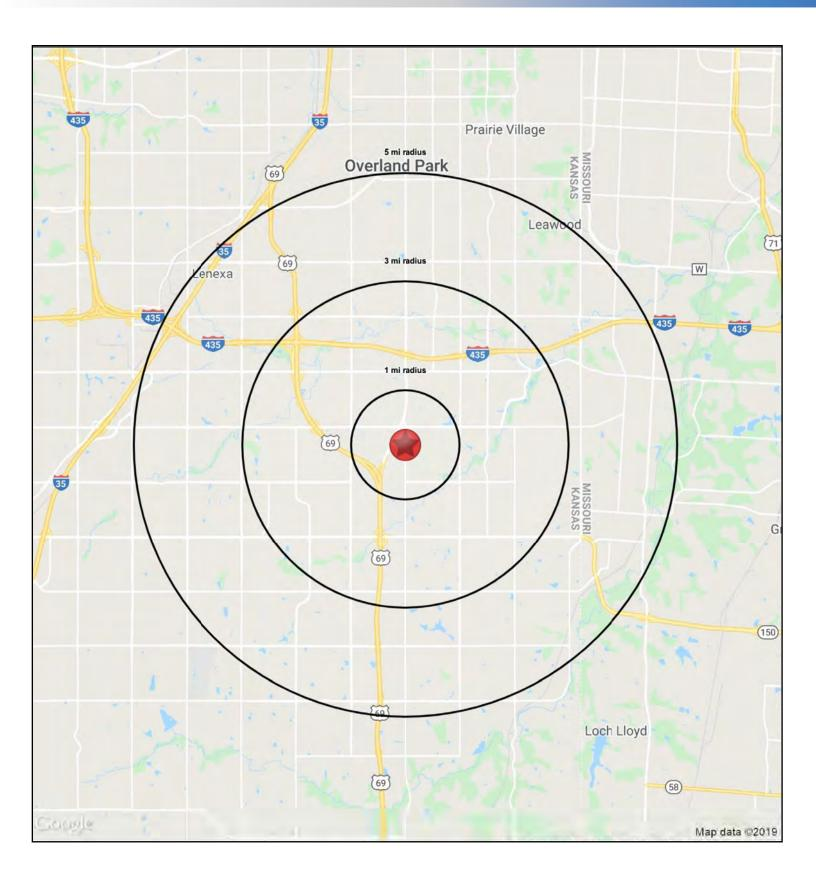
Block & Company, Inc., Realtors | 605 W. 47th Street, Ste. 200, Kansas City, MO 64112 | 816.753.6000 | www.blockandco.com

All information furnished regarding property for sale or lease is from sources deemed reliable, but no warranty or representation is made as to the accuracy thereof and the same is subject to errors, ornissions, changes of prices, rental or other conditions, prior sale or lease or withdrawal without n



121st & Metcalf (NWC), Overland Park, KS

SPACE FOR LEASE





121st & Metcalf (NWC), Overland Park, KS



121st & Metcalf Avenue Overland Park, KS	1 mi radius	3 mi radius	5 mi radius
Population			
2023 Estimated Population	8,450	86,302	240,76
2028 Projected Population	8,824	90,263	245,85
2020 Census Population	8,501	84,438	239,34
2010 Census Population	7,991	76,607	218,46
Projected Annual Growth 2023 to 2028	0.9%	0.9%	0.4
Historical Annual Growth 2010 to 2023	0.4%	1.0%	0.8
2023 Median Age	48.0	43.5	42
Households			
2023 Estimated Households	4,277	38,481	101,95
2028 Projected Households	4,512	40,765	104,30
2020 Census Households	4,158	36,102	98,90
2010 Census Households	3,709	32,088	89,09
Projected Annual Growth 2023 to 2028	1.1%	1.2%	0.5
Historical Annual Growth 2010 to 2023	1.2%	1.5%	1.1
Race and Ethnicity			
2023 Estimated White	78.9%	79.0%	79.3
2023 Estimated Black or African American	5.1%	4.7%	5.9
2023 Estimated Asian or Pacific Islander	11.1%	10.2%	7.9
2023 Estimated American Indian or Native Alaskan	0.1%	0.2%	0.2
2023 Estimated Other Races	4.7%	6.0%	6.7
2023 Estimated Hispanic	4.7%	5.9%	6.5
Income			
2023 Estimated Average Household Income	\$133,318	\$163,853	\$162,86
2023 Estimated Median Household Income	\$108,310	\$121,805	\$120,69
2023 Estimated Per Capita Income	\$67,806	\$73,177	\$69,06
Education (Age 25+)	· · · ·		
2023 Estimated Elementary (Grade Level 0 to 8)	0.6%	0.9%	1.1
2023 Estimated Some High School (Grade Level 9 to 11)	0.8%	1.0%	1.4
2023 Estimated High School Graduate	7.2%	8.3%	10.6
2023 Estimated Some College	15.7%	15.0%	16.6
2023 Estimated Associates Degree Only	4.7%	5.1%	6.1
2023 Estimated Bachelors Degree Only	41.3%	38.7%	37.5
2023 Estimated Graduate Degree	29.7%	30.8%	26.7
Business			
2023 Estimated Total Businesses	1,036	5,790	11,51
2023 Estimated Total Employees	19,883	102,520	171,68
2023 Estimated Employee Population per Business	19.2	17.7	14
2023 Estimated Residential Population per Business	8.2	14.9	20

