



**602 POWDER PLANT ROAD | BESSEMER | ALABAMA** 

83,160 SF TO 311,900 SF AVAILABLE

**SONNY CULP, SIOR** sonnyc@grahamcompany.com

**JACK BROWN**, SIOR jackb@grahamcompany.com





# CROSS-LOAD WAREHOUSE FOR LEASE

602 Powder Plant Road Bessemer, AL 35022

**BUILDING SIZE** ±311,900 SF

SITE SIZE 36.4 AC

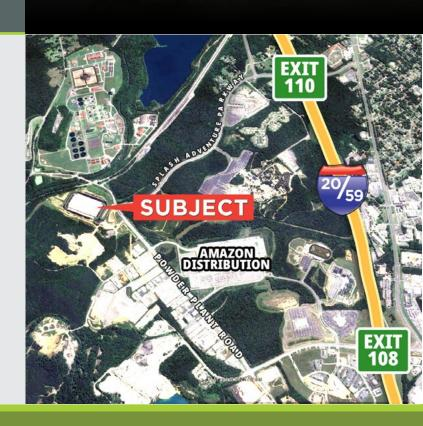
**ZONING** 1-4



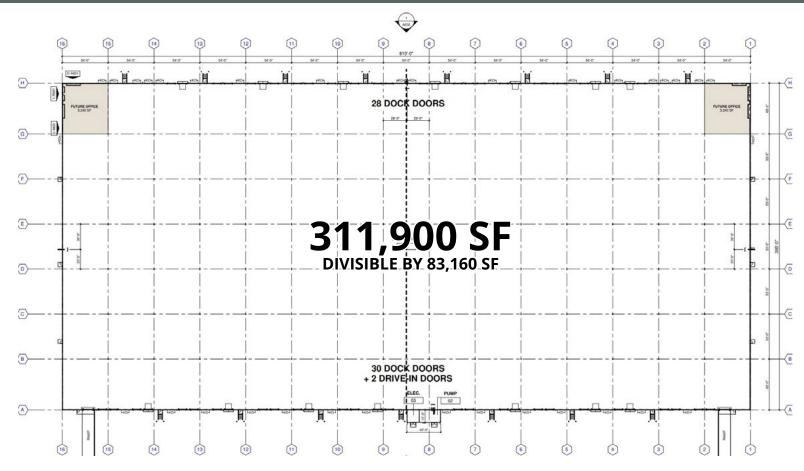
# **CALL FOR LEASE RATE**

#### **DETAILS**

- · LED lighting; Motion activated with battery backup
- 385' x 810', divisible by 83,160 SF
- (2) 60' Speed bays
- K-22 ESFR Sprinkler system
- (58) 9' x 10' Dock doors with cross dock loading expandable to 66
- (2) 12' x 14' Drive-in doors
- 7" Concrete slab foundation
- (42) Trailer parks with 1.6 acre graded site for accommodating 60 additional trailer parks







## **BUILDING SPECS**


Year Built	2023
Construction Type	Concrete tilt-up
Clear Height	36'
Column Spacing	53'x54'
Sprinkler Type	K-22 ESFR
Roofing	TPO; white, 60mm
Insulation	R-15 Insulation
Electrical	3000 Amp; 480V
Floor	7'' Concrete

## **LOADING SPECS**

- 58 Dock high doors
- 2 Drive-in doors
- **Dual truck courts**
- **Dual speed bays**







**SONNY CULP, SIOR** 

sonnyc@grahamcompany.com









JACK BROWN, SIOR jackb@grahamcompany.com

**SONNY CULP, SIOR** sonnyc@grahamcompany.com

205.871.7100 GrahamCompany.com