

Unified Innovation




351 · 401 · 501 Elliott Avenue West | Seattle, Washington

UnisonElliottBay.com

Reintroducing a Three-Building Destination

Unison is a three-building workplace destination located on Elliott Bay's waterfront with unobstructed views of the Puget Sound and Olympic Mountains.

Revitalized by The RMR Group (Nasdaq: RMR), Unison embodies a reenergized on-site experience tailored to its next generation of life science and tech-driven companies.



Мар Кеу

OLYMPIC SCULPTURE PARK 0.8 miles



CENTENNIAL PARK 0.8 miles EGRESS




Now Leasing

Advancing Together

With 215K RSF available across outfitted spec labs and customizable full-building lab and office opportunities, anchor your progress and advance together at Unison.

Differentiating Building Features

- 91,000 RSF of lab space
- 108,000 RSF of office
- Spec suites range from 12,500 to 25,000 SF
- 14' floor-to-floor heights in buildings 401 and 501
- Covered and surface parking available 1.7/1,000 SF
- EV Charging stations available
- 9,500 AMPS of 277/480V power available
- 2 Backup power generators service all 3 buildings
- On-site management office



Modern Comforts that Drive Innovation

Setting a Class A standard, Unison stimulates productivity for and enhances the wellbeing of its talented community.

Secure bike storage and showers help transition cycling communities, while the state-of-the-art fitness center welcomes gym-goers. The fully equipped conference facility serves as a home base for team training and client meetings. A planned

chef-driven restaurant and graband-go cafe will offer healthy on-site dining options with close proximity to the diversity of Lower Queen Anne's foodie scene.

Outdoor Amenity Highlights:



Indoor/outdoor connected chef-driven F&B



Elliott Bay waterfront views



Trellis-covered and open air table seating



Central turf with lounge-style seating

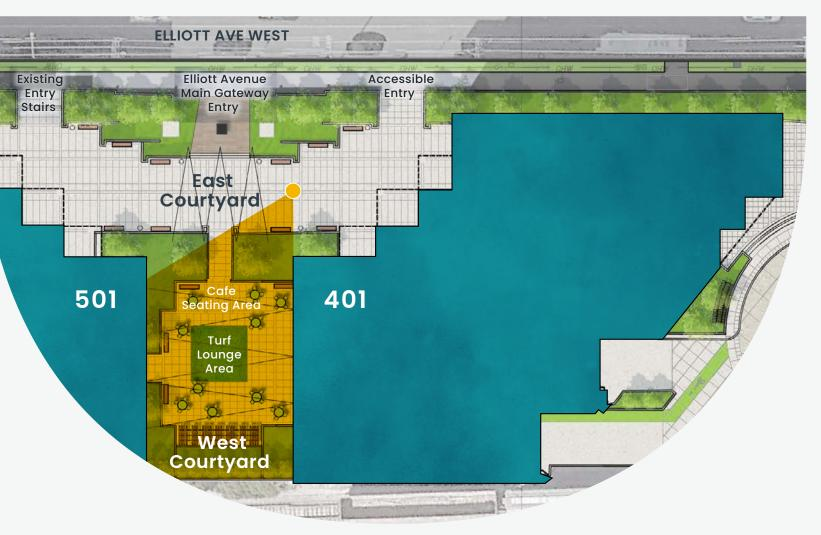


WiFi connectivity throughout





..... REVITALIZED COURTYARD WITH VIEWS OF ELLIOTT BAY



Certifications that Prioritize Your Team's Well Being

Enveloped within a LEED and Fitwel certified environment featuring advanced air systems and operating practices, Unison is intentionally programmed for wellness.









Surrounded by Seattle's Choice Green Spaces and Mainstays

Beyond its all-inclusive on-site experience, Unison's location is the perfect vantage for accessing Centennial, Myrtle Edwards and Olympic Sculpture Parks and the best of Lower Queen Anne's diverse foodie scene. Surrounded by Seattle's choice green spaces, the Bay Trail, Climate Pledge Arena and Seattle Center, this is a prime destination for accessing Seattle's best escapes.

Food and Beverage

- 1. Bahn Thai
- 2. Cafe Cosmos
- 3. Champagne Diner
- 4. Citizen Cafe
- 5. Dick's Drive-In
- 6. Fuji Bakery

Parks and Recreation

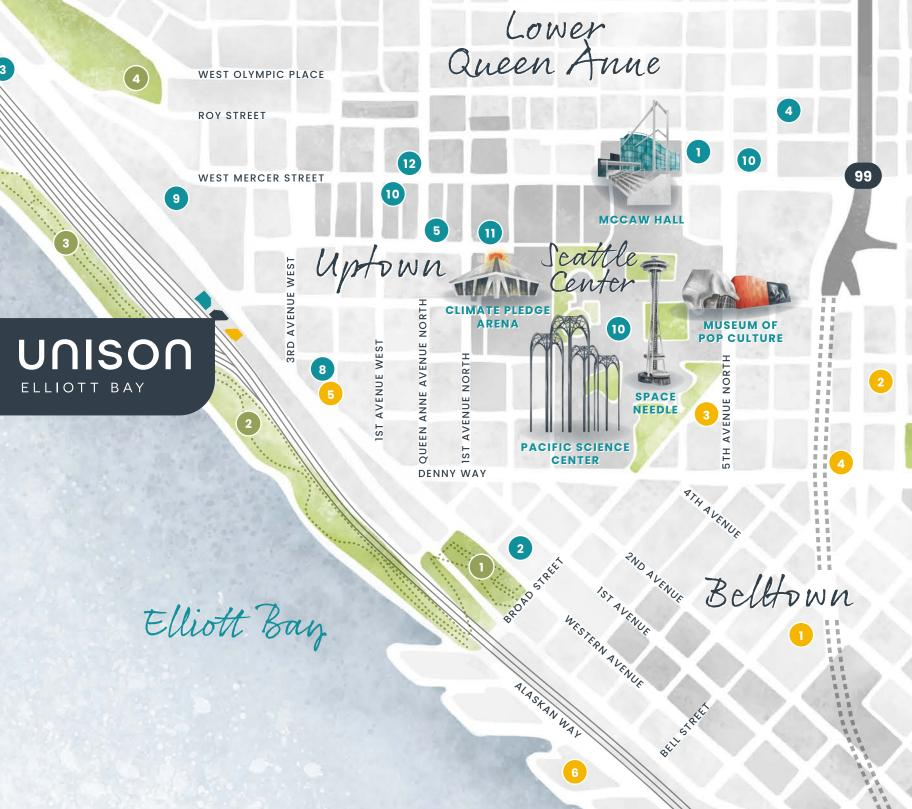
- 1. Olympic Sculpture Park
- 2. Myrtle Edwards Park
- 3. Centennial Park
- 4. Kinnear Park
- ••• Elliott Bay Trail System

- 7. Moontree Sushi and Tapas
- 8. Queen Anne Beerhall
- 9. Sisters and Brothers
- 10. Starbucks
- 11. Sugar Bakery & Coffee House
- 12. Toulouse Petit Kitchen & Lounge

Lodging

- 1. Belltown Inn
- 2. Fairfield Inn & Suites by Marriott
- 3. Hyatt House
- 4. Hyatt Place
- 5. Homewood Suites by Hilton
- 6. The Edgewater Hotel







Download Floor Plans

Joe Gowan

+1 206 607 1738 joe.gowan@am.jll.com

Tim Jones

+1 206 971 7011 tim.jones@am.jll.com





© 2022 Jones Lang LaSalle IP, Inc. All rights reserved. All information contained herein is from sources deemed reliable; however, no representation or warranty is made to the accuracy thereof. Jones Lang LaSalle Brokerage, Inc.

Unison Elliot Ban.com

