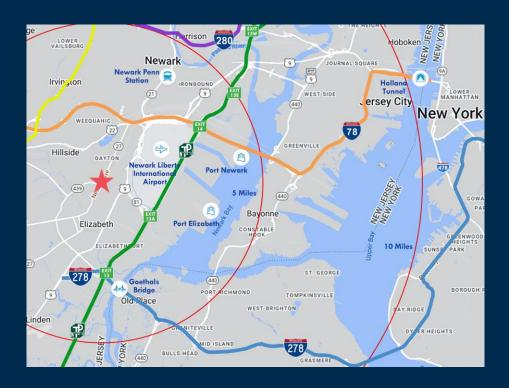


Elizabeth Metropolitan Logistics Center

891 Newark Avenue, Elizabeth, NJ 07208 - For Lease

103,912 and 196,087 Sq. Ft. Industrial Opportunity

Located off Newark Avenue, this industrial facility is just minutes outside of Manhattan's access points and close proximity to Newark Liberty International Airport, Port Newark and Elizabeth and NJ Turnpike Interchange 13A.



103,912 Sq. Ft. BUILDING 1

196,087 Sq. Ft. BUILDING 2

299,999 Sq. Ft. COMBINED SQ. FT.

November 1, 2024 TCO RECEIVED

ESFR SPRINKLER SYSTEM

53 TB, 2 DI LOADING

174 Spaces AUTO PARKING

84 Stalls
TRAILER PARKING

40' Clear

185 Ft. TRUCK COUNT

EV Car PortsCHARGING STATION


VIDEO

WEBSITE



Building Rendering – Entry View & Trailer Parking Space

Brookfield Properties










BrookfieldProperties





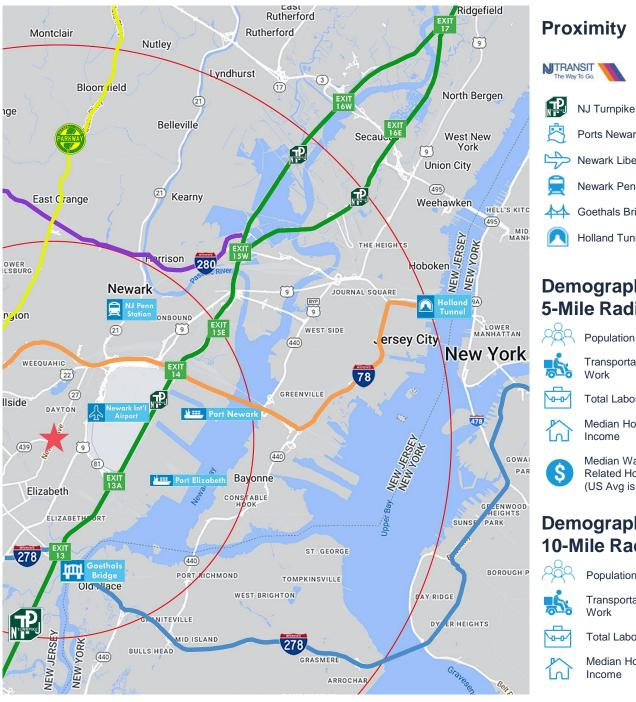


BrookfieldProperties





Area Map & Key Distances



Proximity

NTRANSIT

At NJ Transit North Elizabeth Station

2 Miles

P	NJ Turnpike	
—		

Ports Newark / Elizabeth 3 Miles



Goethals Bridge 8 Miles

Holland Tunnel 12 Miles

Demographics 5-Mile Radius

	\sim	Population	721,712
		Transportation to Work	343,242
	0-0	Total Labor Force	569,235
		Median Household Income	\$65,463
1	S	Median Warehouse Related Hourly Wage	\$16.88

Demographics 10-Mile Radius

(US Avg is \$15.67)

200	Population	2.29M
	Transportation to Work	1.11M
	Total Labor Force	1.83M

0-0	Total Eabol Total	1.001
	Median Household	\$88,184

Contacts



Jason M. Crimmins, CCIM, SIOR President 973.568.6611 jmcrimmins@blauberg.com Alessandro (Alex) Conte, CCIM, SIOR Executive Vice President 973.432.1648 aconte@blauberg.com Peter J. Murano, Jr., SIOR Managing Executive Director 973.214.9375 pjmurano@blauberg.com Dylan Meade Senior Associate 973.464.4341 dmeade@blauberg.com Troy Schaafsma Senior Associate 973.906.5112 troys@blauberg.com

Brookfield

Properties

Kyle McGrady D 201.514.1985 kyle.mcgrady@brookfieldproperties.com





