Lincoln, NE 68508





PROPERTY DESCRIPTION

Located off 27th street, just south of Cornhusker Hwy, this industrial building contains individual garage bays, high ceilings, and suited for a range of uses. Take advantage of ample indoor space to streamline operations and propel your business forward in this dynamic and adaptable facility. Inquire now to secure your future workspace!

SPACES LEASE RATE SPACE SIZE

2300 Kimarra Place Suite 3-4	\$7.75 SF/yr	3,029 - 8,771 SF
2324 Kimarra Place Suite 10	\$7.75 SF/yr	4,644 - 11,441 SF
2324 Kimarra Place Suite 11	\$7.75 SF/yr	6,797 - 11,441 SF
2324 Kimarra Place Suite 12	\$7.75 SF/yr	3,755 SF

OFFERING SUMMARY

Lease Rate	\$7.75 SF/yr (NNN)
Number of Units	12
Total Available SF	23,967 SF
Building Size	40,779 SF
NNN	\$2.00 / SF

DEMOGRAPHICS	0.3 MILES	0.5 MILES	1 MILE
Total Households	108	671	3,508
Total Population	291	1,835	9,020
Average HH Income	\$52,604	\$58,604	\$60,429



TOM GIFFORD Broker 402.326.2413 TjGifford@SpeedwayProperties.com



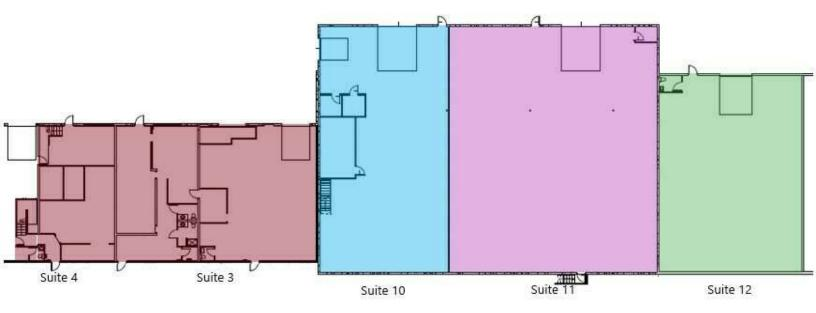






2324 Kimarra Place, Lincoln, NE 68508







TOM GIFFORD Broker 402.326.2413 TjGifford@SpeedwayProperties.com



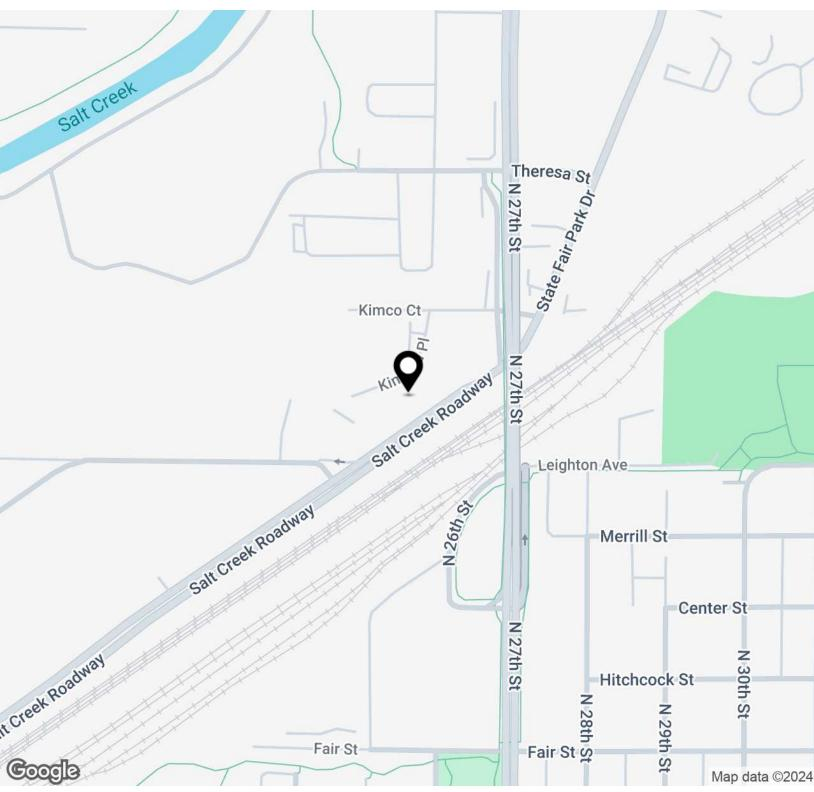








2324 Kimarra Place, Lincoln, NE 68508





TOM GIFFORD Broker 402.326.2413 TjGifford@SpeedwayProperties.com



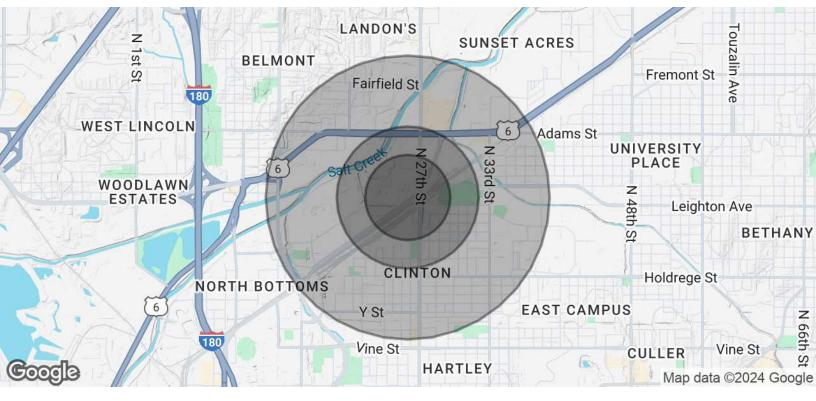






2324 Kimarra Place, Lincoln, NE 68508





POPULATION	0.3 MILES	0.5 MILES	1 MILE
Total Population	291	1,835	9,020
Average Age	32	33	33
Average Age (Male)	32	32	33
Average Age (Female)	33	33	34

HOUSEHOLDS & INCOME	0.3 MILES	0.5 MILES	1 MILE
Total Households	108	671	3,508
# of Persons per HH	2.7	2.7	2.6
Average HH Income	\$52,604	\$58,604	\$60,429
Average House Value	\$133,230	\$152,372	\$173,197

Demographics data derived from AlphaMap



TOM GIFFORD
Broker
402.326.2413
TjGifford@SpeedwayProperties.com







