FOR SALE

1 TO 31 ACRES - INDUSTRIAL LAND

SEC McLaughlin Rd. & Antelope Rd., Menifee



FEATURES:

- 1 to 31 Acres, Zoned "BP" Business Park
- Proposed Building for Big Box Developer / User -± 696,000 SF
- Located Next to GE Power Plant (Inland Empire Energy Center)
- 1.5 Miles from I-215, via Ethanac Rd. On/Off Ramp to Antelope Rd.
- APN #'s: 331-200-012, 013, 014, 018, 019, 020, 022, 023, 024, & 025. Assembled = 31 Net Acres
- Water, Sewer, Recycle Lines in McLaughlin Rd., Gas Lines Staked
- Site Dimensions approximately 1,276' x 1,279'
- Antelope Rd. Alignment Improvements to be completed with 24' paved street, 12" sewer line, 12" water, 8" recycle water line, storm drain

th St Perris Airport A



ANDY SHIRK

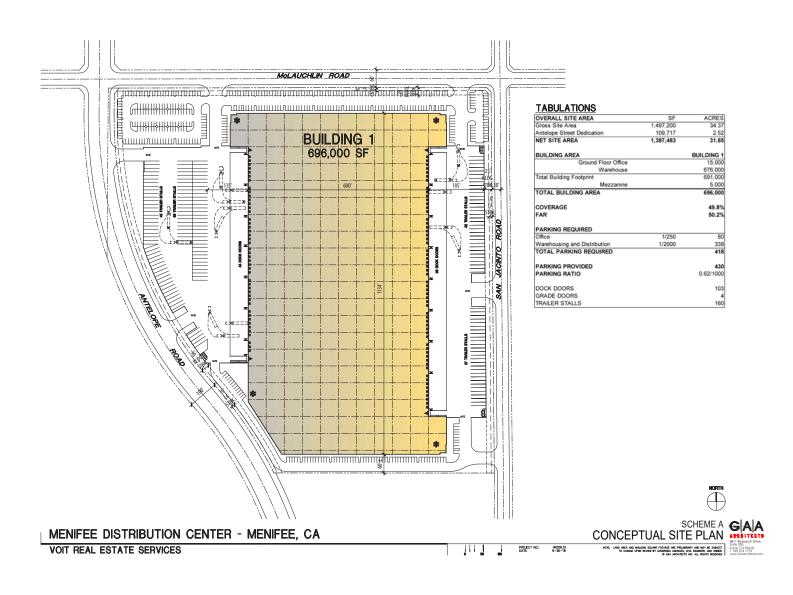
Vice President 909.545.8009 ashirk@voitco.com Lic. #00881302



1 TO 31 ACRES - INDUSTRIAL LAND

SEC McLaughlin Rd. & Antelope Rd., Menifee

CONCEPTUAL SITE PLAN



ANDY SHIRK Vice President 909.545.8009 ashirk@voitco.com Lic. #00881302





1 TO 31 ACRES - INDUSTRIAL LAND

SEC McLaughlin Rd. & Antelope Rd., Menifee

| MENIFEE DISTRIBUTION CENTER MENIFEE, CA | | GAA |
|--|-----------|-------------------------|
| VR008.01 | | ARCHITECTS |
| 9/26/2018 | | ARGHTTECTS |
| SITE PLAN - SCHEME A | | |
| OVERALL SITE AREA | SF | ACRES |
| Gross Site Area | 1,497,200 | 34.37 |
| Antelope Street Dedication | 109,717 | 2.52 |
| NET SITE AREA | 1,387,483 | 31.85 |
| BUILDING AREA | | BUILDING 1 |
| Ground Floor Office | | 15,000 |
| Warehouse | | 676,000 |
| Total Building Footprint | | 691,000 |
| Mezzanine | | 5,000 |
| TOTAL BUILDING AREA | | 696,000 |
| COVERAGE | | 49.8% |
| FAR | | 50.2% |
| PARKING REQUIRED | | |
| Office | 1/250 | 80 |
| Warehousing and Distribution | 1/2000 | 338 |
| TOTAL PARKING REQUIRED | | 418 |
| | | |
| PARKING PROVIDED | | 430 |
| | | 430 0.62/1000 |
| PARKING PROVIDED | | |
| PARKING PROVIDED PARKING RATIO | | 0.62/1000 |

ANDY SHIRK Vice President 909.545.8009 ashirk@voitco.com Lic. #00881302

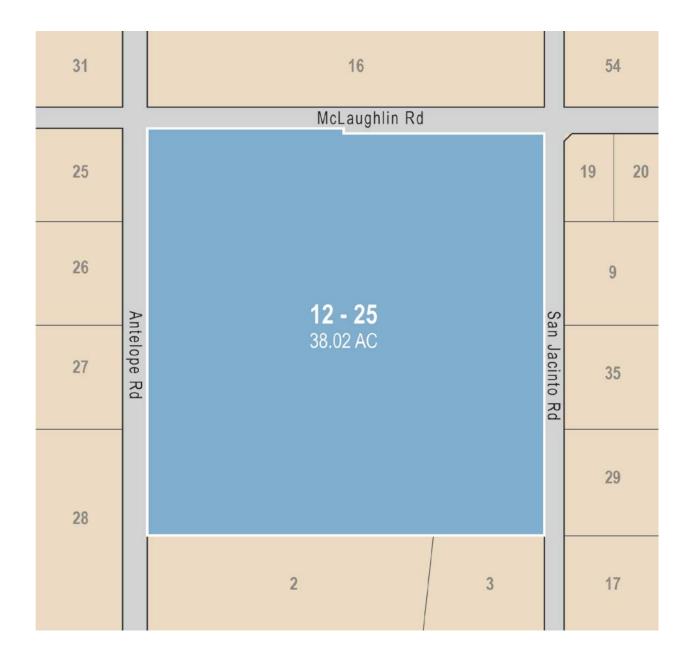


FOR SALE

1 TO 31 ACRES - INDUSTRIAL LAND

SEC McLaughlin Rd. & Antelope Rd., Menifee





ANDY SHIRK

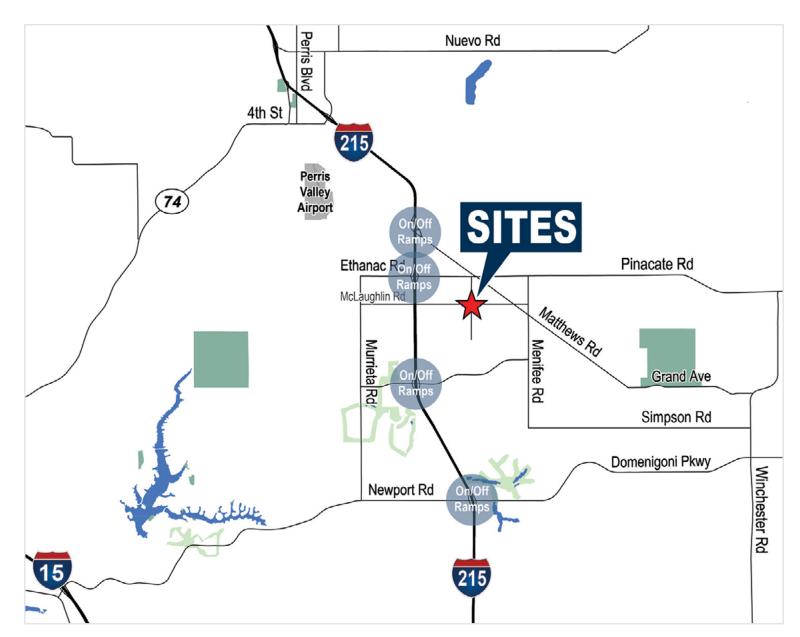
Vice President 909.545.8009 ashirk@voitco.com Lic. #00881302





1 TO 31 ACRES - INDUSTRIAL LAND

SEC McLaughlin Rd. & Antelope Rd., Menifee



LOCATION MAP

ANDY SHIRK

Vice President 909.545.8009 ashirk@voitco.com Lic. #00881302

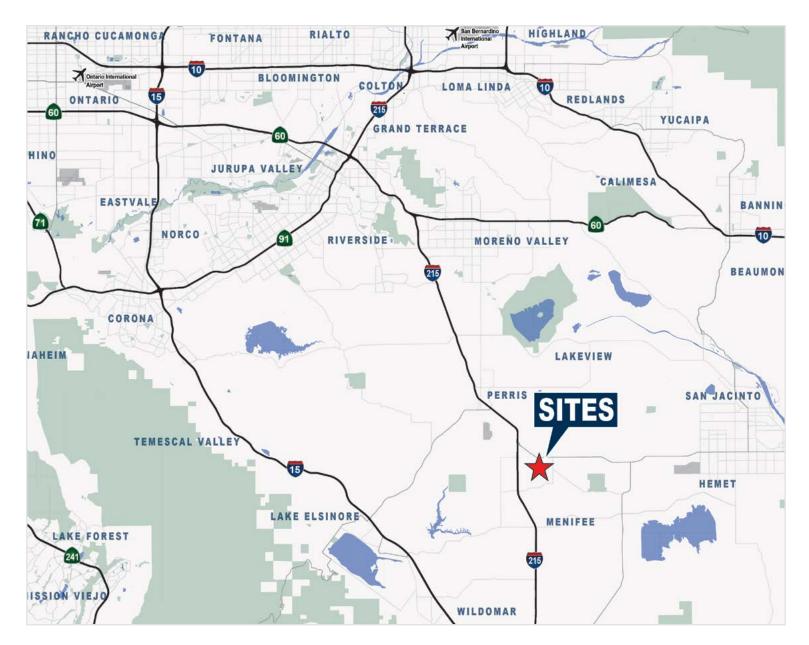


FOR SALE

1 TO 31 ACRES - INDUSTRIAL LAND

SEC McLaughlin Rd. & Antelope Rd., Menifee

REGIONAL MAP



ANDY SHIRK

Vice President 909.545.8009 ashirk@voitco.com Lic. #00881302

