1700 HAYES AVE

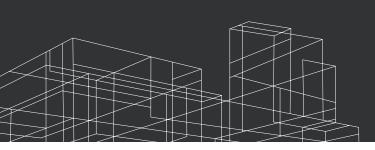
A Well Positioned 9,102 SF Building on 19,505 SF of Land

LONG BEACH, CA 90806 Recently Completed Refurbishments Ready for Occupancy km Kidder Mathews KIDDER.COM

Excellent Warehouse/Manufacturing
Facility Close Proximity to Ports of LB
and LA 9,698 SF Fenced/Paved Yard
Attached All New Electrical Recently
Installed and Recently Completed
Refurbishments - New Lighting, Ceiling
Foil, New Paint, Restroom Upgrades, etc.

1700 HAYES AVE

BUILDING SIZE	9,102 SF
LOT SIZE	19,505 SF (9,698 SF Fenced and Paved Yard)
CLEAR HEIGHT	16" - 18'
GRADE LEVEL DOORS	12' x 11' Front GL Door 12' x 11' Back GL Door
LEASE RATE	Contact Broker for Price







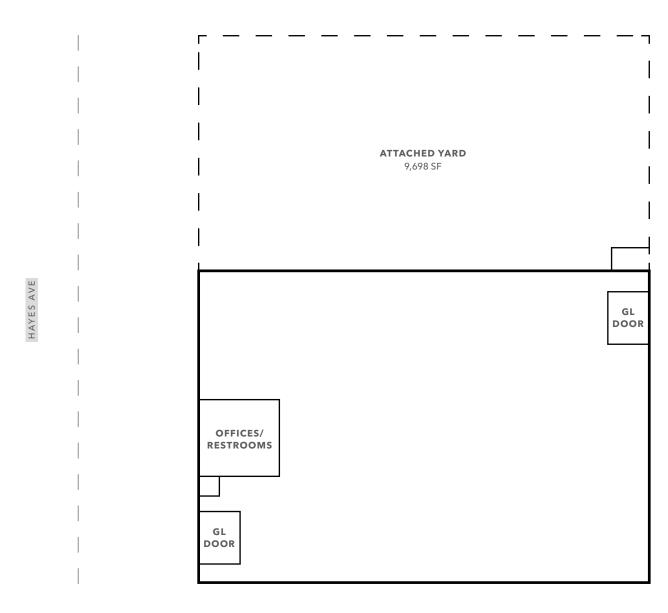




AVAILABLE FOR LEASE


KIDDER MATHEWS

SITE PLAN




AVAILABLE FOR LEASE

KIDDER MATHEWS



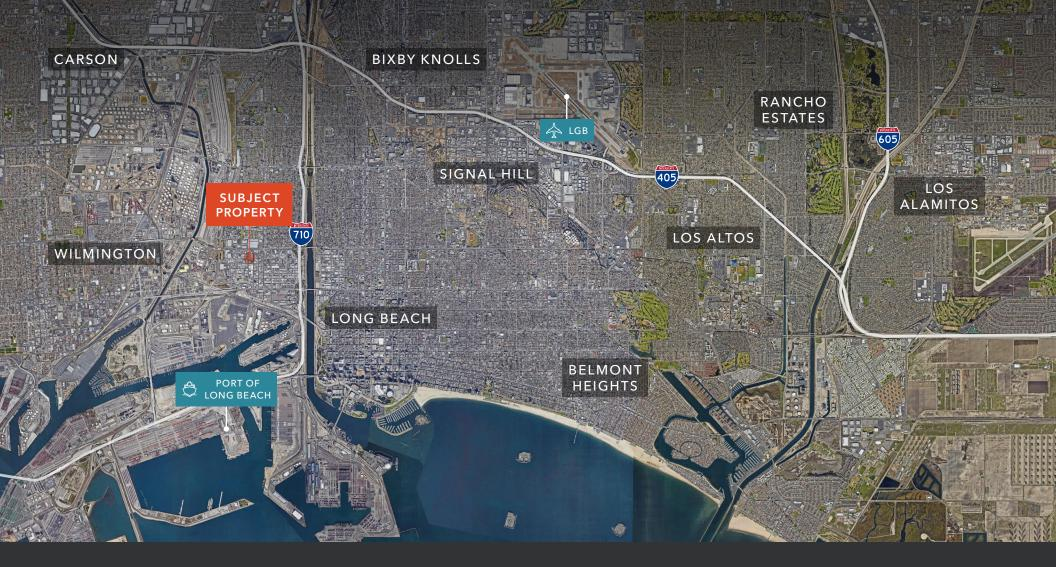
AVAILABLE FOR LEASE

KIDDER MATHEWS



AVAILABLE FOR LEASE

KIDDER MATHEWS



Exclusively listed by

CJ COLLINS

Senior Vice President 949.212.3249 cj.collins@kidder.com

LIC N° 01949979

OSCAR RAMOS

Associate 310.906.3289 oscar.ramos@kidder.com

Km Kidder Mathews

KIDDER.COM