

Goodneighbor's South Retail Center 9,000 SF

4409 Hwy 29 S Alexandria, MN 56308




For Sale

Explore the Property in 3D Here!

Property Details

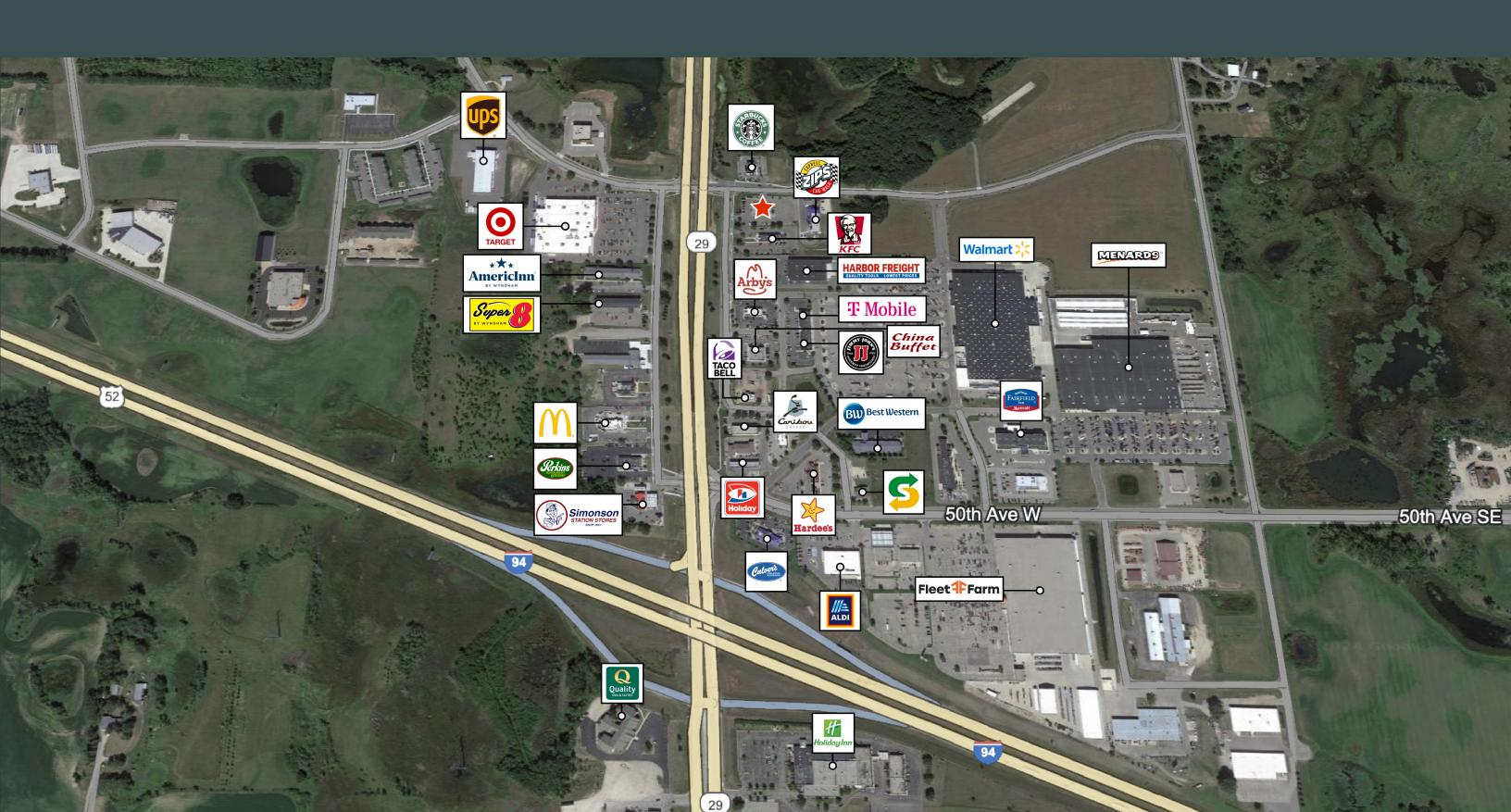
CBRE is proud to present this 9,000 SF retail building for sale in Alexandria, MN. The site features a hard corner pad to Walmart and national cotenants in Target, Starbucks, Caribou, KFC, Harbor Freight, and more. Alexandria ranks #1 in cities outside the 7-county metro in "taxable pulling power" which measures the extent a community draws business from surrounding communities.

Total Available SF	8,929			
Acres of Land	1.36			
Sale Price	\$1,900,000			
Year Built/Remodeled	2000			
Parcel Number	63-3104-040			
Construction	Steel frame, standing seem metal roof			
Zoning	Commercial			
Property Highlights	 Signalized corner with 22,000+ VPD Two ingress/egress points Pad site to numerous retailers Ample parking and reserved spaces 			



Explore the Property in 3D Here!

Location



For Sale

Explore the Property in 3D Here!

Exterior









Interior







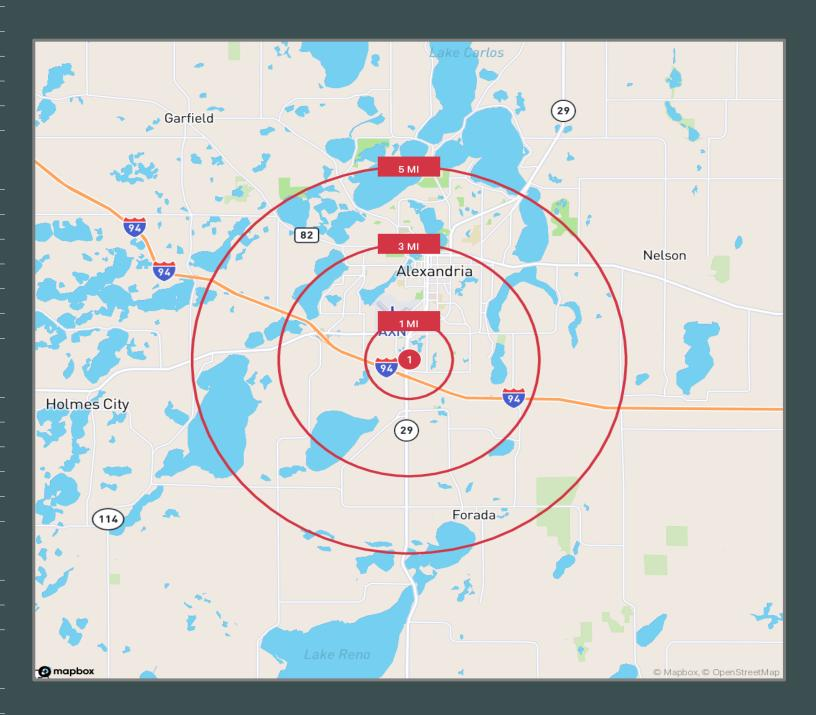


For Sale

Explore the Property in 3D Here!

Demographics

Population	1 Mile		3 Miles		5 Miles	
2023 Population - Current Year Estimate	303		10,529		21,556	
2028 Population - Five Year Projection	312		10,692		22,079	
2020 Population - Census	288		10,242		20,900	
2010 Population - Census	197		9,014		18,801	
2020-2023 Annual Population Growth Rate	1.20%		0.65%		0.73%	
2023-2028 Annual Population Growth Rate	0.59%		0.31%		0.48%	
Households						
2023 Households - Current Year Estimate	169		5,080		9,554	
2028 Households - Five Year Projection	177		5,218		9,894	
2010 Households - Census	98		4,326		8,300	
2020 Households - Census	160	93.0%	4,905	89.2%	9,176	85.4%
2020-2023 Compound Annual Household Growth Rate	1.30%		0.83%		0.95%	
2023-2028 Annual Household Growth Rate	0.93%		0.54%		0.70%	
2023 Average Household Size	1.63		1.98		2.19	
Household Income						
2023 Average Household Income	\$79,284		\$80,210		\$96,631	
2028 Average Household Income	\$88,961		\$91,753		\$110,024	
2023 Median Household Income	\$56,554		\$58,801		\$73,241	
2028 Median Household Income	\$61,726		\$66,141		\$82,034	
2023 Per Capita Income	\$37,466		\$37,757		\$42,611	
2028 Per Capita Income	\$42,700		\$43,657		\$49,030	
Education						
2023 Population 25 and Over	218		7,594		15,451	
HS and Associates Degrees	141	64.7%	5,067	66.7%	9,972	64.5%
Bachelor's Degree or Higher	72	33.0%	2,266	29.8%	4,893	31.7%
Place of Work						
2023 Businesses	184		1,098		1,430	
2023 Employees	3,101		14,554		17,538	



4409 Hwy 29 S | Alexandria, MN 56308

Explore the Property in 3D Here!



Let's Connect!

CHANCE LINDSEY
Senior Vice President
+1 701 660 3500

chance.lindsey@cbre.com

KYLE FERDERER
Senior Associate
+1 612 709 7950
kyle.ferderer@cbre.com

© 2024 CBRE, Inc. All rights reserved. This information has been obtained from sources believed reliable but has not been verified for accuracy or completeness. CBRE, Inc. makes no guarantee, representation or warranty and accepts no responsibility or liability as to the accuracy, completeness, or reliability of the information contained herein. You should conduct a careful, independent investigation of the property and verify all information. Any reliance on this information is solely at your own risk. CBRE and the CBRE logo are service marks of CBRE, Inc. All other marks displayed on this document are the property of their respective owners, and the use of such marks does not imply any affiliation with or endorsement of CBRE. Photos herein are the property of their respective owners. Use of these images without the express written consent of the owner is prohibited.

