


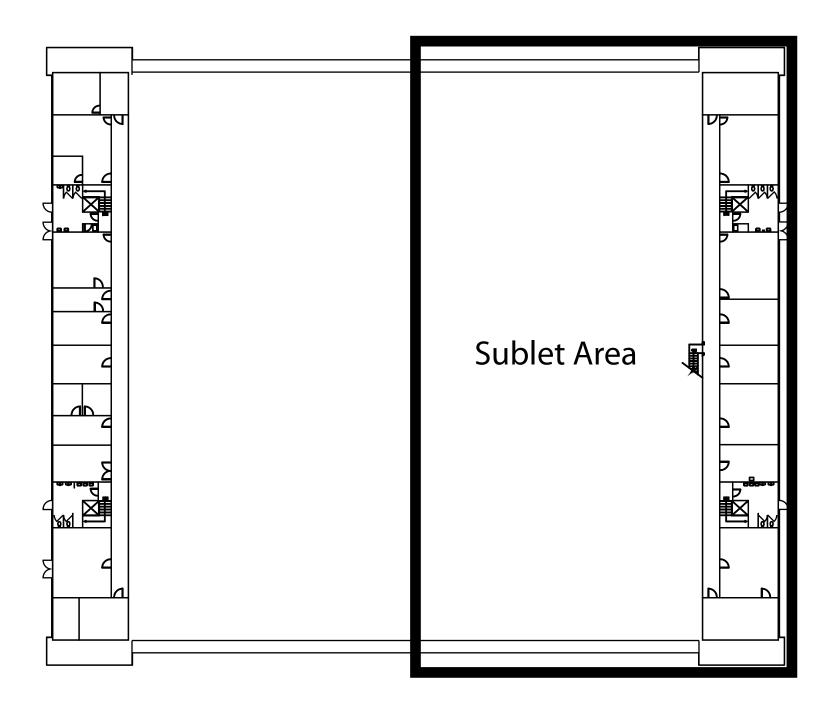
Sublease Highlights:

- ±22,500 SF Warehouse
- ±10,000 SF Office
- ±58,000 SF Yard (height and use restrictions)
- Full height Hangar Doors
- 400 Amps
- Ample Natural Light
- 28' Clear Height
- Unobstructed SF Views
- Available now
- Sublet until February 2026
- \$1.20/ft/month NNN
- \$.50/ft/month Estimated Expenses
- Privately owned No city approval needed.










Location





2401Monarch St.

Alameda Point

Alameda, California

ipgsf.com

For leasing information

Taylor Stein | Vice President (415) 518-8550 | taylor@ipgsf.com BRE 02059122 Innovation Properties Group
181 2nd Street, San Francisco, CA
www.ipgsf.com | CL 02031924

This document has been prepared by IPG for advertising and general information only. IPG makes no guarantees, representations or warranties of any kind, expressed or implied, regarding the information including, but not limited to, warranties of content, accuracy and reliability. Any interested party should undertake their own inquiries as to the accuracy of the information. IPG excludes unequivocally all inferred or implied terms, conditions and warranties arising out of this document and excludes all liability for loss and damages arising there from. This publication is the copyrighted property of IPG and/or its licensor(s). ©2023. All rights reserved.