

FOR SALE

200, 160, & 150 Beta Drive

Pittsburgh, PA 15238



Parcel Map 200, 160, & 150 Beta Dr





Michael Downey Principal D 412 944 2135 michael.downey@avisonyoung.com **Ty Gradwell**Associate
D 412 944 2134
ty.gradwell@avisonyoung.com







200 Beta Drive

Sale Price	\$10,125,000
Property Type	Office/Light Manufacturing
Building SF	Approx. 225,000 SF
Lot Size	19.998 Acres
Zoning	Industrial
Parcel ID	00292-F-00300-0000-00
Stories	2
Parking	755
Loading Docks	1 Drive In & 8 External Docks

160 Beta Drive

Sale Price	\$3,000,000
Property Type	Office
Building SF	Approx. 40,000 SF
Lot Size	4.43 Acres
Zoning	Commercial
Parcel ID	0292-E-00050-0000-00
Stories	1
Parking	75
Loading Docks	3

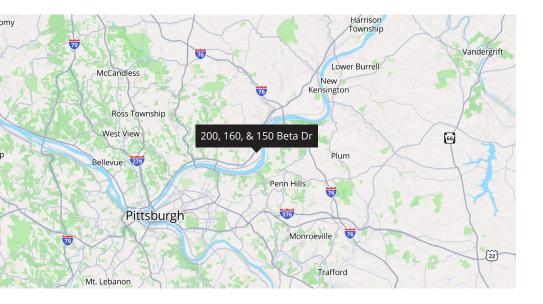
150 Beta Drive

Sale Price	\$1,687,500
Property Type	Office
Building SF	Approx. 22,500 SF
Lot Size	3.098 Acres
Zoning	Commercial
Parcel ID	0292-00130-0000-00
Stories	2
Parking	90
Loading Docks	0



Michael Downey Principal D 412 944 2135 michael.downey@avisonyoung.com **Ty Gradwell**Associate
D 412 944 2134
ty.gradwell@avisonyoung.com

Robert DelmonicoVice President, Leasi



Location Description

200, 160, & 150 Beta Drive are strategically located in the heart of the region's economic hub of RIDC O'Hara Industrial Park in Pittsburgh, PA. It is one of the first planned industrial parks in the country, the largest in the region, and is home to more than 130 companies. In addition to the prominent visibility to the passing traffic of PA-28, the well-planned infrastructure of the park provides the buildings with close proximity to the region's major highways making this an ideal hub for logistics. The buildings offer a diverse range of flexible office plans, private office, large conference, dining, warehouse, and light manufacturing spaces.

Location Details

MarketPittsburgh



Nearest highway PA-28



Submarket Northeast Pittsburgh



Nearest airport 35-minute drive from Pittsburgh Int'l Airport



County Allegheny



Number of buildings Three (3)



Township O'Hara



Lot sizes 27.5262 acres





Michael Downey
Principal
D 412 944 2135
michael.downey@avisonyoung.com

Ty GradwellAssociate
D 412 944 2134
ty.gradwell@avisonyoung.com

Robert DelmonicoVice President, Leasing Manager

D 412 944 2129 robert.delmonico@avisonyoung.com





Ty Gradwell Associate

D 412 944 2134 ty.gradwell@avisonyoung.com **Robert Delmonico**

Property Details 200 Beta Dr





Offering Summary

Sale Price \$10,125,000

Location Information

Street	200 Beta Drive
City, State, Zip	Pittsburgh, PA 15238
County	Allegheny
Submarket	Northeast Pittsburgh
Township	O'Hara Township
Nearest Highway	PA-28
Nearest Airport	35-minute drive to Pittsburgh Int'l Airport

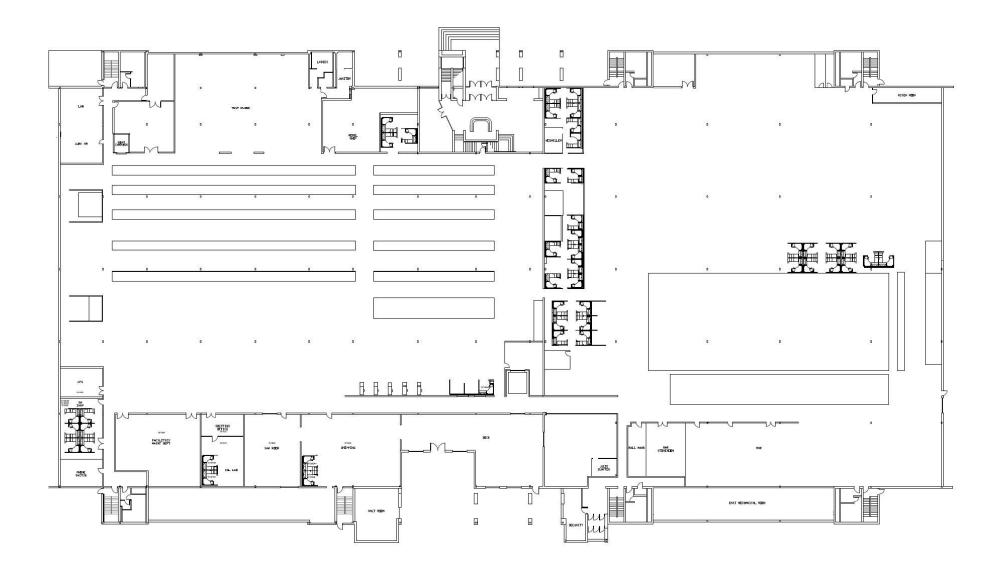
Property Information

Property Type	Office/Light Manufacturing
Building Size	Approx. 225,000 SF
Zoning	Industrial
Lot Size	19.9982 Acres
Parcel ID	0292-F-00300-0000-00
Parking Type	Surface
Parking Spaces	755
Stories	2
Loading Docks	1 Drive In & 3 External Docks



Michael Downey Principal D 412 944 2135 michael.downey@avisonyoung.com **Ty Gradwell**Associate
D 412 944 2134
ty.gradwell@avisonyoung.com

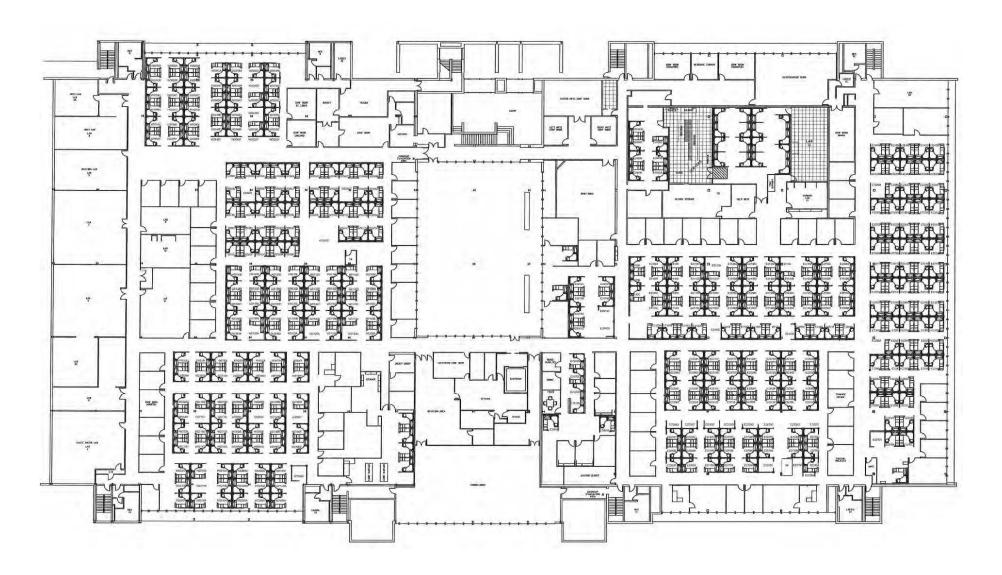
Robert Delmonico





Ty GradwellAssociate
D 412 944 2134
ty.gradwell@avisonyoung.com


Robert Delmonico





Ty GradwellAssociate
D 412 944 2134
ty.gradwell@avisonyoung.com

Gallery 200 Beta Dr











Michael Downey
Principal
D 412 944 2135
michael.downey@avisonyoung.com

Ty GradwellAssociate
D 412 944 2134
ty.gradwell@avisonyoung.com

Property Details 160 Beta Dr





Offering Summary

Sale Price \$3,000,000

Location Information

Street	160 Beta Drive
City, State, Zip	Pittsburgh, PA 15238
County	Allegheny
Submarket	Northeast Pittsburgh
Township	O'Hara Township
Nearest Highway	PA-28
Nearest Airport	35-minute drive to Pittsburgh Int'l Airport

Property Information

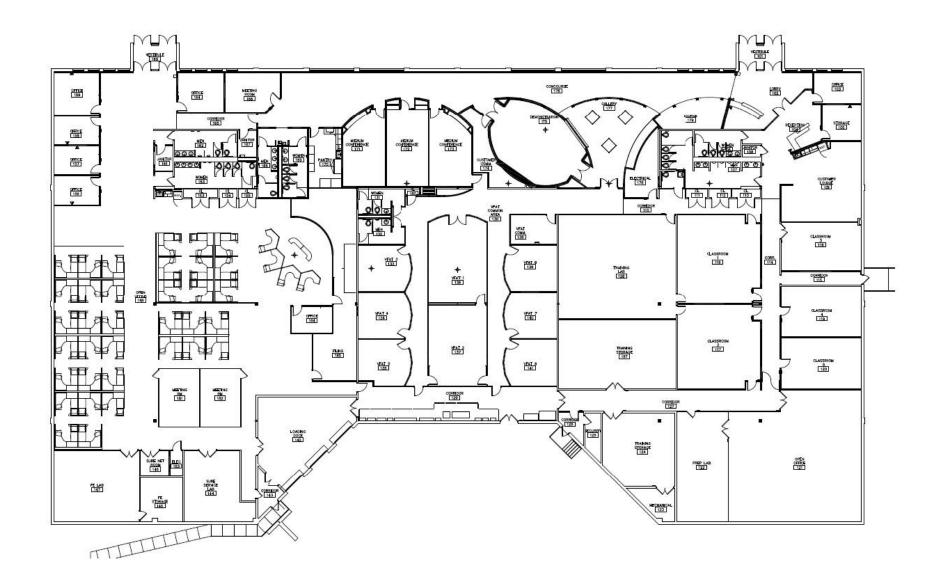
Property Type	Office
Building Size	Approx. 40,000 SF
Zoning	Commercial
Lot Size	4.4300 Acres
Parcel ID	0292-E-00050-0000-00
Parking Type	Surface
Parking Spaces	75
Stories	1
Loading Docks	3



Michael Downey
Principal
D 412 944 2135
michael.downey@avisonyoung.com

Ty GradwellAssociate
D 412 944 2134
ty.gradwell@avisonyoung.com


Robert Delmonico






Ty GradwellAssociate
D 412 944 2134
ty.gradwell@avisonyoung.com

Gallery 160 Beta Dr











Michael Downey
Principal
D 412 944 2135
michael.downey@avisonyoung.com

Ty GradwellAssociate
D 412 944 2134
ty.gradwell@avisonyoung.com

Robert Delmonico

Property Details 150 Beta Dr





Offering Summary

Sale Price \$1,687,500

Location Information

Street	150 Beta Drive
City, State, Zip	Pittsburgh, PA 15238
County	Allegheny
Submarket	Northeast Pittsburgh
Township	O'Hara Township
Nearest Highway	PA-28
Nearest Airport	35-minute drive to Pittsburgh Int'l Airport

Property Information

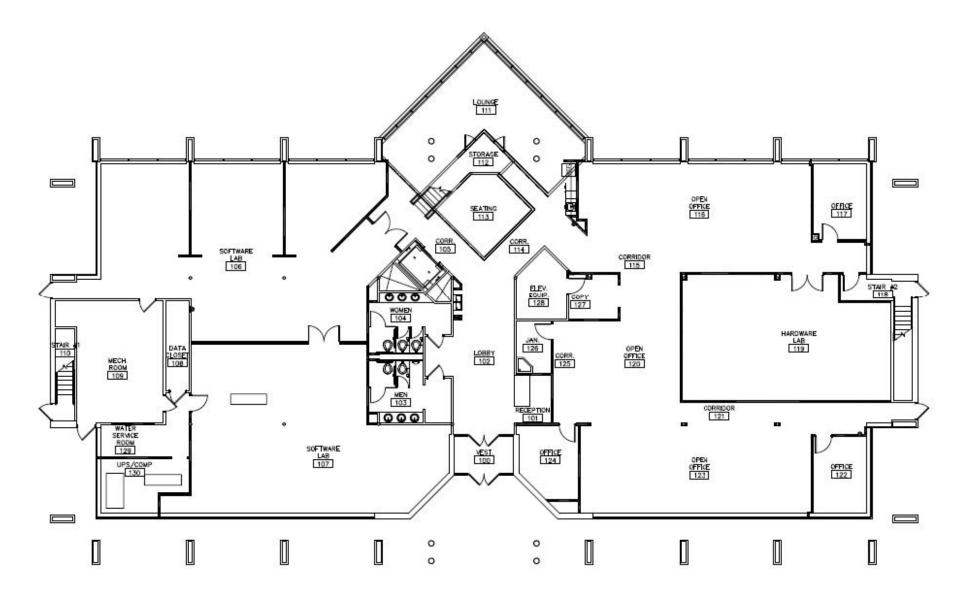
Property Type	Office
Building Size	Approx. 22,500 SF
Zoning	Commercial
Lot Size	3.0980 Acres
Parcel ID	0292-00130-0000-00
Parking Type	Surface
Parking Spaces	92
Stories	2
Loading Docks	0



Michael Downey
Principal
D 412 944 2135
michael.downey@avisonyoung.com

Ty GradwellAssociate
D 412 944 2134
ty.gradwell@avisonyoung.com

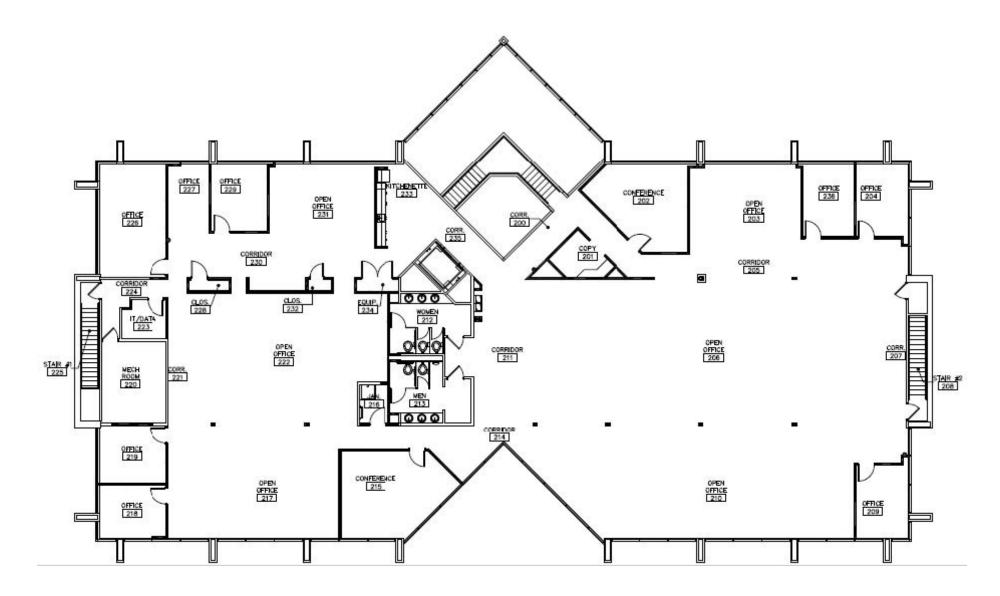
Robert Delmonico





Ty GradwellAssociate
D 412 944 2134
ty.gradwell@avisonyoung.com

Robert Delmonico






Ty GradwellAssociate
D 412 944 2134
ty.gradwell@avisonyoung.com

Robert Delmonico

Gallery 150 Beta Dr











Michael Downey
Principal
D 412 944 2135
michael.downey@avisonyoung.com

Ty GradwellAssociate
D 412 944 2134
ty.gradwell@avisonyoung.com

Robert Delmonico

for more information, please contact

Michael Downey

Principal
D 412 944 2135
michael.downey@avisonyoung.com

Ty Gradwell
Associate

D 412 944 2134

ty.gradwell@avisonyoung.com

Robert Delmonico

