
FOR LEASE • BUILDING 269 D 21,600 SF • 5050 Dudley Blvd, McClellan





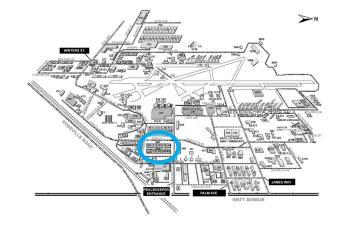






Office: 916 965-7100

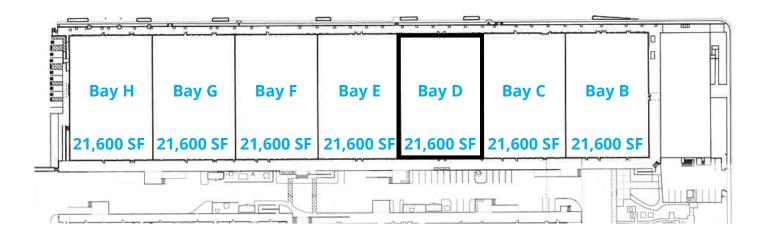
Email: Leasing@McClellanPark.com





MCCLELLANPARK.COM

FOR LEASE • BUILDING 269 D 21,600 SF • 5050 Dudley Blvd, McClellan



Building Features

Each bay: 21,600 SF Total building: 151,200 SF

- Tenant improvements to suit
- 14' minimum clear height
- ✓ Two 12' x 14' roll up doors
- Shared dock access, ramp to grade level
- Fiber ready
- Building signage opportunity
- Access to large parking lot

Services & Amenities

