## 11419 Smith Dr. Huntley, IL 60142

Available: 15,000 SF



## FOR LEASE: 15,000 SF WAREHOUSE SPACE

UNIT SIZE: 15,000 SF

**OFFICE: To Suit** 

LOT SIZE: 4.74 acres

TRUCK LOADING: 4 docks

CAR PARKING: 10 Stalls

YEAR BUILD: 1981

CEILING HEIGHT: 16'-24' Clear

ZONING: M

POWER: 3600 amp/480 volt/3 phase


**LEASE RATE: \$10 PSF, Modified Gross** 



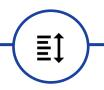
Perfect for warehousing, storage, and logistics



Kevin Kaplan, CCIM 309-261-0920 kkaplan@entrecommercial.com



## **Facility Highlights**



16'-24' CEILING HEIGHT



DIRECT I-90 INTERCHANGE ACCESS VIA RT. 47



4 LOADING DOCS



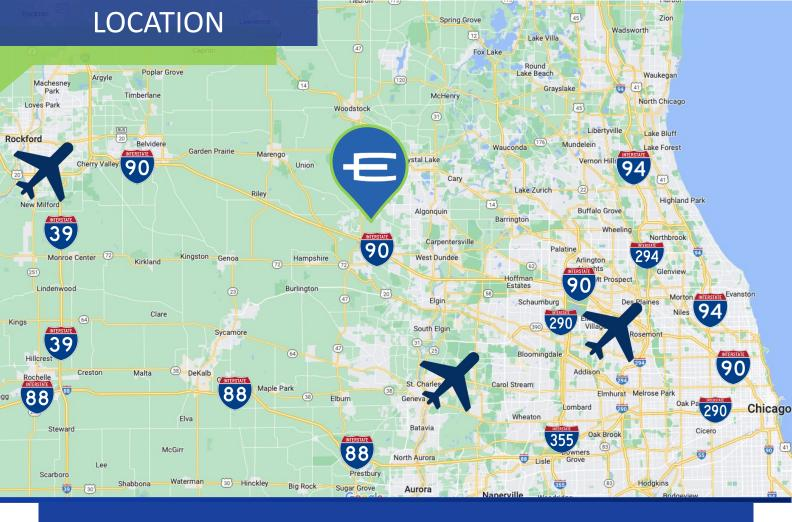
LOW MCHENRY COUNTY TAXES



METRA RAIL CONNECTING CHICAGO-ROCKFORD HUB



Kevin Kaplan, CCIM 309-261-0920 kkaplan@entrecommercial.com



## 11419 SMITH DRIVE, HUNTLEY



