

NORTH

| 5'-1"               | ~            | F           |
|---------------------|--------------|-------------|
|                     | -            | В           |
|                     |              | С           |
|                     |              | C<br>D<br>E |
| -                   |              | E           |
| 9'-5 1/2"<br>33'-6" |              | -           |
| 6                   |              | F           |
| •                   |              | G           |
|                     |              |             |
|                     |              | Ι.          |
| 5'-1"               | ~            | J           |
|                     | <b>-</b>     | k           |
| 7'-10 1/2"          | <b>-</b>     |             |
| 5'-1"               | ~            |             |
| 7'-11"              |              |             |
| 5'-1"               | -            |             |
| 7'-11"              | ~            |             |
|                     | •            |             |
| 5'-1"               | <b>x</b> -   |             |
| 7'-11"              | <del>~</del> |             |
| 5'-1"               | <del>.</del> |             |
| 7'-11 1/2"          |              |             |
| 5'-1"               | <b>∽</b>     |             |
| 33' 2 1/2"          | 1<br>A6.1    |             |
| 5'-1"               | <del>.</del> |             |
| 9'-1 1/2"           |              |             |

## PLAN GENERAL NOTES

- A. REFER TO LIFE SAFETY AND PARTITIONS FOR LOCATION OF RATED PARTITIONS, SEPARATION INFORMATION, AND PARTITION TYPES. ALL INTERIOR PARTITIONS
- ARE TYPE 1 UNLESS OTHERWISE NOTED OR SHOWN. B. ALL DIMENSIONS ARE TO FACE OF STUD, CMU AND/OR CONCRETE UNLESS NOTED OTHERWISE.
- C. ALL WOOD IN CONTACT WITH CONCRETE SHALL BE PRESSURE TREATED.
- D. ALL NEW WORK SHALL BE PLUMB TRUE, AND LEVEL UNLESS OTHERWISE NOTED.

E. EXTEND FIRE RESISTANT CONSTRUCTION TO STRUCTURE ABOVE. EXTEND PARTITIONS AROUND EQUIPMENT, CABINETS, AND OTHER ITEMS THAT PENETRATE THESE PARTITIONS AND FILL VOIDS IN PARTITIONS ABOVE CEILING TO MAINTAIN DESIGNATED FIRE RESISTANCE. SEE LIFE SAFETY SHEET(S) FOR FURTHER FIRE AND SMOKE RESISTANCE INFORMATION.

- F. DELETE IF NOT RELEVANT DISSIMILAR FLOOR MATERIALS SHALL MEET UNDER CENTER OF DOOR LEAF
- G. REFER TO STRUCTURAL DRAWINGS FOR FRAMING INFORMATION AND FRAMING DIMENSIONS.
- H. DELETE IF NOT RELEVANT ALL APPLIANCES ARE TO BE PROVIDED AND INSTALLED BY GENERAL CONTRACTOR, UNLESS OTHERWISE NOTED OR SHOWN.
- DELETE IF NOT RELEVANT VERIFY ALL APPLIANCE DIMENSIONS PRIOR TO FINAL MILLWORK CONSTRUCTION.
- DELETE IF NOT RELEVANT FURNITURE IS SHOWN FOR REFERENCE ONLY AND IS NOT IN CONTRACT.

## KEYNOTES (BY DIVISION) (##



PEORIA, ILLINOIS 61602 (309) 689-9888 / info@f-w.com

# DATE: DESCRIPTION:

www.f-w.com Engineers | Architects | Surveyors | Scientists

Project Status NOT FOR CONSTRUCTION

PROJECT Owner

The Armory

523 NE Adams Street Peoria, IL 61603

| DATE:     | 03/13/2020 |
|-----------|------------|
| DESIGNED: | DRD        |
| DRAWN:    | TAW        |
|           |            |

SHEET TITLE:

REVIEWED:

FIRST FLOOR PLAN

**A1** 

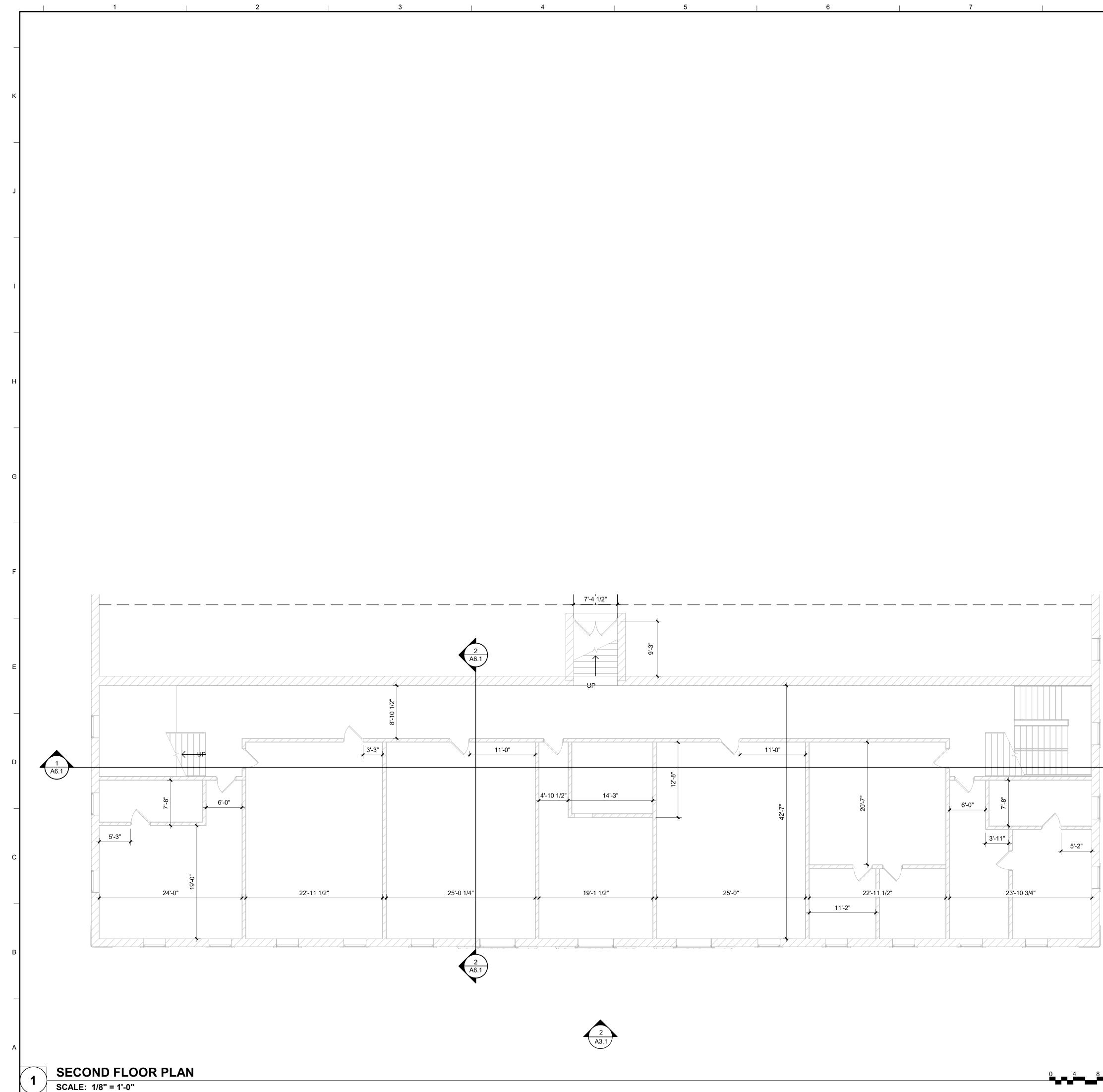
SHEET NUMBER:



10

PROJECT NO.:

DRD



| PLAN | GENERAL | NOTES |
|------|---------|-------|
|      |         |       |

- A. REFER TO LIFE SAFETY AND PARTITIONS FOR LOCATION OF RATED PARTITIONS, SEPARATION INFORMATION, AND PARTITION TYPES. ALL INTERIOR PARTITIONS ARE TYPE 1 UNLESS OTHERWISE NOTED OR SHOWN.
- B. ALL DIMENSIONS ARE TO FACE OF STUD, CMU AND/OR CONCRETE UNLESS NOTED OTHERWISE.
- C. ALL WOOD IN CONTACT WITH CONCRETE SHALL BE PRESSURE TREATED.
- D. ALL NEW WORK SHALL BE PLUMB TRUE, AND LEVEL UNLESS OTHERWISE NOTED.

E. EXTEND FIRE RESISTANT CONSTRUCTION TO STRUCTURE ABOVE. EXTEND PARTITIONS AROUND EQUIPMENT, CABINETS, AND OTHER ITEMS THAT PENETRATE THESE PARTITIONS AND FILL VOIDS IN PARTITIONS ABOVE CEILING TO MAINTAIN DESIGNATED FIRE RESISTANCE. SEE LIFE SAFETY SHEET(S) FOR FURTHER FIRE AND SMOKE RESISTANCE INFORMATION.

- F. DELETE IF NOT RELEVANT DISSIMILAR FLOOR MATERIALS SHALL MEET UNDER CENTER OF DOOR LEAF
- G. REFER TO STRUCTURAL DRAWINGS FOR FRAMING INFORMATION AND FRAMING DIMENSIONS.
- H. DELETE IF NOT RELEVANT ALL APPLIANCES ARE TO BE PROVIDED AND INSTALLED BY GENERAL CONTRACTOR, UNLESS OTHERWISE NOTED OR SHOWN.
- DELETE IF NOT RELEVANT VERIFY ALL APPLIANCE DIMENSIONS PRIOR TO FINAL MILLWORK CONSTRUCTION.
- J. DELETE IF NOT RELEVANT FURNITURE IS SHOWN FOR REFERENCE ONLY AND IS NOT IN CONTRACT.

KEYNOTES (BY DIVISION) (##



100 WALNUT STREET, SUITE 200 PEORIA, ILLINOIS 61602 (309) 689-9888 / info@f-w.com

www.f-w.com Engineers | Architects | Surveyors | Scientists

# DATE: DESCRIPTION:

Project Status NOT FOR CONSTRUCTION

PROJECT Owner

The Armory

523 NE Adams Street Peoria, IL 61603

| DATE:     | 03/13/2020 |
|-----------|------------|
| DESIGNED: | DRD        |
| DRAWN:    | TAW        |
| REVIEWED: | DRD        |

SHEET TITLE:

SECOND FLOOR PLAN

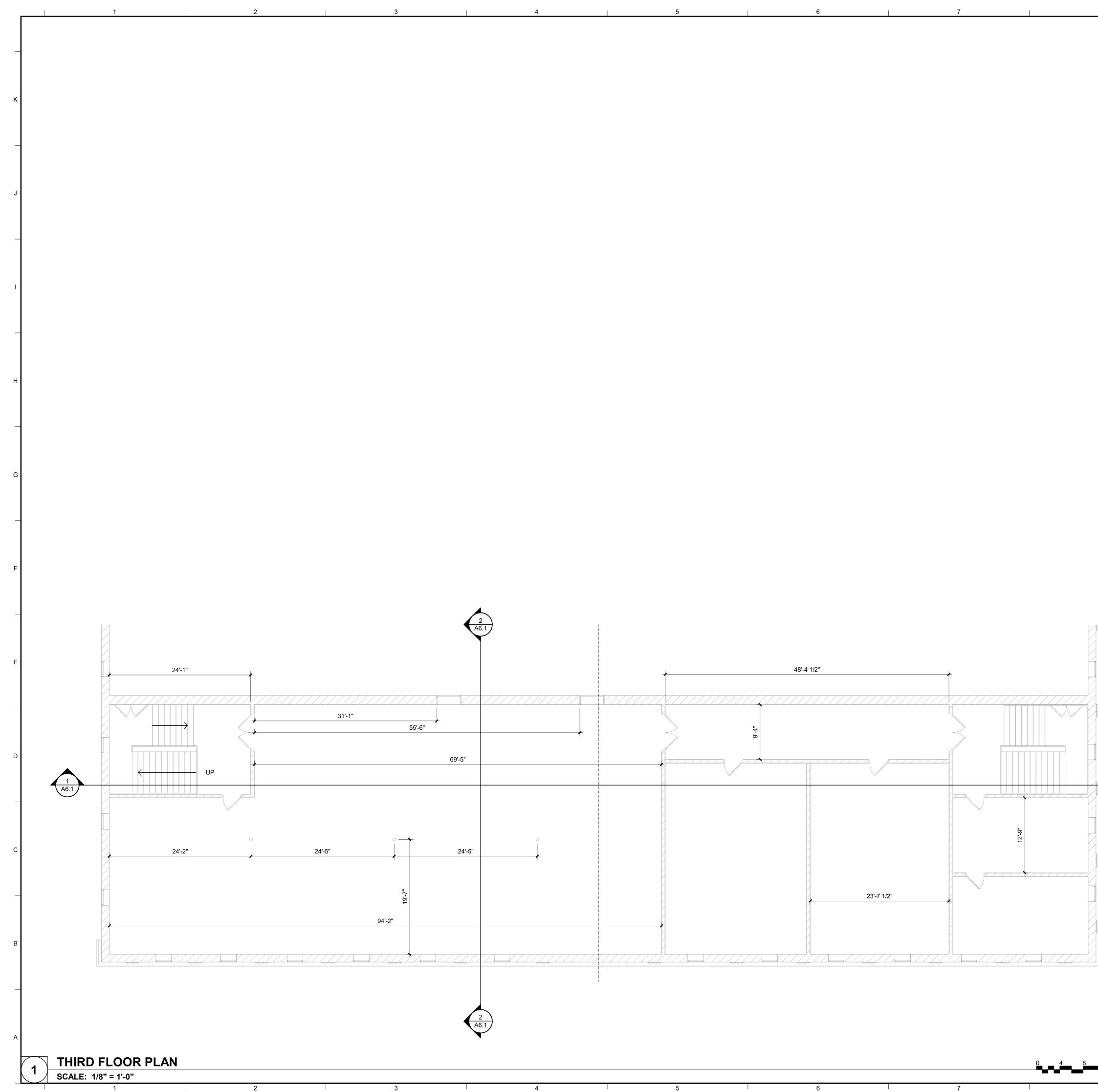
SHEET NUMBER:

PROJECT NO.:



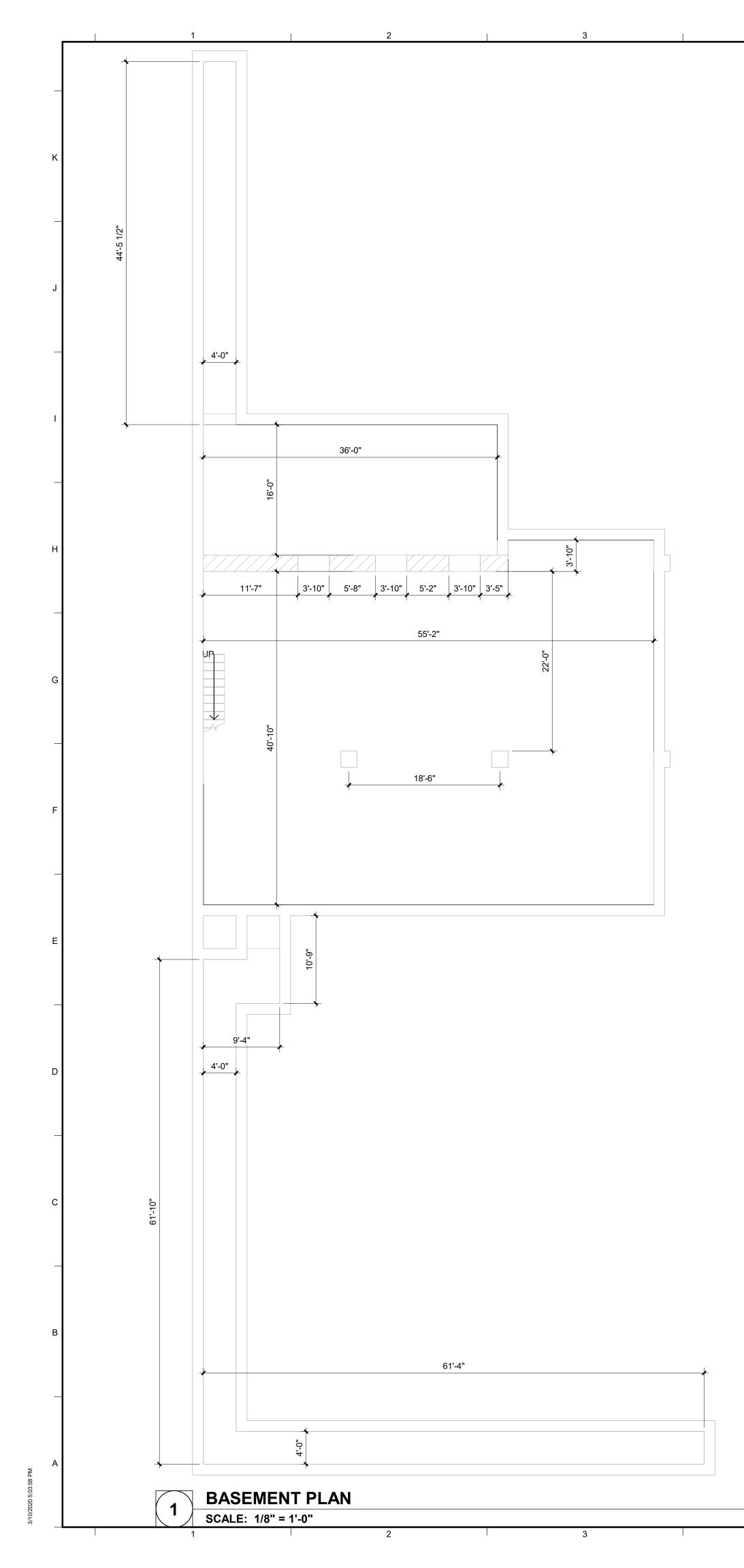
1 A6.1

10



A6.1

| 9 10   |  |
|--|--|
| PLAN GENERAL NOTES   |  |
| A. REFER TO LIFE SAFETY AND PARTITIONS FOR LOCATION OF RATED PARTITIONS,   |  |
| SEPARATION INFORMATION, AND PARTITION TYPES. ALL INTERIOR PARTITIONS<br>ARE TYPE 1 UNLESS OTHERWISE NOTED OR SHOWN.  |  |
| B. ALL DIMENSIONS ARE TO FACE OF STUD, CMU AND/OR CONCRETE UNLESS<br>NOTED OTHERWISE.  |  |
| C. ALL WOOD IN CONTACT WITH CONCRETE SHALL BE PRESSURE TREATED.  |  |
| D. ALL NEW WORK SHALL BE PLUMB TRUE, AND LEVEL UNLESS OTHERWISE NOTED.   |  |
| E. EXTEND FIRE RESISTANT CONSTRUCTION TO STRUCTURE ABOVE. EXTEND<br>PARTITIONS AROUND EQUIPMENT, CABINETS, AND OTHER ITEMS THAT<br>PENETRATE THESE PARTITIONS AND FILL VOIDS IN PARTITIONS ABOVE CEILING | Farnsworth   |
| TO MAINTAIN DESIGNATED FIRE RESISTANCE. SEE LIFE SAFETY SHEET(S) FOR<br>FURTHER FIRE AND SMOKE RESISTANCE INFORMATION.   | GROUP  |
| F. <b>DELETE IF NOT RELEVANT</b> DISSIMILAR FLOOR MATERIALS SHALL MEET UNDER<br>CENTER OF DOOR LEAF  | 100 WALNUT STREET, SUITE 200                                   |
| G. REFER TO STRUCTURAL DRAWINGS FOR FRAMING INFORMATION AND FRAMING  | PEORIA, ILLINOIS 61602<br>(309) 689-9888 / info@f-w.com        |
| DIMENSIONS.<br>H. <b>DELETE IF NOT RELEVANT</b> ALL APPLIANCES ARE TO BE PROVIDED AND  |  |
| INSTALLED BY GENERAL CONTRACTOR, UNLESS OTHERWISE NOTED OR SHOWN.  | www.f-w.com<br>Engineers   Architects   Surveyors   Scientists |
| I. <b>DELETE IF NOT RELEVANT</b> VERIFY ALL APPLIANCE DIMENSIONS PRIOR TO FINAL MILLWORK CONSTRUCTION.   | ISSUE:   |
| J. <b>DELETE IF NOT RELEVANT</b> FURNITURE IS SHOWN FOR REFERENCE ONLY AND IS NOT IN CONTRACT.   | <u># DATE:</u> <u>DESCRIPTION:</u>                             |
|  |  |
|  | _  |
| KEYNOTES (BY DIVISION) ##  | _  |
|  |  |
|  |  |
|  |  |
|  |  |
|  |  |
|  |  |
|  |  |
|  |  |
|  |  |
|  |  |
|  |  |
|  |  |
|  |  |
|  |  |
|  |  |
|  |  |
|  | Project Status<br>NOT FOR CONSTRUCTION                         |
|  |  |
|  | PROJECT:   |
|  | Owner  |
|  |  |
|  | The Armory   |
|  | , , , , , , , , , , , , , , , , , , ,                          |
|  |  |
|  |  |
|  |  |
|  | 523 NE Adams Street  |
|  | Peoria, IL 61603   |
|  | DATE: 03/13/2020   |
|  | DESIGNED: DRD  |
|  | DRAWN: TAW   |
|  | REVIEWED: DRD  |
|  |  |
|  | SHEET TITLE:   |
|  | THIRD FLOOR PLAN   |
|  |  |
|  |  |
|  |  |
|  | SHEET NUMBER:  |
|  |  |
|  | A1.3   |
| AN   |  |
| DRTH   |  |
| 9 10   | PROJECT NO.: 0191762.00  |



6

| Farnsworth   |
|--|
| 100 WALNUT STREET, SUITE 200<br>PEORIA, ILLINOIS 61602<br>(309) 689-9888 / info@f-w.com          |
| www.f-w.com<br>Engineers   Architects   Surveyors   Scientists<br>ISSUE:<br># DATE: DESCRIPTION: |
|  |
|  |
|  |
|  |
|  |
|  |
|  |
|  |
| Project Status<br>NOT FOR CONSTRUCTION   |
| PROJECT:<br>Owner  |
| The Armory   |
|  |
| 523 NE Adams Street<br>Peoria, IL 61603  |
| DATE: 03/13/2020   |
| DESIGNED: DRD  |
|  |
| REVIEWED: DRD  |
| SHEET TITLE:   |
| BASEMENT PLAN  |
|  |
|  |
| SHEET NUMBER:  |
|  |

| DATE:     | 03/13/2020 |
|-----------|------------|
| DESIGNED: | DRD        |
| DRAWN:    | TAW        |
| REVIEWED: | DRD        |

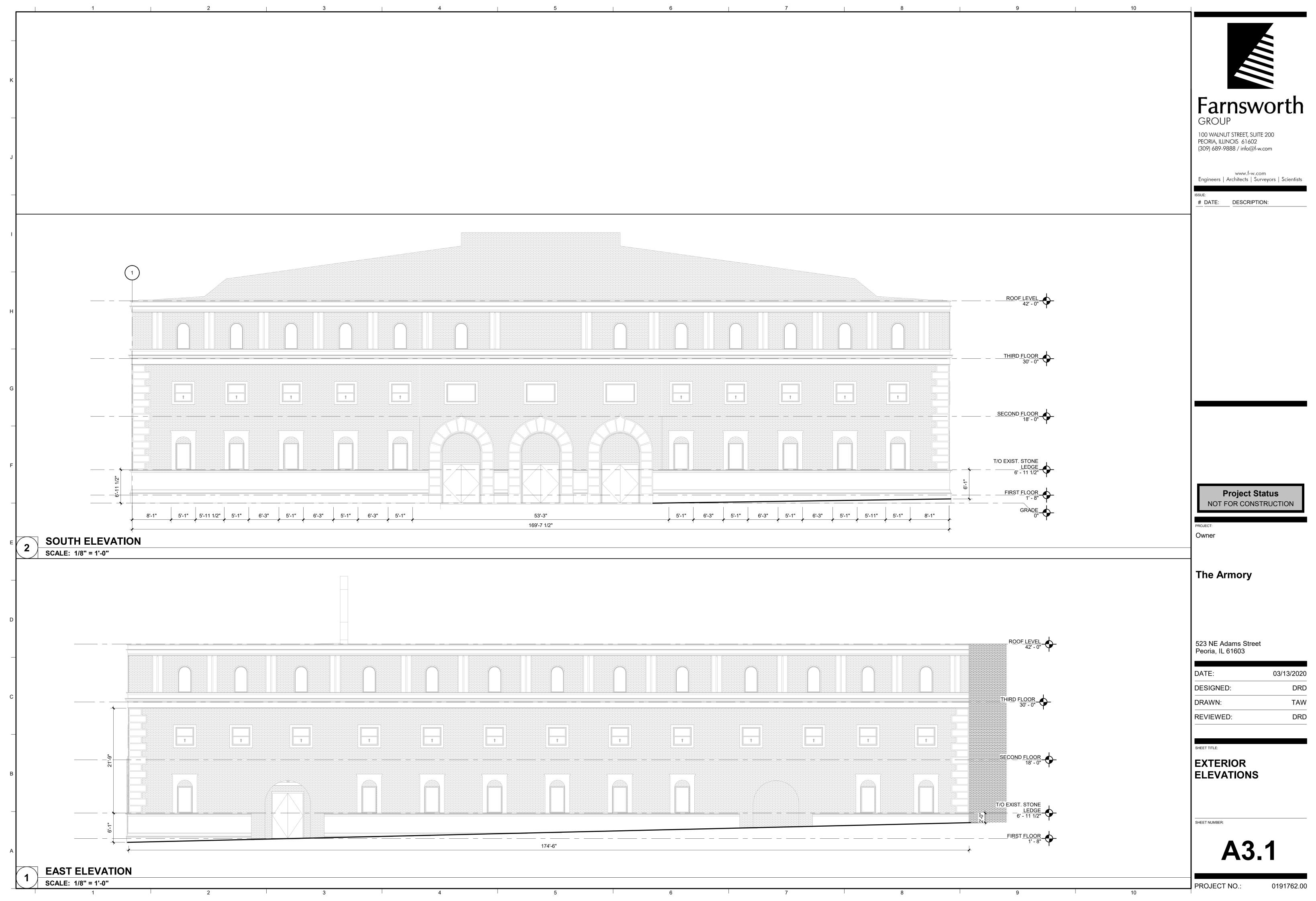
A1.4

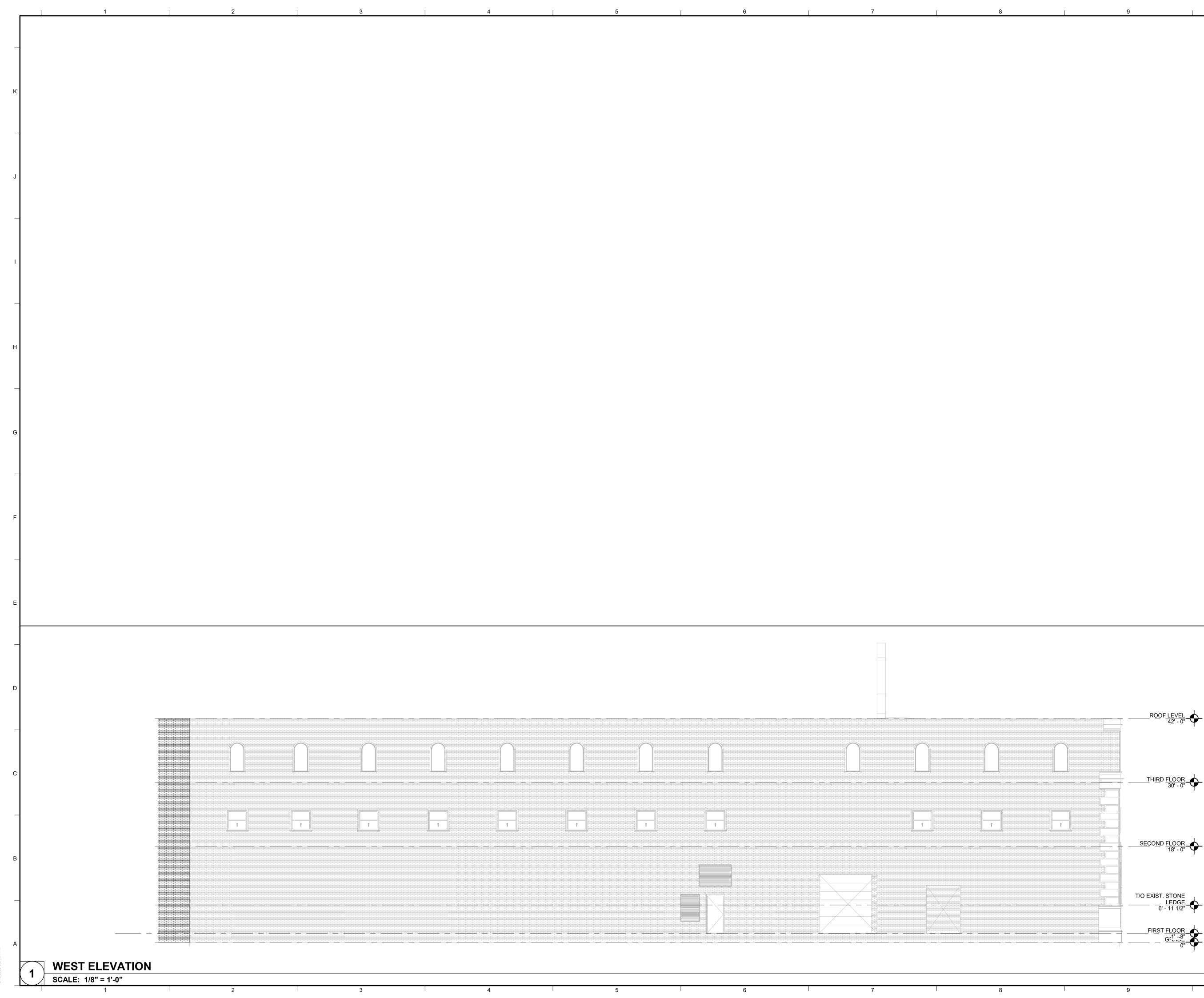
10

9

PROJECT NO.:

0191762.00





| 10 |  |
|----|--|
|    | <image/> <section-header><section-header><section-header><section-header><text><text><text></text></text></text></section-header></section-header></section-header></section-header> |
|    |  |
|    | Project Status<br>NOT FOR CONSTRUCTIONPROJECT:OwnerThe Armory  |
|    | 523 NE Adams Street<br>Peoria, IL 61603<br>DATE: 03/13/2020<br>DESIGNED: DRD<br>DRAWN: TAW<br>REVIEWED: DRD  |
|    | SHEET TITLE:<br>EXTERIOR<br>ELEVATIONS   |
| 10 | SHEET NUMBER:<br><b>A3.2</b><br>PROJECT NO.: 0191762.00  |
| IU |  |

