# S n S Priest Dr Tempe, AZ

Built Out

FORMER URGENT CARE FOR SUBLEASE



D 480.522.2813 M 602.809.6570 ebutler@cpiaz.com **Phill Tomlinson** 

D 480.522.2800 M 480.330.8897 ptomlinson@cpiaz.com



## PROPERTY OVERVIEW

- Single-Tenant 2,725 SF Fully Built Out Urgent Care For Sublease
- MRI & CT Built-in Space
- Built in 2020
- 6.59/1,000 Parking Ratio

# Urgent Care Space in the Heart of South Tempe, AZ

- Building and Monument Signage Available
- S Priest Dr Frontage
- Easy Access to W Elliot Rd
   & I-10 Freeway Full Diamond
   Interchange



various sources. We have no reason to doubt its accuracy however, J & J Commercial Properties, Inc. has not verified such information and makes no guarantee, warranty or representation about such information. The prospective buyer or lessee should independently verify all dimensions specifications, floor plans, and all information prior to the lease or purchase of the property. All offerings are subject to prior sale, lease, or withdrawal from the market without prior notice.

**3000** S Priest Dr Tempe, AZ

#### **Exclusive Listing Agents:**

**Eric Butler** 

D 480.522.2813 M 602.809.6570 ebutler@cpiaz.com **Phill Tomlinson** 


D 480.522.2800 M 480.330.8897 ptomlinson@cpiaz.com



#### COMMERCIAL PROPERTIES INC.

Locally Owned. Globally Connected.

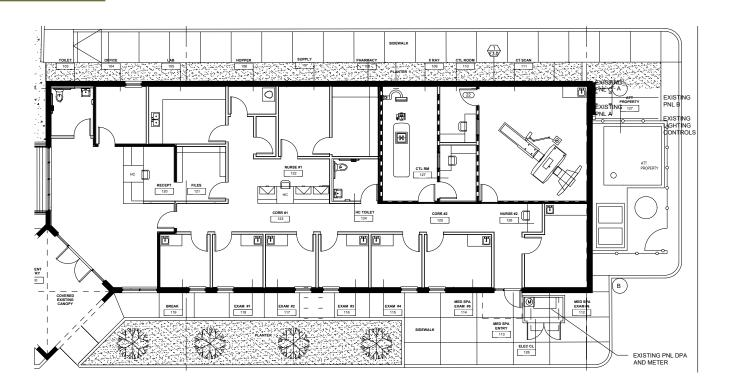
TEMPE: 2323 W. University Drive, Tempe, AZ 85281 | 480.966.2301 SCOTISDALE: 8777 N. Gainey Center Dr., Suite 245, Scottsdale, AZ 85258 | www.cpiaz.com



## FLOOR PLAN

### 2,725 SF | Contact Agent For Lease Rate

- Fully Built Out Urgent Care as of 2020
- MRI & CT Built in Space



The information contained herein has been obtained from various sources. We have no reason to doubt its accuracy; however, J. & J. Commercial Properties, Inc. has not verified such information and makes no guarantee, warranty or representation about such information. The prospective buyer or lessee should independently verify all dimensions, specifications, floor plans, and all information prior to the lease or purchase of the property. All offerings are subject to prior sale, lease, or withdrawal from the market without.

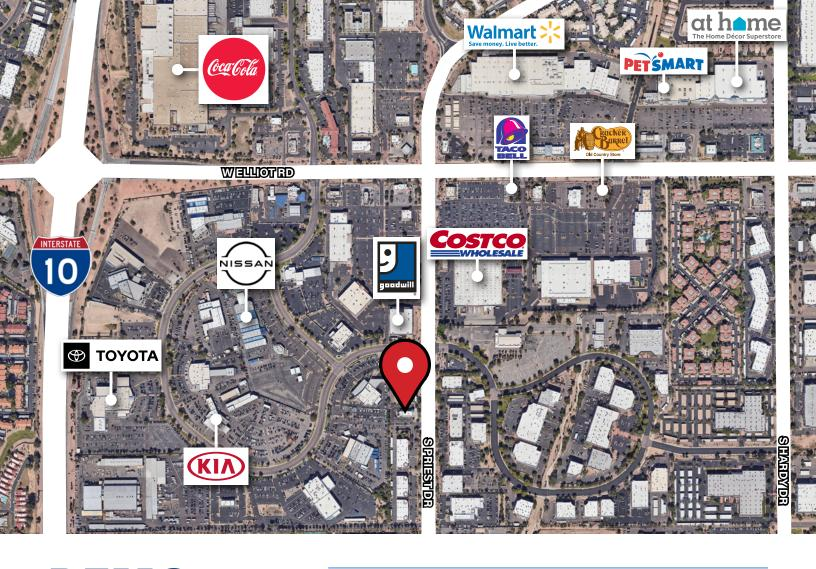
8000 S Priest Dr Tempe, AZ

#### **Exclusive Listing Agents:**

**Eric Butler**D 480.522.2813
M 602.809.6570
ebutler@cpiaz.com

Phill Tomlinson
D 480.522.2800
M 480.330.8897
ptomlinson@cpiaz.com





### DEMO-GRAPHICS 5-Mile Radius (2024)

Take Advantage of This Amazing South Tempe, AZ Location!



262,276

Population



106,178

Households



\$72,098
Median HH Income



B

3.8% Unemployment Rate



**48%**Bach. Degree or Higher

8000 S Priest Dr Tempe, AZ



COMMERCIAL PROPERTIES INC.