





47,730 SF MULTI-BUILDING, MIXED-USE INDUSTRIAL FACILITY ON 6.55 AC FOR SALE OR LEASE



47,730 SF

TOTAL BUILDING SF

17,200 SF

TOTAL OFFICE SF

30,530 SF

TOTAL WAREHOUSE SF

6.55 AC

TOTAL SITE SIZE

\$4.75/SF

LEASE RATE

\$2,800,000

SALE PRICE

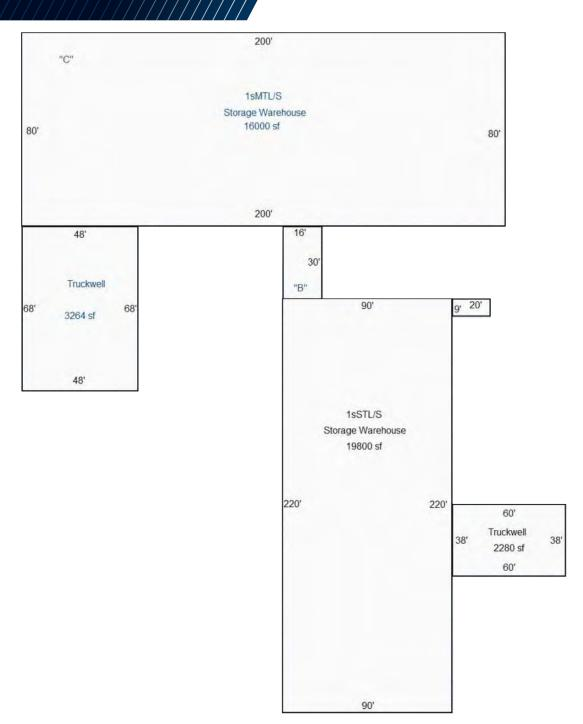
COMMENTS

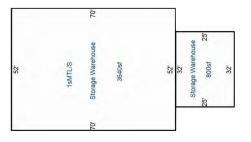
- Great manufacturing facility with heavy power and air lines
- Multiple dock and drive-in doors throughout the facility
- Additional land for expansion
- Gated driveway
- Easy access to Route 10 & Route 303
- 3,600 SF out building with two oversized drive-in doors

PROPERY SPECIFICATIONS

CONSTRUCTION:	Concrete/Metal
ROOF:	Flat
LIGHTING:	LED
HEAT:	Gas/Radiant Tube
A/C:	Rooftop/Office
SPRINKLER	100% Wet
CEILING HEIGHT:	16'-25'
DOCKS:	Seven (7)
DRIVE-IN DOORS:	Three (3) 13'x9'
POWER:	Meter A: 200A, 120/208V Meter B: 400A, 120/208V 3-phase Meter C: 200A, 120/208V 3-phase Pump Meter: 400A, 120/208V CT Meter: 1200A, switch. 120/208V 3-phase, 400amp disconnect and 800amp disconnect, 277/480V 3-phase

SITE **PLAN**











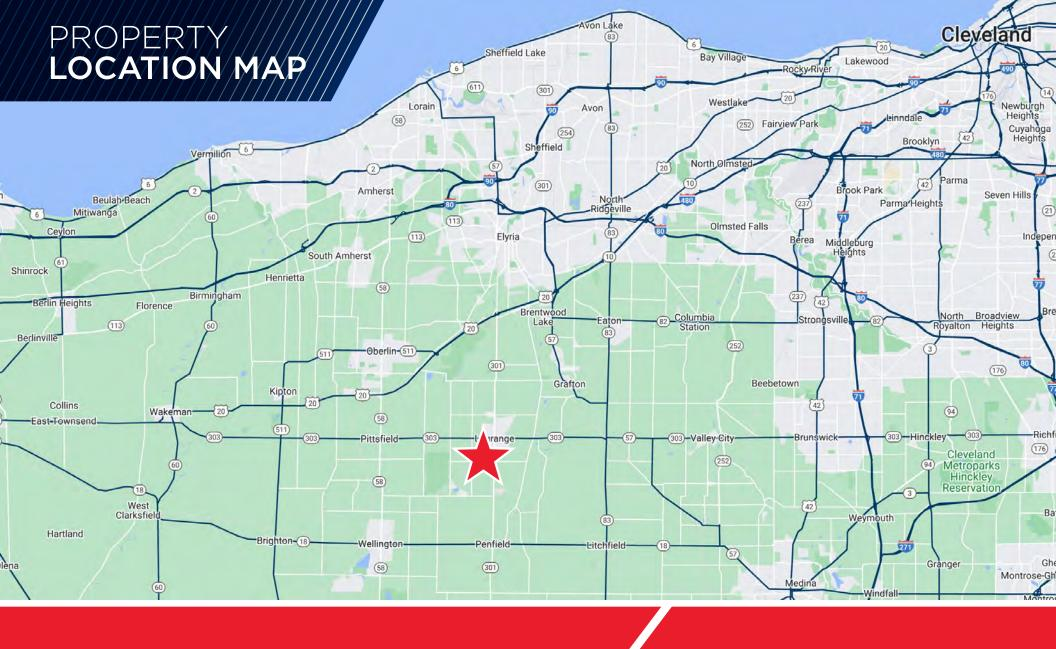












Easy access to Route 10 & Route 303



