
INDUSTRIAL SPACE FOR LEASE

2640 YOSEMITE BOULEVARD MODESTO, CA



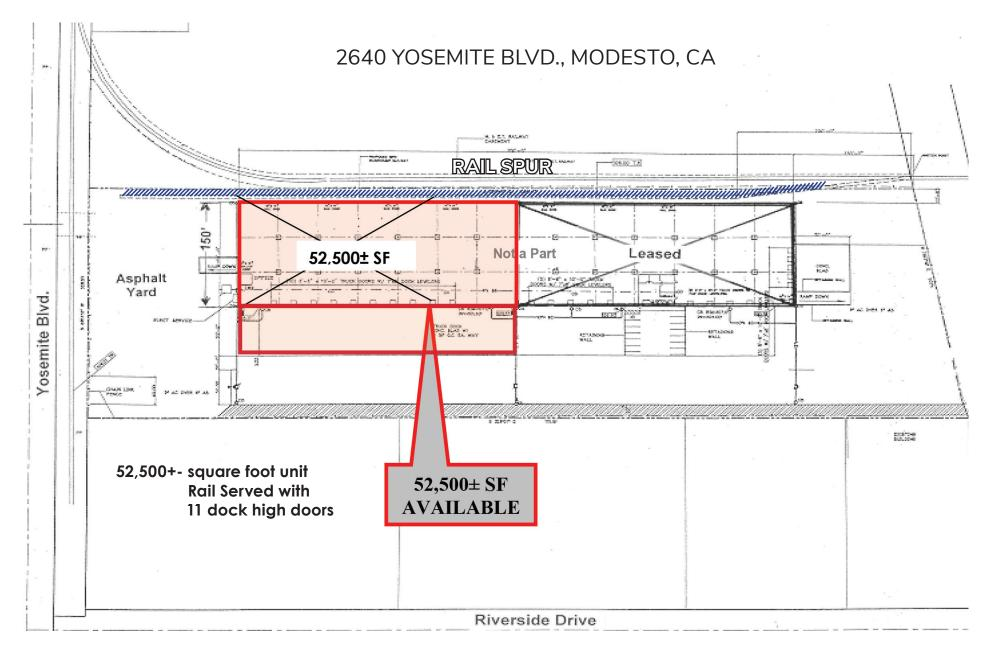
52,500+- SQUARE FOOT UNIT SITUATED ON AN 8+- ACRE PARCEL 11 DOCK HIGH DOORS AND LARGE FENCED YARD RAIL SERVED BY M&ET SHORT LINE RAILROAD LOCATED IN THE BEARD INDUSTRIAL DISTRICT

5



CONTACT: Mark J. Reckers BRE #00938704 mreckers@lee-associates.com C 209.471.4884 O 209.983.1111

SITE PLAN



All information furnished regarding property for sale, rental or financing is from sources deemed reliable, but no warranty or representation is made to the accuracy thereof and same is submitted to errors, omissions, change of price, rental or other conditions prior to sale, lease or financing or withdrawal without notice. No liability of any kind is to be imposed on the broker herein.

PROPERTY FEATURES:

OFFICE SF:		1,543± SF
DOORS :		
	Dock High:	Eleven (11) more possible
	Grade Level:	One (1) 14' X 14'
	Rail Doors:	Four (4)
POWER :		200 amps, 277/480 v, 3 phas
SPRINKLERS :		Yes
CLEAR HEIGHT :		22'± minimum
TRAILER PARKING :		Up to 30 spots
CONSTRUCTION:		
CONST	FRUCTION:	Concrete Tilt Up

COMMENTS:

- Rail served by Modesto and Empire Traction Company short line railroad (M&ET). Providing service to both UP and BNSF carriers.
- Designed to provide excellent Rail to Dock loading
- All doors have Pit Levelers
- Excellent visibility on Yosemite Blvd.
- Located in Beard Industrial District
- Column spacing 50' x 50'
- Entire 105,000± square foot building on 8± acre may be available



CONTACT: Mark J. Reckers BRE #00938704 mreckers@lee-associates.com D 209.983.6838



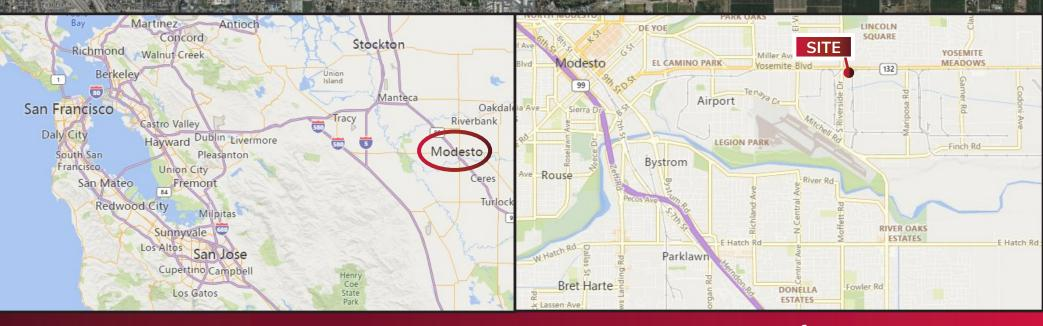


in

All information furnished regarding property for sale, rental or financing is from sources deemed reliable, but no warranty or representation is made to the accuracy thereof and same is submitted to errors, omissions, change of price, rental or other conditions prior to sale, lease or financing or withdrawal without notice. No liability of any kind is to be imposed on the broker herein.

BEARD INDUSTRIAL DISTRICT





241 Frank West Circle, Suite 300 | Stockton, CA 95206 | 209-983-1111 | lee-associates.com/centralvalley

in