2000 - 2160 GRAND RIVER ANNEX BRIGHTON, MICHIGAN



OFFICE FOR LEASE 1,248 – 5,788 Square Feet Available



PROPERTY FEATURES

- 1,248 5,788 square feet available
- Move in ready office and retail opportunities
- Various layouts and sizes available
- Building and main road monument signage available
- Neighborhood Service District Zoning
- Great location in a well-maintained office park on Grand River Avenue
- Lease Rate: \$18.00/sq. ft. MG

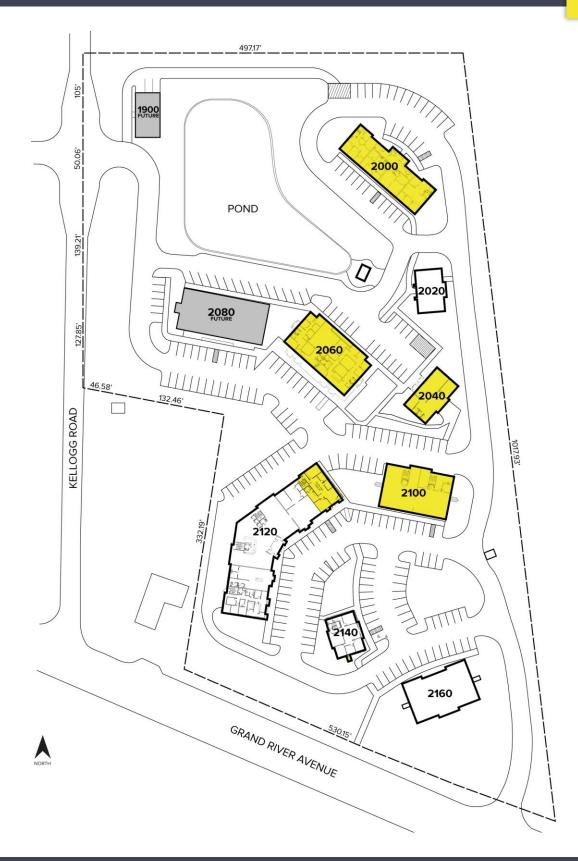


For more information, please contact:

JASON STOUGH (248) 948 4180 jstough@signatureassociates.com SIGNATURE ASSOCIATES

Office For Lease

Site Plan



For more information, please contact:

JASON STOUGH (248) 948 4180 jstough@signatureassociates.com

SIGNATURE ASSOCIATES One Towne Square, Suite 1200

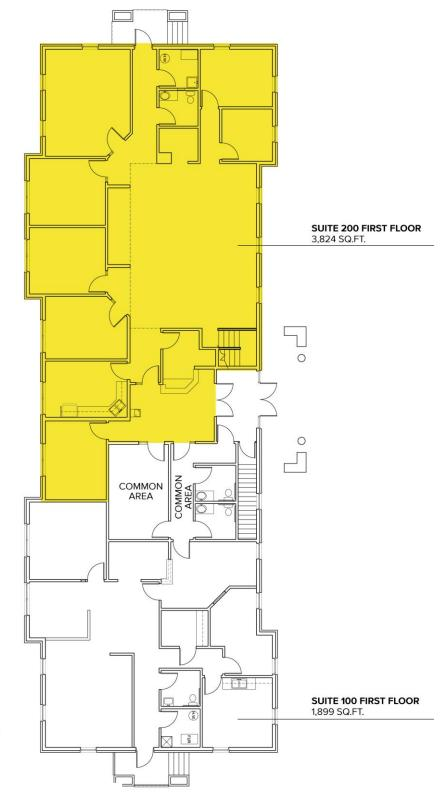
Southfield, MI 48076 www.signatureassociates.com

Office For Lease

1,248 – 5,788 Square Feet AVAILABLE

Floor Plan – 2000 Grand River Annex

First Floor



For more information, please contact:

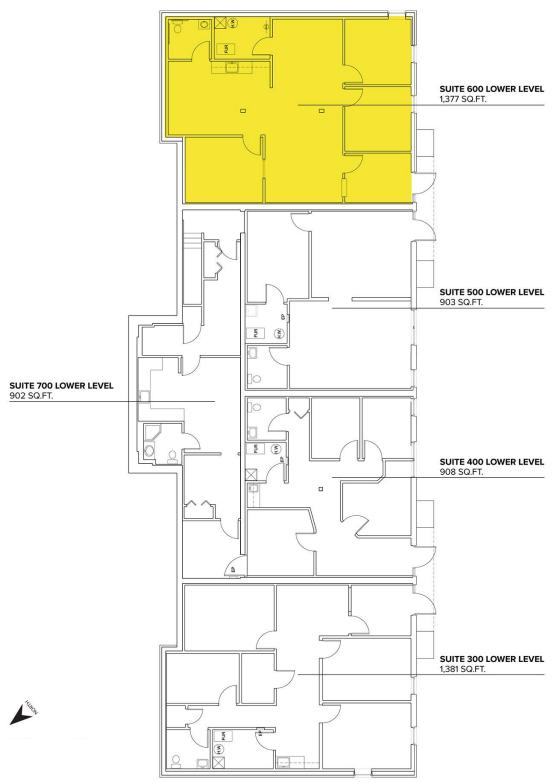
JASON STOUGH (248) 948 4180 jstough@signatureassociates.com

SIGNATURE ASSOCIATES

Office For Lease

1,248 – 5,788 Square Feet AVAILABLE

Floor Plan – 2000 Grand River Annex Lower Level



For more information, please contact:

JASON STOUGH (248) 948 4180 jstough@signatureassociates.com

SIGNATURE ASSOCIATES

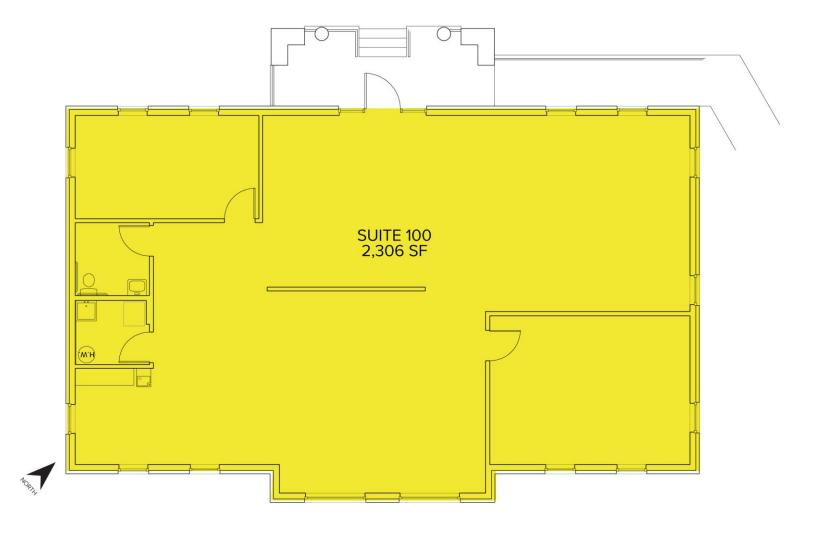
2000 - 2160 Grand River Annex — Brighton, Michigan Office For Lease

1,248 – 5,788 Square Feet AVAILABLE

Floor Plan – 2040 Grand River Annex

FIRST FLOOR AS-BUILT FLOOR PLAN

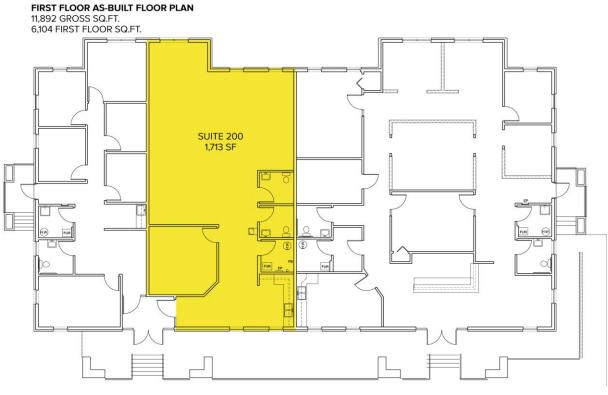
4,550 GROSS SQ.FT. 2,306 FIRST FLOOR SQ.FT.



Office For Lease

1,248 – 5,788 Square Feet AVAILABLE

Floor Plan – 2060 Grand River Annex



LOWER LEVEL AS-BUILT FLOOR PLAN

11.892 GROSS SQ.FT.
5,788 LOWER LEVEL SQ.FT. (1,263 - 5,788 SQ.FT. AVAILABLE)

SUITE 800
1,248 SF

SUITE 600
1,627 SF



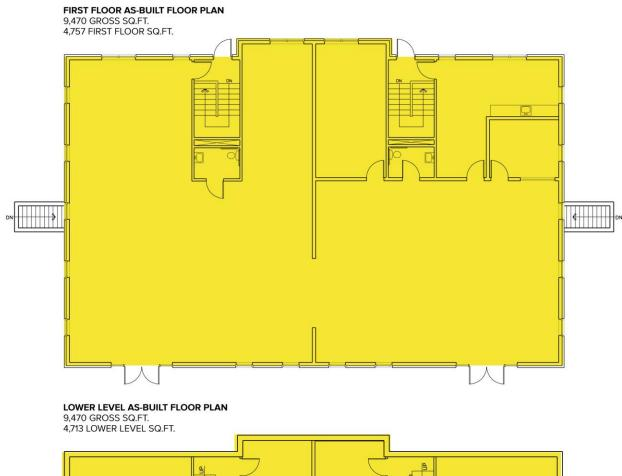
For more information, please contact:

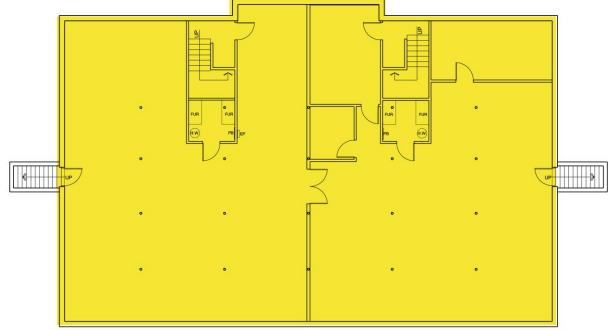
JASON STOUGH (248) 948 4180 jstough@signatureassociates.com SIGNATURE ASSOCIATES

Office For Lease

1,248 – 5,788 Square Feet AVAILABLE

Floor Plan – 2100 Grand River Annex



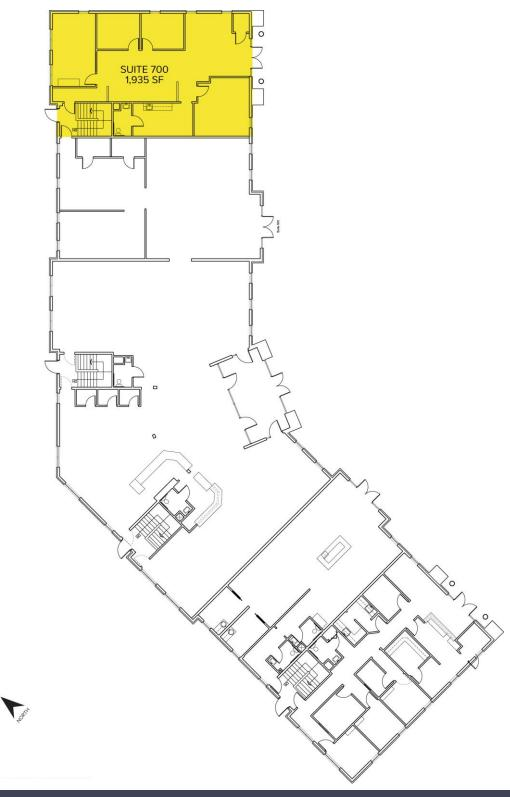


For more information, please contact:

JASON STOUGH (248) 948 4180 jstough@signatureassociates.com

SIGNATURE ASSOCIATES

Floor Plan - 2120 Grand River Annex



For more information, please contact:

JASON STOUGH (248) 948 4180 jstough@signatureassociates.com SIGNATURE ASSOCIATES One Towne Square, Suite 1200 Southfield, MI 48076

www.signatureassociates.com

2000 - 2160 Grand River Annex — Brighton, Michigan Office For Lease

1,248 – 5,788 Square Feet AVAILABLE

Aerial

