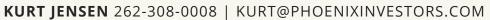


FOR SALE1,110,759 SF248 TUPPERWARE RDHEMINGWAY, SC





PHOENIX Investors

Opportunity. Execution. Value Creation.

This document has been prepared by Phoenix Investors for advertising and general information only. Phoenix Investors makes no guarantees, representations, or warranties of any kind, expressed or implied, regarding the information including, but not limited to, warranties of content, accuracy, and reliability.

PROPERTY HIGHLIGHTS



FULLY AIR CONDITIONED


MULTIPLE RAIL



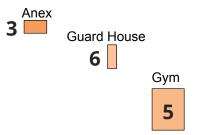
25 MVA POWER

PROPERTY DETAILS 248 TUPPERWARE RD | HEMINGWAY, SC

BUILDING SIZE	1,110,759 SF	
DOCK DOORS	40	
DRIVE-IN DOORS	4	
CRANES	Various Sizes	
CLEAR HEIGHT	32'	
FLOORS	8" Reinforced Concrete	
YEAR BUILT	1976	
FIRE SUPPRESSION	Wet	
POWER	25 MVA	
PARKING	400 Auto Spaces	
LAND AREA	137 Acres	
ZONING	Heavy Industrial	
PARCEL ID	45-453-003 45-453-003.001 45-453-109 45-453-110	
RAIL ACCESS	Rail Spur via CSXT with Multiple Rail Doors	
ADDITIONAL FEATURES	Chillers, Cooling Towers, Existing Compressors, Boilers, Pellet Silos, & Clean Lab Space	



FLOOR PLAN		
248 TUPPERWARE RD HEMINGWAY, SC		



NUMBER	SPACE DESIGNATION	AREA
1	MAIN WAREHOUSE	980,099 SF
2	SECOND FLOOR OFFICE	88,200 SF
3	ANCILLARY STORAGE	25,520 SF
4	GARAGE	2,960 SF
5	REC. AREAS	13,680 SF
6	GUARD HOUSE	300 SF
TOTAL		1,110,759 SF

