

## PROPERTY SUMMARY



### OFFERING SUMMARY

| SALE PRICE:    | \$2,600,000      |
|----------------|------------------|
| NOI:           | \$175,752        |
| CAP:           | 6.76%            |
| BUILDING SIZE: | 24,000 SF        |
| LOT SIZE:      | 5.05 Acres       |
| YEAR BUILT:    | 2004             |
| VIDEO:         | <u>View Here</u> |
|                |                  |

#### **PROPERTY OVERVIEW**

SVN Summit Commercial Real Estate Advisors is proud to exclusively present a remarkable opportunity for investors in the form of a Net Leased Single Tenant Industrial Investment. The property, located at 1645 Industrial Pkwy S, promises stable cash flow and minimal landlord responsibilities. What sets it apart from other single-tenant investments is its innate value-add component, which can be leveraged by astute investors. The current tenant, Master Distribution (An AFC Industries Co.), has been occupying the premises since 2010 and has recently signed a 3-year lease for additional warehouse space on the North Side of the Brunswick Industrial Parkway, indicating their long-term commitment to the location. In 2022, Master Distribution approached the ownership with a proposal to expand the current 24,000 SF building by an additional 18,000 SF, bringing the total lease to 42,000 SF. Site planning and drawings for the expansion have already been completed, providing prospective buyers with an opportunity to enhance the value and NOI of their initial

TYLER ROBIN

JERRY FIUME, SIOR, CCIM\*

C: 330.591.7974 tyler.robin@svn.com

## PROPERTY HIGHLIGHTS




- 9 Year Corporate Backed Lease.
- The tenant has been at the location since 2010.
- Approximately three acres of highly valued industrial land are available for expansion.
- The Parking lot was resealed and striped in September 2023
- The site can easily support a 36,000 SF expansion, to bring total square footage to 60,00 SF in the future.
- High-demand Industrial location, thanks to excellent highway access and pro-business city and county governments.
- The local industrial market consistently maintains extremely low vacancy rates year over year.
- The local industrial market has high barriers to entry with very few purchase opportunities year over year.
- A highly educated local workforce and a low crime environment support business growth and attraction to the area.

TYLER ROBIN

C: 330.591.7974 tyler.robin@svn.com JERRY FIUME, SIOR, CCIM\*

# LEASE ABSTRACT

| TENANT:                     | Master Distribution (AFC Industries) |
|-----------------------------|--------------------------------------|
| NOI:                        | \$175,752                            |
| LEASE: GURANTOR:            | Corporate                            |
| LEASE TYPE:                 | NNN                                  |
| LEASE EXPIRATION DATE:      | June 30, 2033                        |
| TERM REMAINING:             | 9 Years                              |
| OPTIONS:                    | One, 5-Year Extension                |
| RENTAL INCREASES:           | 2% Increases YOY                     |
| LEASE RATE PER SQUARE FOOT: | \$7.32                               |
| PROPERTY TAXES:             | Tenant's Responsibility              |
| INSURANCE:                  | Tenant's Responsibility              |
| COMMON AREA:                | Tenant's Responsibility              |
| REPAIRS & MAINTENANCE:      | Tenant's Responsibility              |
| UTILITIES:                  | Tenant's Responibility               |
| ROOF & STRUCTURE:           | Landlord's Responsibility            |
| HVAC UNIT REPLACEMENT:      | Landlord's Responsibility            |
| PARKING LOT REPAVEMENT:     | Landlord's Responsibility            |



TYLER ROBIN

JERRY FIUME, SIOR, CCIM\*

C: 330.591.7974 tyler.robin@svn.com

### **ABOUT THE TENANT**



#### TENANT DESCRIPTION

AFC Industries is a leading provider of supply chain management services that specializes in offering customized supply chain expertise, inventory management, and C-parts to Original Equipment Manufacturers (OEMs) within the Automotive and Defense sectors. Their services are exceptional and include Vendor Managed Inventory (VMI) programs, kitting, and customization. These services are designed to enable OEMs to focus on their core competencies, while they take care of all the necessary logistics. They provide tailored fulfillment solutions that cater to unique requirements, and their presence spans various locations in the US and Mexico. AFC Industries has a proven track record of success, as evidenced by our long-standing relationships with top customers. To learn more about their services, please visit www.afcind.com

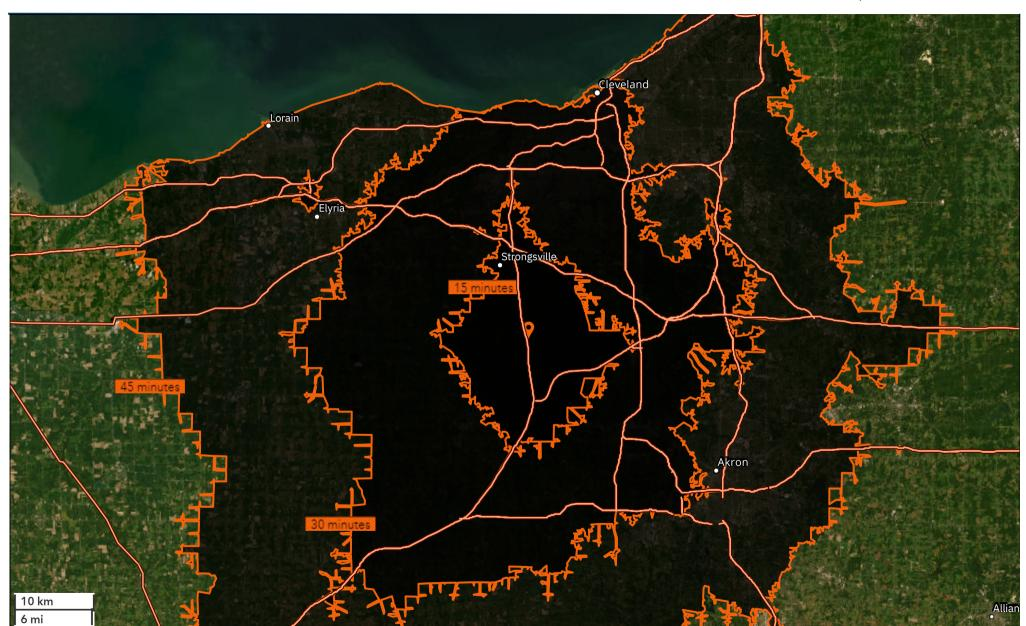
TYLER ROBIN JERRY FIUME, SIOR, CCIM\*

#### TENANT HIGHLIGHTS

- AFC Industries' annual sales were \$127,317,500 according to Dun & Bradstreet.
- AFC Industries has 5 corporate locations across the U.S. & Mexico.
- AFC Industries had 22 logistics locations across the U.S. as of 2021.
- As of August, 2023. AFC Industries completed its 12th acquisition in two years under the ownership of a California private equity firm Bertram Capital Management.
- AFC Industries has been in business since 1987 (37-years).
- AFC Industries ranked as the No. 9 Fastener Distributor and No. 34 Industrial Distributor on Modern Distribution Management's 2023 Top Distributors List.



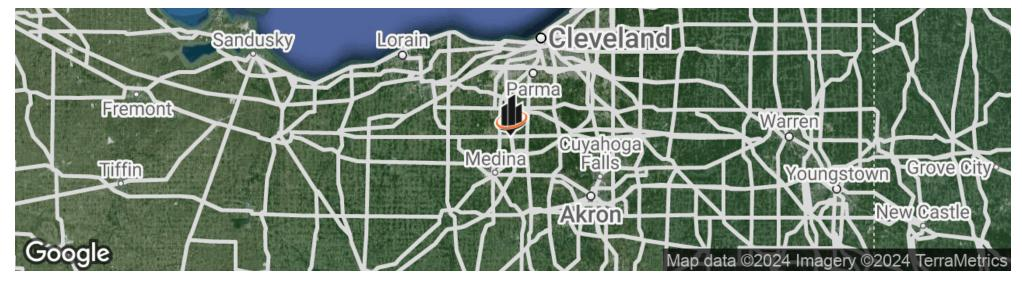
1645 Industrial Pkwy South, Brunswick, OH 44212



September 26, 2023

## **LOCATION MAP**





TYLER ROBIN

JERRY FIUME, SIOR, CCIM\*

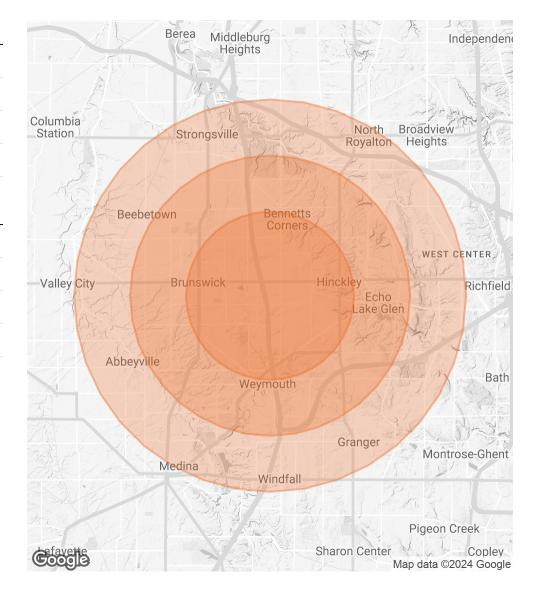
C: 330.591.7974 tyler.robin@svn.com

## **DEMOGRAPHICS MAP & REPORT**

| POPULATION           | 3 MILES | 5 MILES | 7 MILES |
|----------------------|---------|---------|---------|
| TOTAL POPULATION     | 32,754  | 75,031  | 127,202 |
| AVERAGE AGE          | 41.2    | 42.5    | 43.9    |
| AVERAGE AGE (MALE)   | 41.2    | 42.1    | 43.1    |
| AVERAGE AGE (FEMALE) | 41.3    | 43.0    | 45.0    |

| HOUSEHOLDS & INCOME | 3 MILES   | 5 MILES   | 7 MILES   |
|---------------------|-----------|-----------|-----------|
| TOTAL HOUSEHOLDS    | 13,083    | 29,911    | 54,320    |
| # OF PERSONS PER HH | 2.5       | 2.5       | 2.3       |
| AVERAGE HH INCOME   | \$86,965  | \$99,235  | \$96,554  |
| AVERAGE HOUSE VALUE | \$213,775 | \$231,668 | \$229,622 |

2020 American Community Survey (ACS)



TYLER ROBIN

JERRY FIUME, SIOR, CCIM\*

C: 330.591.7974 tyler.robin@svn.com