

PRESTON HOLLOW

VILLAGE

THE BRIGHT PLACE TO BE.



ABOUT PRESTON HOLLOW VILLAGE

Vibrant, walkable and inviting, Preston Hollow Village is here to put a new spin on the prestigious Preston Hollow neighborhood. Bringing together fresh dining, boutique retail, office space and contemporary apartments, Preston Hollow Village is the perfect place to get refreshed, get connected and get living.

PROJECT OVERVIEW

310,000

SQ. FT. OF CLASS A OFFICE SPACE

130,000

SQ. FT. OF RETAIL & RESTAURANT SPACE

42-ACRE

MIXED-USE DEVELOPMENT

1,200

RESIDENTIAL UNITS

300,000+

CARS PER DAY PASS DIGITAL BILLBOARD WITH SPACE FOR TENANT ADVERTISING


DESIGNED TO SHINE

Designed to be pedestrian-friendly, Preston Hollow Village is as much an urban community as it is a mixed-use retail development. Retail, restaurant and office tenants are all encouraged to establish their identity and add character to the Preston Hollow Village brand.





MEADOW PARK DR NORTH CENTRAL EXPRESS BLAIR RD WEEPING WILLOW DR GLEN LAKES DR NORTH CENTRAL EXPRESSWA



HIGHLY VISIBLE. EASILY ACCESSIBLE.

Located atop the retail promenade, the Class A offices at Preston Hollow Village offer stylish finishes, comprehensive amenities and spectacular views of the area.



TYPICAL FLOOR PLATE






















ON-SITE AMENITIES

RESTAURANTS

Modern Market
Blatt Beer and Table
Blue Sushi Sake Grill
Frost Gelato
Vertskebap
Pakpao
Matchbox

SERVICES

Trader Joe's Orange Theory Fitness Eighteen Eight Fine Men's Salon Tangerine Salon Unit Skin Studio Venetian Nail Spa



3 ACRE PARK

The park at Preston Hollow Village will boast a plethora of outdoor activities including a dog park, lawn games, children's garden, pavilion, and much more that will contribute to the creation of this beautifully crafted green space.

The park is designed by the renowned landscape architecture firm, James Burnett, who specializes in the development and transformation of meaningful spaces that challenge the conventional boundaries of landscape architecture. The firm is most recognized locally for their design and programming of Klyde Warren Park.

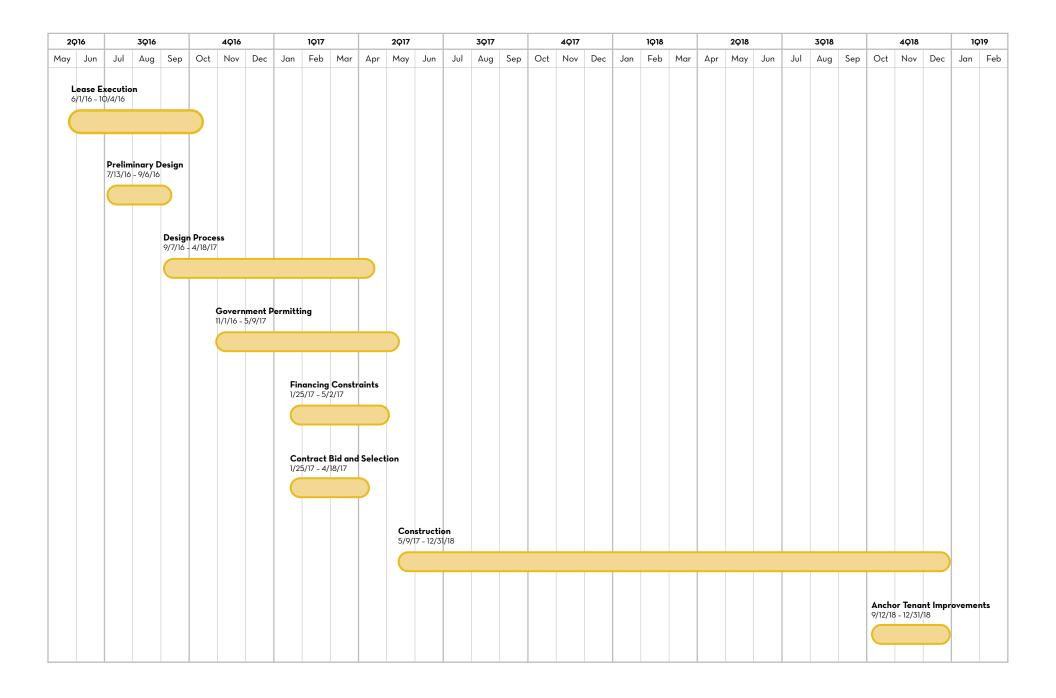









CONSTRUCTION SCHEDULE





FACT SHEET

BUILDING

Tower at Preston Hollow Village Located at the corner of Walnut Hill and 75

LANDLORD

The Kroenke Group and Provident Realty Advisors

LEASING COMPANY

Stream Realty Partners

Tim Terrell - 214.267.0406 tterrell@streamrealty.com

Sara Terry - 214.267.0454 sara.terry@streamrealty.com

ON-SITE PROPERTY MANAGEMENT

Lincoln Property Company

Whitney Taylor - 972.385.0125 wtaylor@lpc.com

Maggie Gilliam - 972.947.9150 ext. 1001 mgilliam@lpc.com

BUILDING AREA

250,000 RSF

FLOOR PLATES

Approximately 27,000 RSF

CEILING HEIGHT

10'0"

SECURITY

24-hour on-site security

ELEVATORS

Four passenger elevators One freight elevator

PARKING

5:1,000, covered



OFFICE LEASING:

TIM O. TERRELL tterrell@streamrealty.com

O 214 267 0406 M 214 632 2917

SARA TERRY sara.terry@streamrealty.com
O 214 267 O454 M 214 794 2640

7859 WALNUT HILL LN DALLAS, TEXAS 75230

WWW.PRESTONHOLLOWVILLAGE.COM





PRESTON HOLLOW

VILLAGE