Publix #0878 - Shoppes of Lithia

3461 Lithia Pinecrest Road Lithia, FL 33596 Lat 27.891, Long -82.242

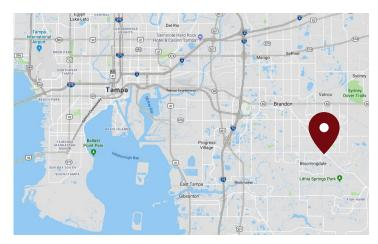
FOR LEASE



1,050 SF AVAILABLE

PROPERTY HIGHLIGHTS

- Publix-Anchored Center
- Located at the High-Traffic Signalized Intersection of Bloomingdale Avenue and Lithia Pinecrest Road
- 3.5 Miles North of Fishhawk Boulevard
- Five Miles South of Brandon Boulevard
- Seven Miles East of Interstate-75
- Seven Miles West of County Road 39
- Densely Populated Trade Area
- High-Income Area over \$115,000 in a One-Mile and Three-Mile Radius
- Combined Traffic Count: 51,114



DEMOGRAPHICS	1 Mile	3 Miles	5 Miles
Total Population	7,937	68,611	168,816
Daytime Population	8,742	50,861	134,706
Total Households	2,771	23,857	60,247
Avg. HH Income	\$130,605	\$126,593	\$114,760

Data provided by Placer Labs Inc. (www.placer.ai) & Esri

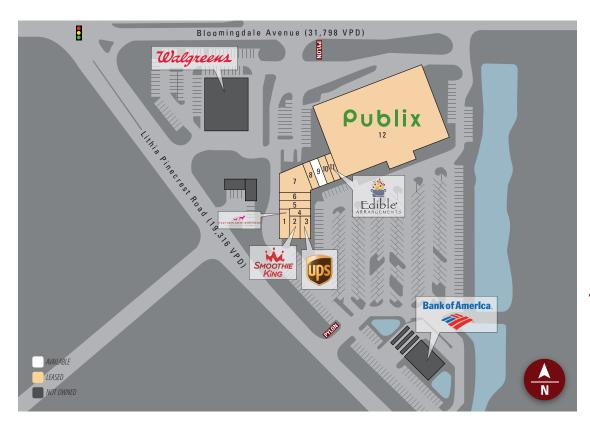
Sandra Woodworth

813.210.7509 | **swoodworth@crossmanco.com** 9950 Princess Palm Avenue, Suite 340, Tampa, FL



Publix #0878 - Shoppes of Lithia

3461 Lithia Pinecrest Road Lithia, FL 33596 Lat 27.891, Long -82.242



SITE PLAN

311212701			
Suite	Tenant	Size	
12	Publix	54,379	
1	Woof Gang Bakery & Grooming	1,400	
2	Smoothie King	1,250	
3	The UPS Store	1,250	
4	Beltone Hearing Aid Service	1,000	
5	Rosati's Pizza	1,540	
6	Fantastic Nails	1,726	
7	Liquor Splits	3,197	
8	Golden Bowl Chinese Restaurant	1,488	
9	AVAILABLE	1,050	
10	Bleu Salon	1,750	
11	Edible Arrangements	1,400	

TOTAL 71,430





Sandra Woodworth

813.210.7509 | **swoodworth@crossmanco.com** 9950 Princess Palm Avenue, Suite 340, Tampa, FL

Licensed Real Estate Broker. No warranty expressed or implied has been made to the accuracy of the information provided herein, no liability assumed for error or omission.



Publix #0878 - Shoppes of Lithia

3461 Lithia Pinecrest Road Lithia, FL 33596 Lat 27.891, Long -82.242

FOOT TRAFFIC OVERVIEW

EST. # OF CUSTOMERS ANNUALLY



117,400

EST. # OF VISITS ANNUALLY



988,300

AVG. VISITS / CUSTOMER



AVG. LENGTH-OF-STAY / VISIT



33 MIN

TOP 3 DAYS

Sunday Saturday Monday

OF VISITS 195,266 168,241 140.358

TOP 3 HOURS

OF VISITS

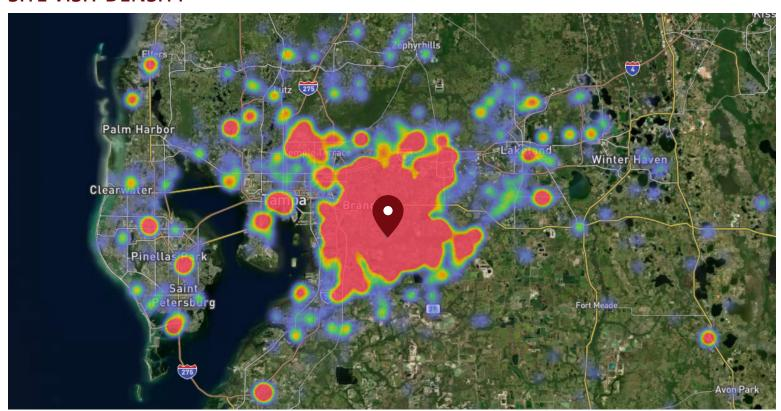


5-6 PM

153,177 148,311 144,095

Data provided by Placer Labs Inc. (www.placer.ai) April 1, 2022 - March 31, 2023

SITE VISIT DENSITY



Red, orange, and yellow colors represent the location of 60% of site visitors

Data provided by Placer Labs Inc. (www.placer.ai)

Crossman & Company

Sandra Woodworth

813.210.7509 | swoodworth@crossmanco.com 9950 Princess Palm Avenue, Suite 340, Tampa, FL

www.crossmanco.com