

FULLY RENOVATED PROPERTY WITH TURNKEY BUSINESS FOR SALE



ADDRESS: 600 E 5TH STREET, AZUSA, CA 91702

SALE PRICE

\$800,000

BUILDING SIZE

OFFERING SUMMARY

ADDRESS	600 E 5th Street Azusa CA 91702
BUILDING SF	1,000 SF
LAND SF	18,522 SF
APN	8612-020-191

FINANCIAL SUMMARY

PRICE	\$800,000
PRICE PSF	\$800.00

DEMOGRAPHICS	1 MILE	3 MILE	5 MILE
2024 Population 2024	31,574	140,515	306,136
Median HH Income 2024	\$84,417	\$91,821	\$93,784
Average HH Income	\$107,544	\$120,521	\$122,791

PROPERTY OVERVIEW

For sale is an amazing piece of property that features a turnkey business for sale. A fully permitted renovation has transformed this former Alta-Dena Dairy store into a cute neighborhood coffee shop and snack shack.

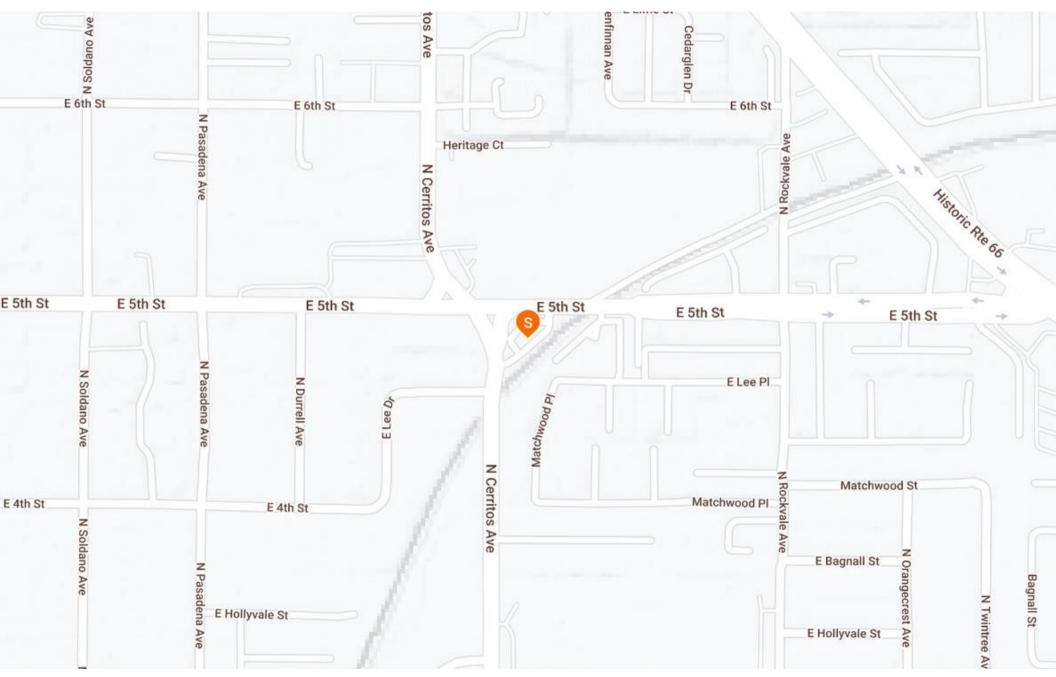
Surrounded by Charles H. Lee Elementary School, Azusa High School, and Slauson Park, this is a great location that serves the community. The drive-thru provides two points of sale, one in the interior and the other through the drive-thru.

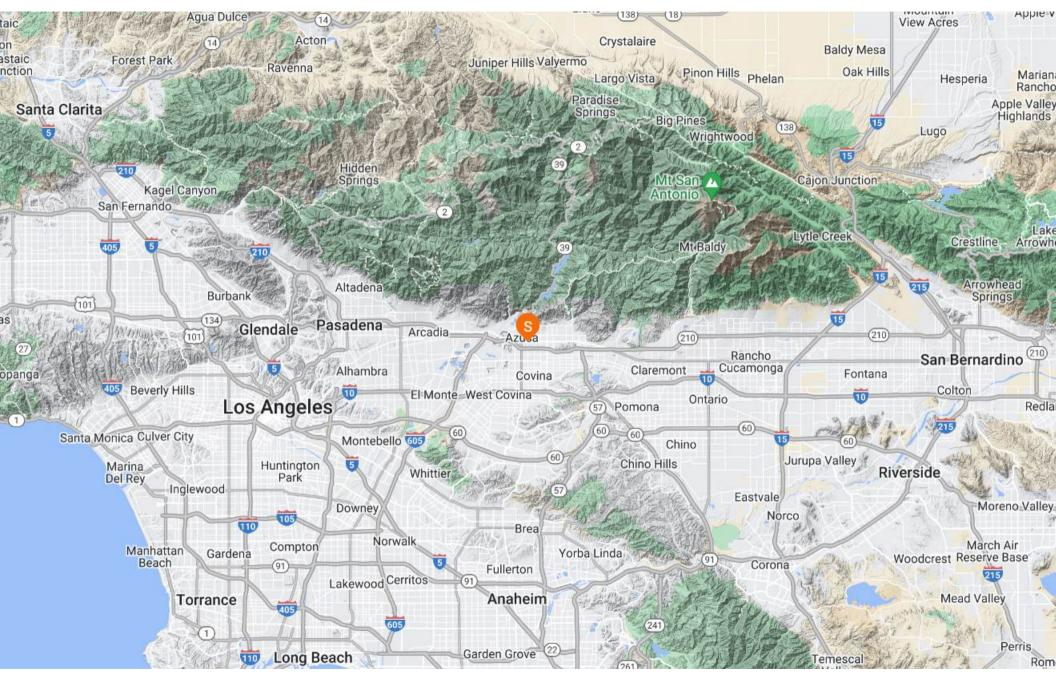
Located in an opportunity zone, there is the potential for tax credits and the deferral of tax gains. Potential buyers should consult a tax professional to see how they can take advantage of the opportunity.


The goodwill of the business, inventory, and equipment are all included in the sale.

Turn the lights on, clock in and start running a great business.










©2024 Coldwell Banker. All Rights Inserved, Coldwell Bankar, Brokerage Group LLC and franchised offices which are interested of Coldwell Banker Commercial logos are trademarks of Coldwell Banker Real Estate LLC. The Coldwell Banker® System is comprised of co owned and operated. The Coldwell Banker System fully supports the principles of the Equal Opportunity Act. **IALESIES**



















POPULATION	1 MILE	3 MILE	5 MILE	HOUSEHOLDS	1 MILE	3 MILE	5 MILE
2000 Population	29,193	132,452	296,728	2000 Total Housing	7,789	41,012	92,366
2010 Population	29,294	136,827	302,991	2010 Total Households	7,198	40,426	91,489
2024 Population	31,574	140,515	306,136	2024 Total Households	8,796	44,307	98,166
2029 Population	31,709	138,149	300,176	2029 Total Households	9,135	44,760	98,994
2024 African American	931	4,189	9,048	2024 Average Household Size	3.34	3.09	3.06
2024 American Indian	953	3,242	6,305	2000 Owner Occupied Housing	3,943	25,357	59,123
2024 Asian	4,149	19,407	50,307	2000 Renter Occupied Housing	3,617	14,575	31,020
2024 Hispanic	21,234	84,837	179,842	2024 Owner Occupied Housing	4,909	27,459	61,246
2024 Other Race	10,633	39,291	84,436	2024 Renter Occupied Housing	3,887	16,848	36,920
2024 White	8,443	44,566	92,728	2024 Vacant Housing	416	1,539	3,667
2024 Multiracial	6,429	29,616	62,856	2024 Total Housing	9,212	45,846	101,833
2024-2029: Population: Growth Rate	0.45%	-1.70%	-1.95%	2029 Owner Occupied Housing	5,126	28,107	62,419
				2029 Renter Occupied Housing	4,009	16,653	36,575
2024 HOUSEHOLD INCOME	1 MILE	3 MILE	5 MILE	2029 Vacant Housing	292	1,534	3,834
less than \$15,000	533	2,496	5,853				-
\$15,000-\$24,999	439	1,741	4,929	2029 Total Housing	9,427	46,294	102,828
\$25,000-\$34,999	590	2,253	5,050	2024-2029: Households: Growth Rate	3.80%	1.00%	0.85%
\$35,000-\$49,999	832	3,629	7,984				
\$50,000-\$74,999	1,453	7,326	14,645				
\$75,000-\$99,999	1,235	6,437	13,306				
\$100,000-\$149,999	1,877	9,091	19,770				
\$150,000-\$199,999	1,001	5,399	12,375				
\$200,000 or greater	836	5,934	14,253				
Median HH Income	\$84,417	\$91,821	\$93,784				
Average HH Income	\$107,544	\$120,521	\$122,791				

Source: esri

2024 POPULATION BY AGE	1 MILE	3 MILE	5 MILE	2029 POPULATION BY AGE	1 MILE	3 MILE	5 MILE
2024 Population Age 30-34	2,391	10,333	22,239	2029 Population Age 30-34	2,426	10,209	22,319
2024 Population Age 35-39	2,130	9,767	20,253	2029 Population Age 35-39	2,290	10,117	21,691
2024 Population Age 40-44	2,078	9,781	20,655	2029 Population Age 40-44	2,119	9,534	19,927
2024 Population Age 45-49	1,850	8,927	19,356	2029 Population Age 45-49	1,957	9,267	19,703
2024 Population Age 50-54	1,879	9,444	20,605	2029 Population Age 50-54	1,764	8,451	18,310
2024 Population Age 55-59	1,788	9,068	19,836	2029 Population Age 55-59	1,721	8,588	18,808
2024 Population Age 60-64	1,673	8,576	19,550	2029 Population Age 60-64	1,603	8,023	17,696
2024 Population Age 65-69	1,434	7,216	16,899	2029 Population Age 65-69	1,499	7,474	17,269
2024 Population Age 70-74	1,011	5,387	13,074	2029 Population Age 70-74	1,177	6,175	14,648
2024 Population Age 75-79	669	3,883	9,581	2029 Population Age 75-79	861	4,622	11,360
2024 Population Age 80-84	435	2,423	6,133	2029 Population Age 80-84	544	3,015	7,649
2024 Population Age 85+	435	2,445	6,611	2029 Population Age 85+	488	2,672	7,175
2024 Population Age 18+	25,165	112,603	247,242	2029 Population Age 18+	25,440	111,625	244,657
2024 Median Age	34	38	40	2029 Median Age	35	39	41
2024 INCOME BY AGE	1 MILE	3 MILE	5 MILE	2029 INCOME BY AGE	1 MILE	3 MILE	5 MILE
Median Household Income 25-34	\$86,403	\$90,637	\$93,443	Median Household Income 25-34	\$101,406	\$104,732	\$107,915
Average Household Income 25-34	\$108,029	\$115,084	\$118,413	Average Household Income 25-34	\$127,841	\$136,804	\$141,528
Median Household Income 35-44	\$101,831	\$109,675	\$113,332	Median Household Income 35-44	\$113,938	\$126,657	\$132,505
Average Household Income 35-44	\$126,025	\$140,876	\$144,415	Average Household Income 35-44	\$148,462	\$163,813	\$168,793
Median Household Income 45-54	\$101,569	\$112,471	\$118,032	Median Household Income 45-54	\$113,072	\$128,311	\$136,372
Average Household Income 45-54	\$124,351	\$143,947	\$150,263	Average Household Income 45-54	\$146,773	\$167,032	\$174,671
Median Household Income 55-64	\$91,733	\$100,469	\$104,514	Median Household Income 55-64	\$107,473	\$116,088	\$121,658
Average Household Income 55-64	\$114,347	\$128,737	\$134,686	Average Household Income 55-64	\$138,300	\$153,950	\$160,332
Median Household Income 65-74	\$62,590	\$72,830	\$75,067	Median Household Income 65-74	\$78,920	\$88,855	\$92,331
Average Household Income 65-74	\$84,175	\$99,667	\$101,220	Average Household Income 65-74	\$103,034	\$122,161	\$125,156
Average Household Income 75+	\$65,658	\$71,569	\$70,062	Average Household Income 75+	\$84,636	\$91,221	\$89,679

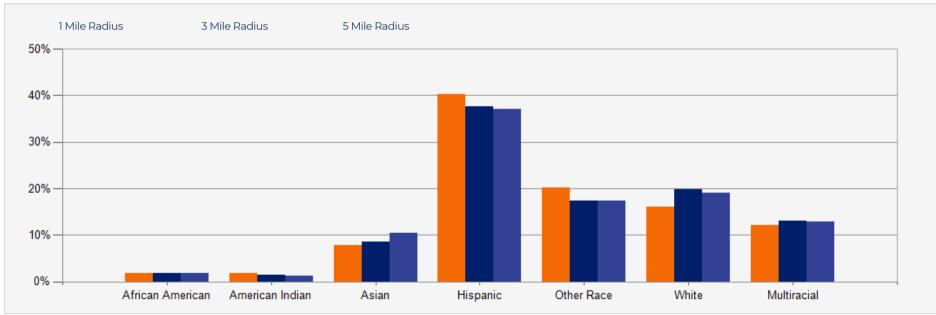


Source: esri

2024 Household Income

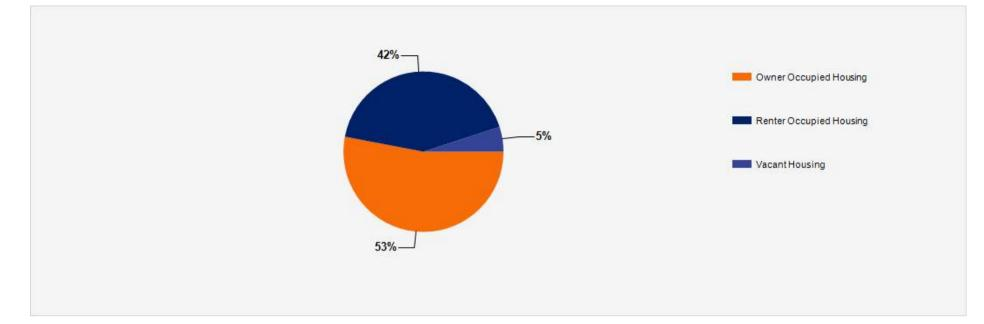


2024 Population by Race





Source: esri



2024 Household Income Average and Median



Source: esri

FULLY RENOVATED PROPERTY WITH TURNKEY BUSINESS FOR

CONFIDENTIALITY and DISCLAIMER

proprietary and strictly confidential. It is intended to be reviewed only by the party receiving it from Coldwell Banker Commercial and it should not be made available to any other person or entity without the written consent of Coldwell Banker Commercial. By taking possession of and reviewing the information contained herein the recipient agrees to hold and treat all such information in the strictest confidence. The recipient further agrees that recipient will not photocopy or duplicate any part of the offering memorandum. If you have no memorandum to Coldwell Banker Commercial. This offering memorandum has been prepared to provide summary. unverified financial and physical information to prospective purchasers, and to establish only a preliminary level of interest in the subject property. The information contained herein is not a Commercial has not made any investigation, and makes no warranty or representation with respect to the income or expenses for the subject property, the future projected financial performance of the property, the size and square footage of the property and improvements, the presence or absence of contaminating substances, PCBs or asbestos, the compliance with local, state and federal regulations, the physical condition of the improvements thereon, or financial condition or business prospects of any tenant, or any tenant's plans or intentions to continue its occupancy of the subject property. The information contained in this offering memorandum has been obtained from sources we believe reliable: however, Coldwell Banker Commercial has not verified, and will not verify, any of the information contained herein, nor has Coldwell Banker Commercial conducted any investigation regarding these matters and makes completeness of the information provided. All potential buyers must take Prospective buyers shall be responsible for their costs and expenses of investigating the subject property.

Exclusively Marketed by:

ROBERT IP

Robert.Ip@cbcnrt.com 626.394.2527 CalDRE # 01876261

