## edge







**Daytime Population 278,378** (5 Mile Radius)



Average Household Income

\$83,319 (5 Mile Radius)



Annual Area Visits

11,100,000

(Placer.Al)



Average Dwell Time **152 Mins** 

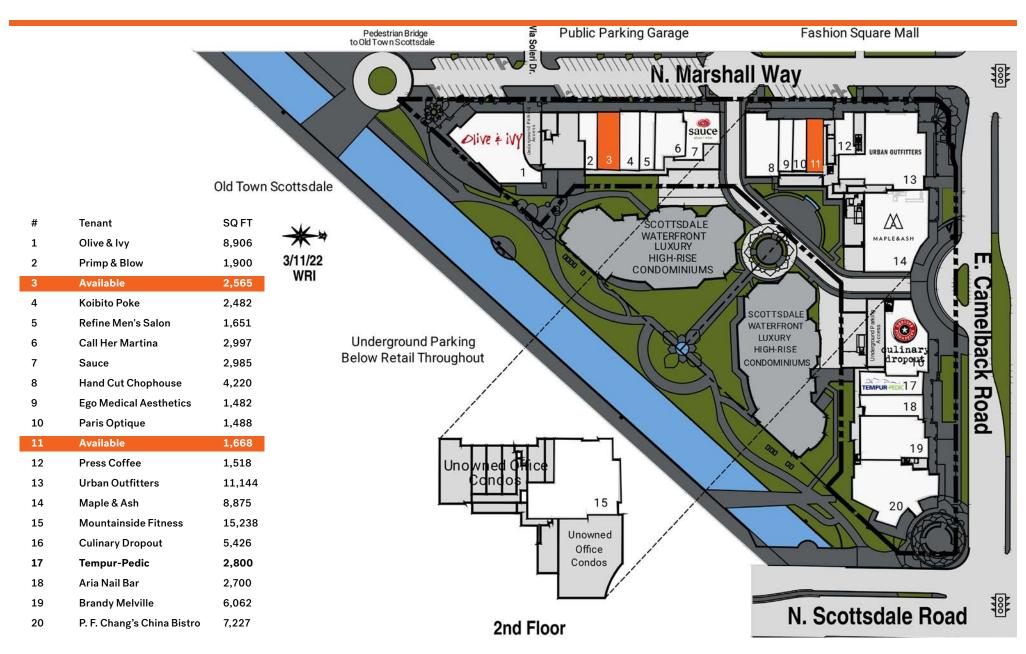
(Placer.AI)









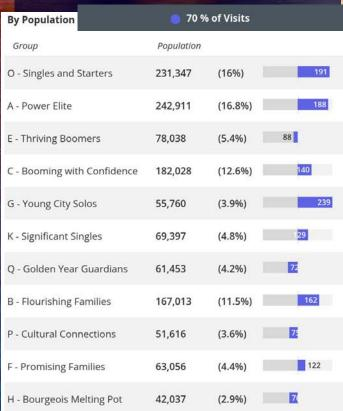


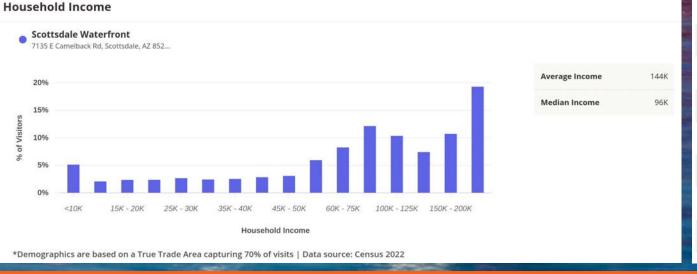


The average Scottsdale Waterfront shopper is one of the most highly sought demographic profiles.


**Shopper Median Household Income** \$96,000 (Placer.Al)

Bachelor's Degree or Higher 46.4% (Placer.Al)










## edge



## **LEDONNA SPONGBERG**

Principal ledonna@edge-re.com 602.774.3636 x3

## **SOFIA DEMSKI**

Associate sdemski@edge-re.com 602.774.3636 x7

The information contained herein was obtained from sources deemed to be reliable. Southwest Edge makes no warranties or guarantees to the completeness and accuracy thereof