121 W Midland Ave | Woodland Park, CO 80863





PRICE

\$450,000

PROPERTY TAXES

\$4,142 (2022)

PROPERTY

960 SF Building with 2,450 SF Patio

CITY/COUNTY

Woodland Park / Teller

ZONING

Central Business District

ABOUT THE PROPERTY

- Turnkey bar for sale in downtown Woodland Park
- All furniture, fixtures, and equipment included in the sale price
- Located on the signalized hard corner of W Midland Ave and S Center St
- Located on the entryway to Woodland Park's largest new development, Woodland Station, a 6.3-acre mixed-use project consisting of a restaurant, culinary school, events center, and housing
- Contact brokers for plans and equipment list

TRAFFIC COUNTS

W Midland Ave: w/o N Park St 31,000 VPD W Midland Ave: e/o N Park St 26,000 VPD

Year: 2017, 2022 | Source: Woodland Park, CO / Esri

DEMOGRAPHICS

	1 Mile	3 Miles	5 Miles
Population	4,915	11,490	13,644
Total Households	2,091	4,769	5,742
Avg. Household Income	\$102,682	\$114,037	\$113,671
Daytime Population	4,753	10,264	11,663
Year: 2022 Source: Esri			

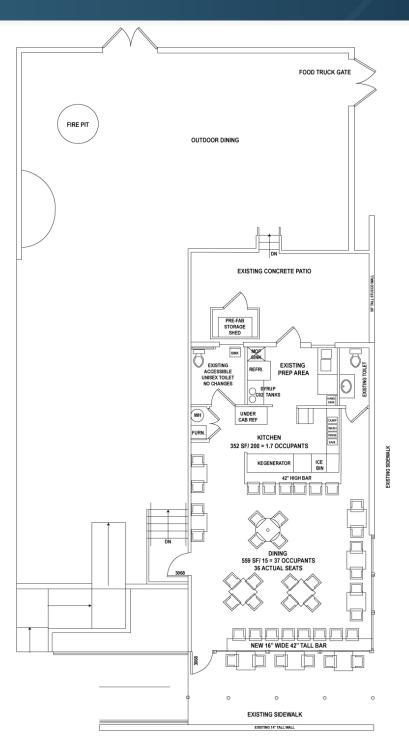
CONTACT

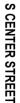
Patrick McGlinchey | 210.303.3149 | patrick.mcglinchey@srsre.com

Justin Gregory | 303.390.5240 | justin.gregory@srsre.com

121 W Midland Ave | Woodland Park, CO 80863









121 W Midland Ave | Woodland Park, CO 80863













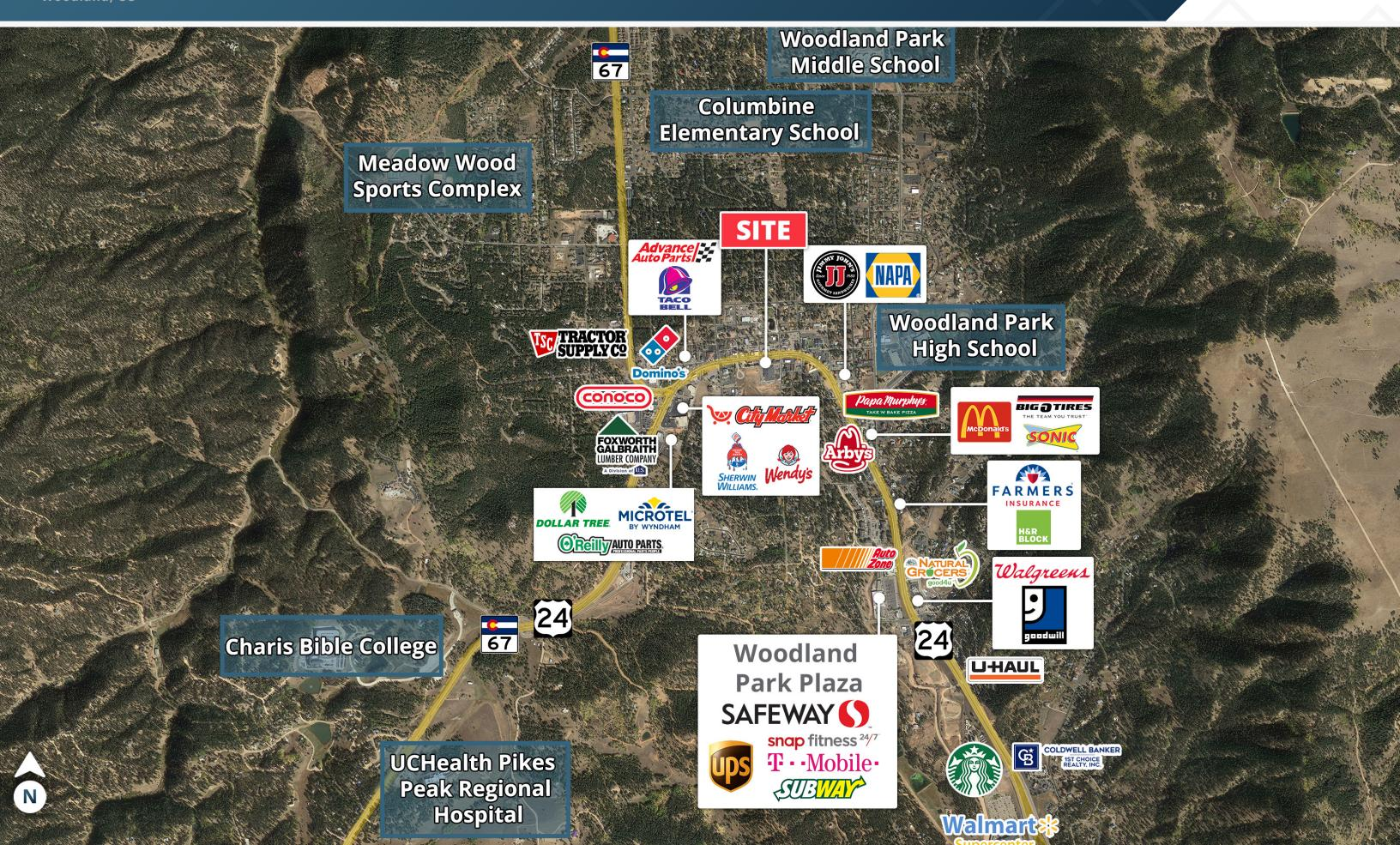
Downtown Woodland Park

Woodland, CO









121 W Midland Ave | Woodland Park, CO 80863



Chevenne

Larkspur **DEMOGRAPHIC HIGHLIGHTS** Greenland 3 Miles 5 Miles **Population** 1 Mile 2022 Estimated Population 4,915 11,490 13,644 Spruce 2027 Projected Population 4,928 11,540 13,731 Projected Annual Growth 2022 to 2027 0.05% 0.09% 0.13% Palmer Lake **Daytime Population** Woodmoor 2022 Daytime Population 4,753 10,264 11,663 Wall Monument 83 Workers 2,742 5,281 5.705 Residents 2,011 4,983 5,958 **Black Forest** Gleneagle Income 2022 Est. Average Household Income \$102,682 \$114,037 \$113,671 2022 Est. Median Household Income \$78,116 \$88,497 \$87,658 Air Force Academy **Households & Growth** 5,742 2022 Estimated Households 2,091 4,769 **United States** 2027 Projected Households 4,818 5,808 2,111 Air Force Academy Projected Annual Growth 2022 to 2027 0.19% 0.20% 0.23% **Race & Ethnicity** 2022 Est. White 86% 87% 87% Cascade Caref 2022 Est. Black or African American 1% 1% 1% Papeton 1% 1% 2022 Est. Asian or Pacific Islander 1% Manitou 2022 Est. American Indian or Native Alaskan 1% 0% 1% Springs Galley Colorado 2022 Est. Other Races 2% 2% 2% Springs 2022 Est. Hispanic 8% 7% 7% Stratton Meadows Seven Lakes Skinners Fort Carson Security



SRSRE.COM

© SRS Real Estate Partners

The information presented was obtained from sources deemed reliable; however SRS Real Estate Partners does not guarantee its completeness or accuracy.