



900 TOWER DRIVE

TROY, MI 48098

PROPERTY HIGHLIGHTS:

- · Electric vehicle charging stations on-site
- Recently renovated; impressive two-story lobby detailed with hardwood panels and granite floors
- · New fitness center
- Efficient and flexible floor plates accommodate a variety of space requirements
- Lower level can accommodate office storage or computer/data center
- Numerous nearby amenities including fine and casual dining, retail services, day-care, and hotels - Holiday Inn Express (walkable from parking lot)
- Immediate freeway access to I-75
- · Ample, well-lit, high-ratio parking
- · Signage available

The information provided herein along with any attachment(s) was obtained from sources believed to be reliable, however, Friedman Real Estate makes no guarantees, warranties, or representations as to the completeness or accuracy of such information and legal counsel is advised. All information provided is subject to verification and no liability for reliance on such information or errors or omissions is assumed. The presentation of this property is submitted subject to errors, omissions, change of price or conditions, prior sale or lease, or withdrawal without notice. Copyright © 2024 Friedman Real Estate. All rights reserved.

FOR MORE INFORMATION PLEASE CONTACT:



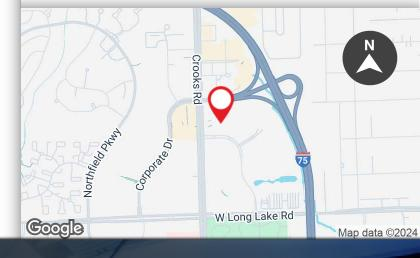
STEVE EISENSHTADT steve.eisenshtadt@freg.com



TODD HAWLEY todd.hawley@freg.com


248.324.2000

eCODE 049





TROY TOWER PROPERTY PHOTOS





TROY TOWER AVAILABILITY - FOURTEEN STORY HIGH RISE

AVAILABLE SUITES				
SPACE	LEASE RATE	LEASE TYPE	SIZE (SF)	
SUITE 115	\$17.50 SF/yr	+ Electric + 2024 Base Year	3,500 SF	
SUITE 200	\$17.50 SF/yr	+ Electric + 2024 Base Year	6,755 - 15,790 SF	
SUITE 300	\$17.50 SF/yr	+ Electric + 2024 Base Year	4,010 SF	
SUITE 335	\$17.50 SF/yr	+ Electric + 2024 Base Year	4,110 SF	
SUITE 375	\$17.50 SF/yr	+ Electric + 2024 Base Year	3,442 SF	
SUITE 300 + 335 + 375	\$17.50 SF/yr	+ Electric + 2024 Base Year	11,562 SF	
SUITE 400	\$17.50 SF/yr	+ Electric + 2024 Base Year	15,529 SF	
SUITE 500	\$17.50 SF/yr	+ Electric + 2024 Base Year	11,181 SF	
SUITE 700	\$17.50 SF/yr	+ Electric + 2024 Base Year	15,529 SF	
SUITE 800	\$17.50 SF/yr	+ Electric + 2024 Base Year	15,529 SF	

FRIEDMANREALESTATE.COM 34975 WEST TWELVE MILE ROAD FARMINGTON HILLS, MI 48331 INQUIRE@FREG.COM



TROY TOWER AVAILABILITY - TWO STORY ANNEX

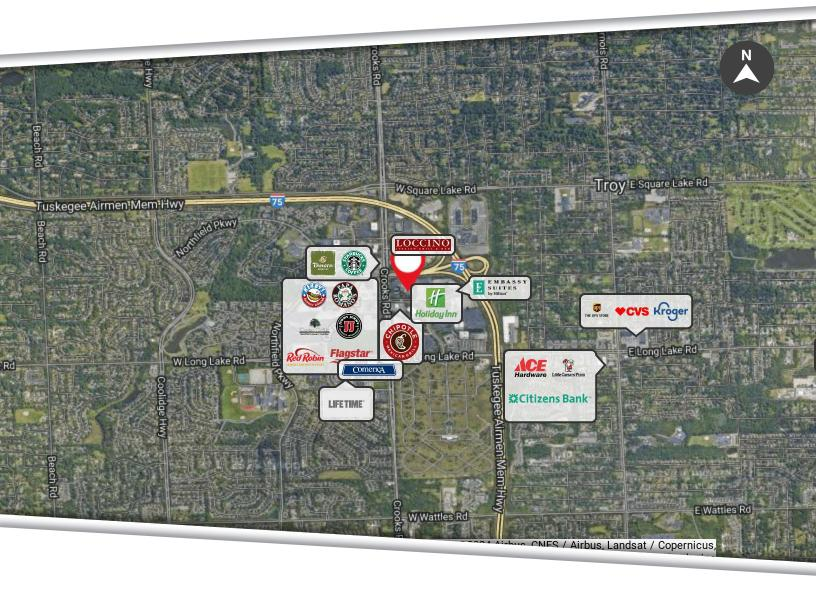
AVAILABLE SUITES				
SPACE	LEASE RATE	LEASE TYPE	SIZE (SF)	
LL Annex	\$17.50 SF/yr	+ Electric + 2024 Base Year	18,000 SF	
1st Floor Annex	\$17.50 SF/yr	+ Electric + 2024 Base Year	15,949 SF	
2nd Floor Annex	\$17.50 SF/yr	+ Electric + 2024 Base Year	21,641 SF	







TROY TOWER LOCATION **OVERVIEW**



FOR MORE INFORMATION PLEASE CONTACT:



