

DOWNTOWN CHAPPAQUA, NY 136 North Greeley Avenue



FOR SALE OR GROUND LEASE: Downtown Chappaqua Development Site

1.22 Acres

PROPERTY INFORMATION

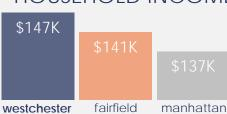
- Located right off main shopping strip
- Quick access to Saw Mill River Pkwy
- On-site ample parking
- Walking distance to Metro-North
- Rare stand-alone building
- Build to Suit
- Across from Post Office
- Zoning BR Retail Business
- Complete revitalization plan underway in downtown Chappaqua, including new sidewalks, planters, lighting and benches

NEW YORK'S WESTCHESTER COUNTY

STRONG SPENDING POWER

\$22 billion in Westchester RETAIL DEMAND

HIGH AVERAGE HOUSEHOLD INCOME



CALL OWNER'S EXCLUSIVE AGENT:

Joan Simon 914-779-8200 x 117 JSIMon@admiralrealestate.com

BROKERS PROTECTED



DOWNTOWN CHAPPAQUA, NY 136 North Greeley Avenue

ADDITIONAL PHOTOGRAPHS







CALL OWNER'S EXCLUSIVE AGENT:

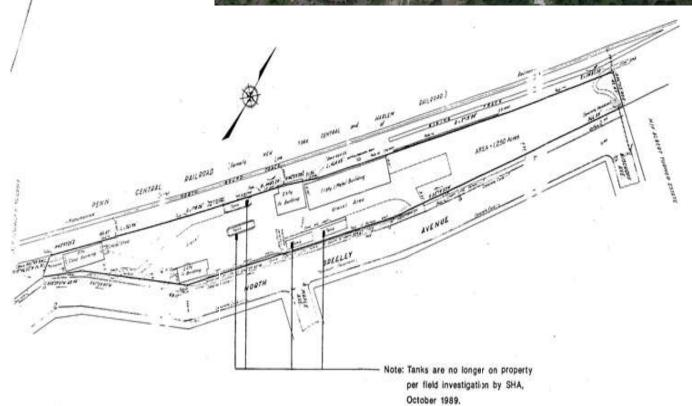
Joan Simon 914-779-8200 x 117 JSIMon@Admiralrealestate.com



DOWNTOWN CHAPPAQUA, NY 136 North Greeley Avenue

MAP AND SITE PLAN





CALL OWNER'S EXCLUSIVE AGENT:

JOAN SIMON 914-779-8200 x 117 JSIMON@ADMIRALREALESTATE.COM

BROKERS PROTECTED



DOWNTOWN CHAPPAQUA, NY

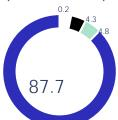
136 North Greeley Avenue



JUNE 2020 MEDIAN HOME SALES PRICE



2020 CHAPPAQUA HOME VALUES (1-Mile Radius)



- < \$100K</p>
- \$100-\$199K \$200-\$299K
- \$300-\$399K
- \$400-\$499K
- \$500K+

DEMOGRAPHICS

By Radius	1-Mile	3-Mile	5-Mile
Average HH Income	\$268,011	\$248,204	\$194,237
Median HH Income	\$199,291	\$179,283	\$129,191
Population	6,105	34,517	96,974
Total Households	2,258	11,775	32,344
Retail Potential	\$249M	\$1.2B	\$2.6B
Disposable Income	\$155,615	\$146,735	\$120,083

(3-Mile Radius)



- < \$100K</p>
- \$100-\$199K \$200-\$299K
- \$300-\$399K
- \$400-\$499K
- \$500K+









CALL OWNER'S EXCLUSIVE AGENT:

Joan Simon <u>914-779-8200</u> x 117 JSIMon@Admiralrealest<u>ate.com</u>

BROKERS PROTECTED