±3.26 ACRES SPRING, TEXAS 77389



KRISTEN MCDADE Managing Director T: +1 713 331 1796 kristen.mcdade@cushwake.com MATTHEW DAVIS Senior Director T: +1 713 331 1798 matthew.davis@cushwake.com RACHEL GRANSTROM Associate T: +1 713 260 0237 rachel.granstrom@cushwake.com CHARLIE MCGAHREN Associate T:+1 713 331 1772 charlie.mcgahren@cushwake.com



±3.26 ACRES SPRING, TEXAS 77389









TRACT

99

2022 DEMOGRAPHICS

-

P - EDi

POPULATION AVG. HOUSEH AVG. HOUSING

2016 TRAFFIC COUNTS

SPRING STUE SPRING STUE



	1-MILE	3-MILE	5-MILE
1	11,071	80,003	235,966
HOLD INCOME	\$90,585	\$98,263	\$90,012
IG VALUE	\$227,075	\$254,491	\$260,045

	CARS
BNER, east of ROSEVILLE DR.	
BNER, west of ROSEVILLE DR.	

S PER DAY 19,923

23,658



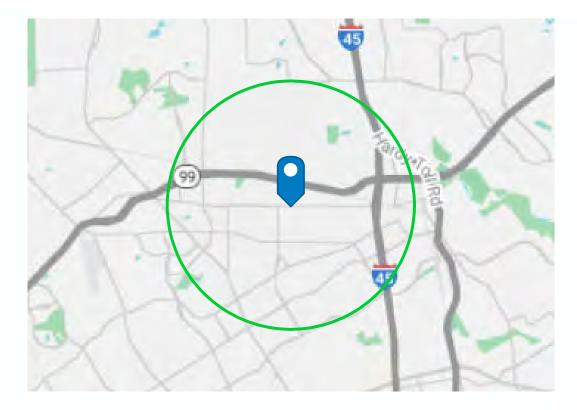
±3.26 ACRES SPRING, TEXAS 77389 | 3 Mile Radius











EDUCATIONAL ATTAINMENT

17%

High School Diploma

10%

Associate's Degree

3% GED/Alternative Credential

29%

14%

21%

Some

College/No

Degree

Graduate/Professional Bachelor's Degree Degree



2022 Total Daytime

Population

Population Density

(Pop/sq mi)

82,810

2022 Daytime Population: Workers

52%

EMPLOYMENT



2,929.5 2,950 2022 Daytime

2022 Total (SIC01-99) Businesses

POPULATION TIME SERIES 2010-2021

48%

2022 Daytime Population: Residents



34,725

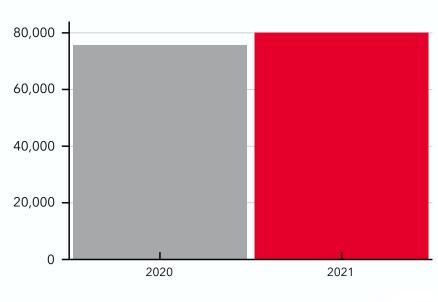
2022 Total (SIC01-99) Employees

> 0 0-4

6,000

4,000

2,000

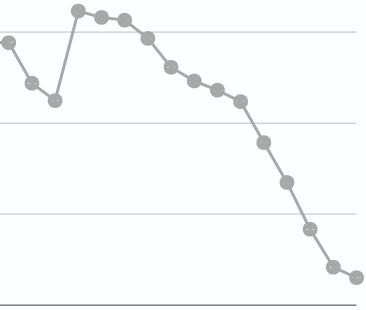


 \bigcirc Male Population (%) C Female





POPULATION BY AGE GROUP



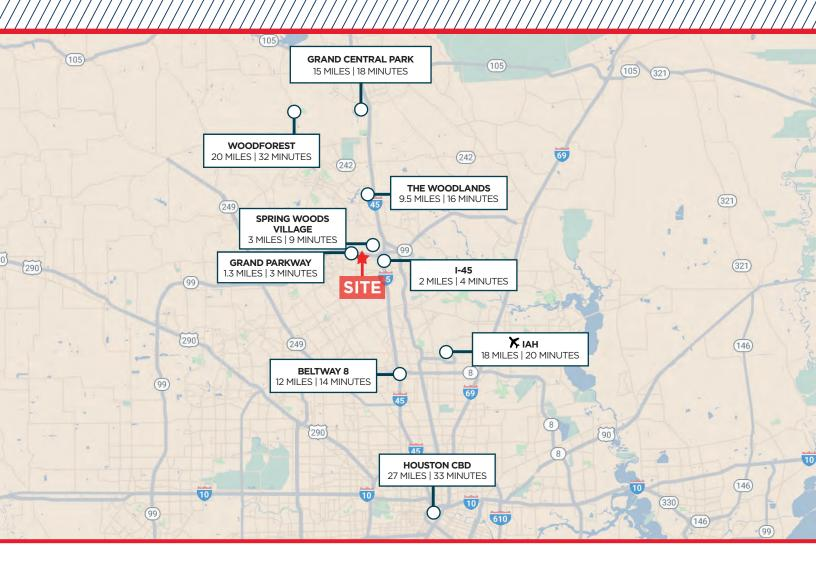
10-14 20-24 30-34 40-44 50-54 60-64 70-74 80-84

 \bigcirc



51% Population (%) 0.70% 2022-2027 Population: Compound Annual Growth Rate

±3.26 ACRES SPRING, TEXAS 77389



- ±3.26 acres at the NWC of Spring Stuebner Rd. and MeadowHill Dr. with 431.9' of frontage along Spring Stuebner Rd. and 268.4' of frontage along MeadowHill Dr. , 1 curb cut on Spring Stuebner
- Easy Access to I-45, Grand Parkway, and Hardy Toll Rd.

Contact Broker for pricing

KRISTEN MCDADE

MATTHEW DAVIS

Managing Director T: +1 713 331 1796 kristen.mcdade@cushwake.com

Senior Director T: +1 713 331 1798 matthew.davis@cushwake.com RACHEL GRANSTROM Associate T: +1 713 260 0237 rachel.granstrom@cushwake.com CHARLIE MCGAHREN Associate T:+1 713 331 1772 charlie.mcgahren@cushwake.com



©2022 Cushman & Wakefield. All rights reserved. The information contained in this communication is strictly confidential. This information has been obtained from sources believed to be reliable but has not been verified. NO WARRANTY OR REPRESENTATION, EXPRESS OR IMPLIED, IS MADE AS TO THE CONDITION OF THE PROPERTY (OR PROPERTIES) REFERENCED HEREIN OR AS TO THE ACCURACY OR COMPLETENESS OF THE INFORMATION CONTAINED HEREIN, AND SAME IS SUBMITTED SUBJECT TO ERRORS, OMISSIONS, CHANGE OF PRICE, RENTAL OR OTHER CONDITIONS, WITHDRAWAL WITHDRAWAL WITHDRAWAL WITHDRAWAL WITHDRAWAL WITHDRAWAL WITHDRAWAL MOTICE, AND TO ANY SPECIAL LISTING CONDITIONS IN SECOND TO BE THE PROPERTY OWNER(S). ANY PROJECTIONS, OPINIONS OR ESTIMATES ARE SUBJECT TO UNCERTAINTY AND DO NOT SIGNIFY CURRENT OR FUTURE PROPERTY PERFORMANCE.