

ARCIFORM BUILDING

Warehouse Space: 9,500 SF

2303 N Randolph Avenue, Portland, OR 97227

- Grade level warehouse space available for Lease as well as optional office space if needed
- · One (1) grade level door and high ceilings.
- Great North Portland location which provides easy access to I-5, I-84,
 I-405 and Downtown Portland


KENNY HOUSER, SIOR

Principal Broker | Licensed in OR & WA 503-517-9875 | kenny@capacitycommercial.com

CHRIS KAPPES

Associate Broker | Licensed in OR & WA 503-517-7127 | chris@capacitycommercial.com





PROPERTY DETAILS		
Address	2303 N Randolph Avenue, Portland OR	
Available Space	9,500 SF	
Optional Office Space Available	Up to 3,000 SF	
Clear Height	26'	
Dock Loading	N/A	
Grade Loading	One (1) Grade Level Door	
Power	Heavy	
Lease Rate	Call Brokers for Rates	

Location Features

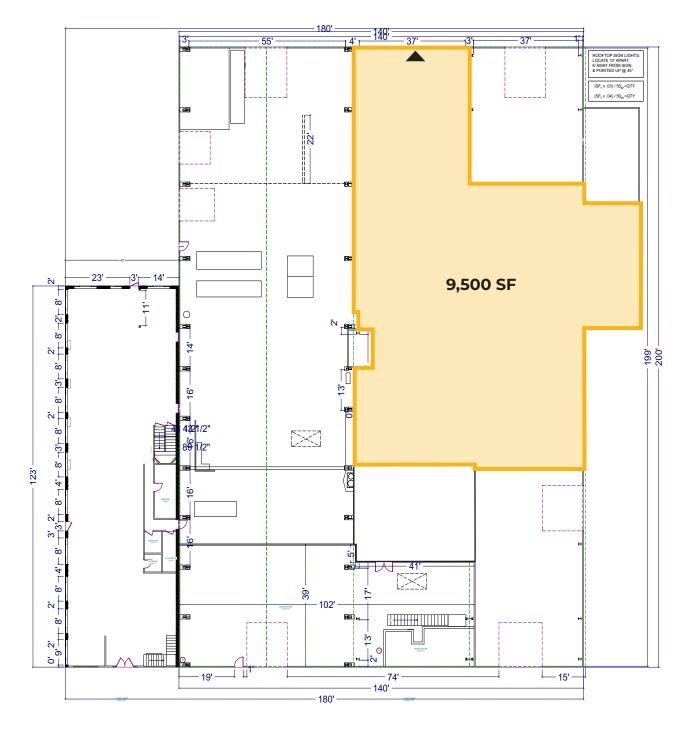
- Great North Portland location which provides easy access to I-5, I-84, I-405 and Downtown Portland
- Ten minute walk to Albina/Mississippi MAX Station
- Convenient street parking on N. Randolph, Nesmith, and Loring Streets

Nearby Highlights

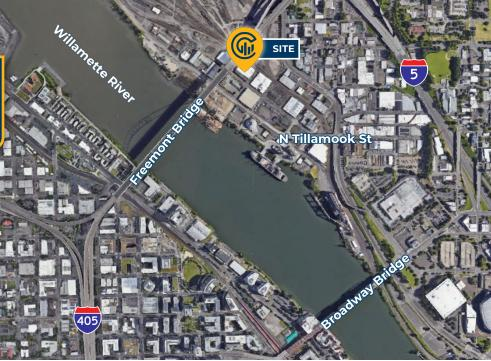
- Seven Bridges Winery
- · Bernstein's Bagels
- · Widmer Brothers Brewing
- McMenamins White Eagle Saloon
- · Tamale Boy
- · Beam & Anchor
- Bridgetown CrossFit and Barbell Club
- Icon Tattoo

- · Camellia Grove Kombucha
- · Massage & Yoga Portland
- Findlay Hats
- · Public Storage
- · Lazy Days Brewing
- North St Bags
- · Chuck J & S Grocery
- · Metropolis Cycle Repair
- Paradise Tattoo









Map data 2023 © AlphaMap © Mapbox © OpenStreetMap





Walk Score® "Walker's Paradise"



Bike Score® "Biker's Paradise"



65

Transit Score® "Good Transit"

Ratings provided by

AREA DEMOGRAPHICS				
Population	1 Mile	3 Mile	5 Mile	
2023 Estimated Population	28,691	198,073	393,186	
2028 Projected Population	28,498	195,162	379,389	
2020 Census Population	27,230	195,993	397,364	
2010 Census Population	15,446	161,873	344,142	
Projected Annual Growth 2023 to 2028	-0.1%	-0.3%	-0.7%	
Historical Annual Growth 2010 to 2023	7.6%	2.1%	1.5%	
Households & Income				
2023 Estimated Households	17,009	105,014	190,910	
2023 Est. Average HH Income	\$138,192	\$134,226	\$142,885	
2023 Est. Median HH Income	\$98,957	\$99,806	\$103,868	
2023 Est. Per Capita Income	\$82,670	\$71,624	\$69,782	
Businesses				
2023 Est. Total Businesses	2,943	22,604	34,913	
2023 Est. Total Employees	30,650	215,802	302,009	

Demographic Information, Traffic Counts, and Merchant Locations are Provided by REGIS Online at SitesUSA.com ©2024, Sites USA, Chandler, Arizona, 480-491-1112 Demographic Source: Applied Geographic Solutions 11/2023, TIGER Geography - RS1

KENNY HOUSER, SIOR

Principal Broker | Licensed in OR & WA 503-517-9875 | kenny@capacitycommercial.com

CHRIS KAPPES

Associate Broker | Licensed in OR & WA 503-517-7127 | chris@capacitycommercial.com

ARCIFORM BUILDING