

ARTHUR PETER 310.395.2663 x101 arthur@parcommercial.com jeff@parcommercial.com Lic#01068613



Property Characteristics

3679 MOTOR AVENUE Palms, CA 90034

SUITE 200: Approximately 1,807 rentable square feet

• Bull pen area, 3 windowed offices, 3 interior offices

SUITE 205: Approximately 550 rentable square feet

• 1 windowed office with washroom

SUITE 300: Approximate Feet rentable square feet

• 4 office reception and bull pen

SUITE 301: Approximately 1,680 rentable square feet

• 5 windowed offices, kitchen and reception

 Extensively remodeled and professionally managed building

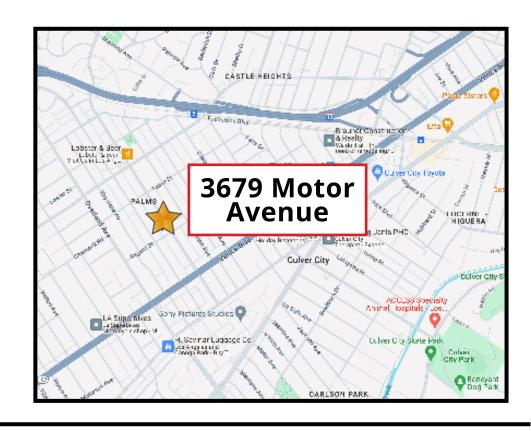
- Move-in ready offices with operable windows
- Close to Sony Studios, Century City, Santa Monica, **Downtown Los Angeles and Downtown Culver is just** minutes away
- Easy access to both 405 and 10 freeways
- Ideal for creative offices and therapist
- Walkable distance to Expo Line Palms Station

RATE: \$2.60 per square foot per month, Full Service Gross

AVAILABLE: Immediately

PARKING: \$100 per space per month

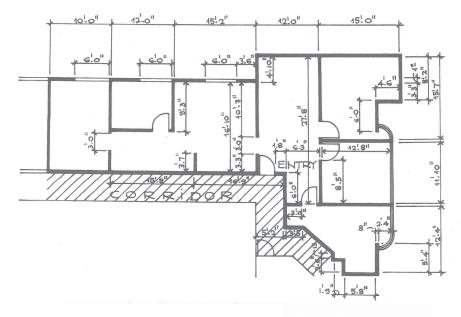
TERM: 3-5 years



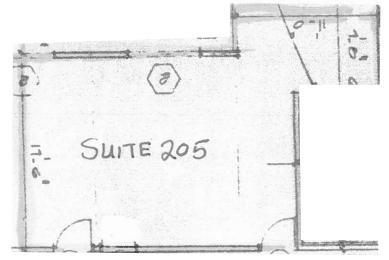


ARTHUR PETER 310.395.2663 x101 arthur@parcommercial.com jeff@parcommercial.com

Suite 200: 1,807 RSF



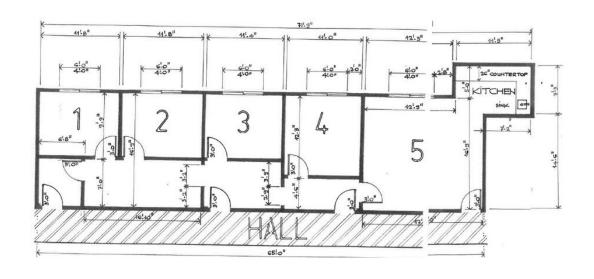
Suite 205: 550 RSF





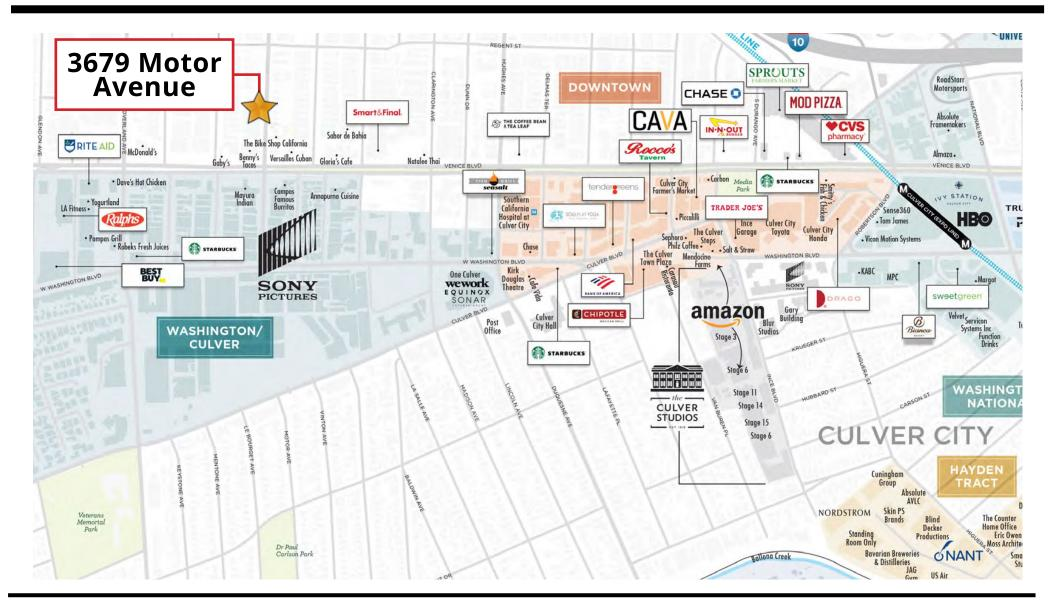
ARTHUR PETER 310.395.2663 x101 arthur@parcommercial.com jeff@parcommercial.com Lic#01068613

Suite 301: 1,680 RSF





ARTHUR PETER 310.395.2663 x101 arthur@parcommercial.com jeff@parcommercial.com Lic#01068613





ARTHUR PETER 310.395.2663 x101 arthur@parcommercial.com jeff@parcommercial.com Lic#01068613

3679 MOTOR AVENUE

Palms, CA 90034



Median Home Value

\$1,075,750



Apparel, Food/Entertainment & Services


\$477,756 2023 yearly consumer spending



Estimated Population



Housing Units 27,587



Educational Attainment with college or higher degree



Average Household Income \$110,840

POPULATION	1-MILE RADIUS	3-MILE RADIUS	5-MILE RADIUS
2028 Projected Population	52,071	298,952	777,006
2023 Estimated Population	53,089	304,178	789,224
2010 Census Population	52,835	299,490	770,701
Growth 2023-2028	-1.92%	-1.72%	-1.55%
Growth 2010-2023	0.48%	1.57%	2.40%
2023 HOUSEHOLDS BY HH INCOME \$50,000 +			
\$50,000-\$74,999	3,637	18,121	45,043
\$75,000-\$99,000	3,760	15,535	37,223
\$100,000 +	10,710	64,504	17,347
TOTAL	18,107	98,160	253,613
2023 Estimated Average HH Income	\$110,840	\$124,679	\$126,054
2023 Estimated Households	24,731	132,585	347,986



ARTHUR PETER 310.395.2663 x101 arthur@parcommercial.com jeff@parcommercial.com Lic#01068613



PALMS

populated densely is neighborhood with a current population of 53,089. It's located on the Westside of L.A., just north of Culver City. To the south is Cheviot Hills, Beverlywood and Rancho Park. To the east, you'll find Mid City, and to the west is Mar Vista and Venice. Palm has an average age range of 19 to 35 years old and is primarily for singles or small families.

Palms has an endless supply of entertainment from dining to nightlife and everything in between — there's never a dull moment here. There are many popular dining areas in the neighborhood, such as The Irish Times Pub & Restaurant, Lobster & Beer and The Doughroom, known for its pizza, craft beer and use of local ingredients.



ARTHUR PETER 310.395.2663 x101 arthur@parcommercial.com jeff@parcommercial.com Lic#01068613