

# LogistiCenter® at Fairfield

2110 - 2150 Cordelia Road, Fairfield, CA





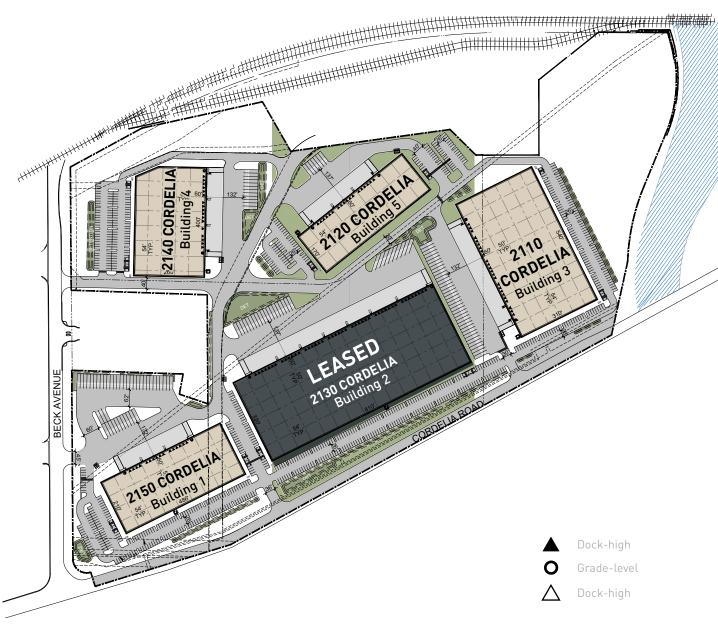
## **New Construction**

LogistiCenter® at Fairfield



## **Building Specifications**

5 Building Park



### **Overall Site Specifications**

Site size: 48.9 Acres
Car parking: 784 Stalls
Trailer parking: 122 Stalls

#### • Building 1

• 2150 Cordelia Rd: 102,705 SF

• Building 2 - LEASED

• 2130 Cordelia Rd: 260,022 SF

#### • Building 3

• 2110 Cordelia Rd: 168,219 SF

#### • Building 4

• 2140 Cordelia Rd: 103.032 SF

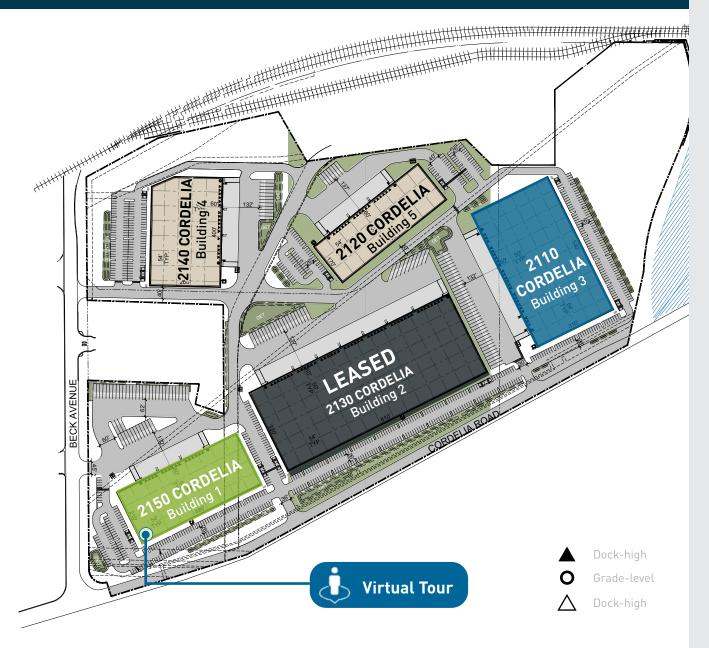
#### • Building 5

• 2120 Cordelia Rd: 83,214 SF



## **Building Specifications**

5 Building Park



### 2150 Cordelia Rd - Building 1

Footprint	102,705 SF	
Spec office	3,520 SF	
Clear height	32'	
Dock-high doors	16	
(Including 8 doors with 40,000 lb levelers)		
Grade-level doors	2	
Column spacing	50' x 54' (typ)	
Car parking	185 stalls	
Trailer parking	35 stalls	
Sprinklers	ESFR	
Power	2,500a 277/480v	

Click for Building 1 Floor Plan and Spec Office

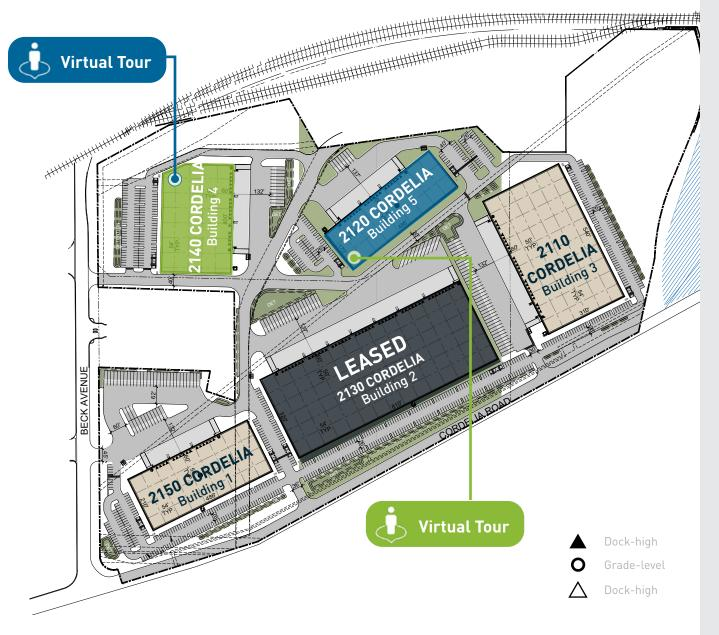
### 2110 Cordelia Rd - Building 3

Footprint	168,219 SF	
Spec office	3,720 SF	
Clear height	36.	
Column spacing	54' x 50' (typ)	
Dock-high doors	24	
(Including 12 doors with 40,000 lb levelers)		
Grade-level doors	2	
Car parking	145 stalls	
Trailer parking	40 stalls	
Sprinklers	ESFR	
Power	2,000a 277/480v	

Click for Building 3 Floor Plan and Spec Office

## **Building Specifications**

5 Building Park



#### 2140 Cordelia Rd - Building 4

Footprint	103,032 SF	
Spec office	3,260 SF	
Clear height	32'	
Column spacing	50' x 54' (typ)	
Dock-high doors	17	
(Including 9 doors with 40,000 lb levelers)		
Grade-level doors	2	
Car parking	125 stalls	
Trailer parking	12 stalls	
Sprinklers	ESFR	
Power	2,000a 277/480v	

Click for Building 4 Floor Plan and Spec Office

### 2120 Cordelia Rd - Building 5

Footprint	83,214 SF	
Spec office	3,300 SF	
Clear height	32'	
Column spacing	50' x 54' (typ)	
Dock-high doors	18	
(Including 9 doors with 40,000 lb levelers)		
Grade-level doors	2	
Car parking	106 stalls	
Trailer parking	7 stalls	
Sprinklers	ESFR	
Power	2,000a 277/480v	

Click for Building 5 Floor Plan and Spec Office

### Location

Ports & Transportation	Miles	
Port of Richmond	33	
Port of Oakland	40	
Port of Stockton	54	
Sacramento Airport	48	
Oakland Airport	49	
SFO International Airport	59	

Cities	Miles
Napa	12
Walnut Creek	30
Oakland	41
Sacramento	44
San Francisco	47
Stockton	54
Hayward	56
San Jose	79





## **Local Access**

### **MAP KEY**

Freeway Access

Less Than .5 MI to HWY 12

2.3 MI TO I-80

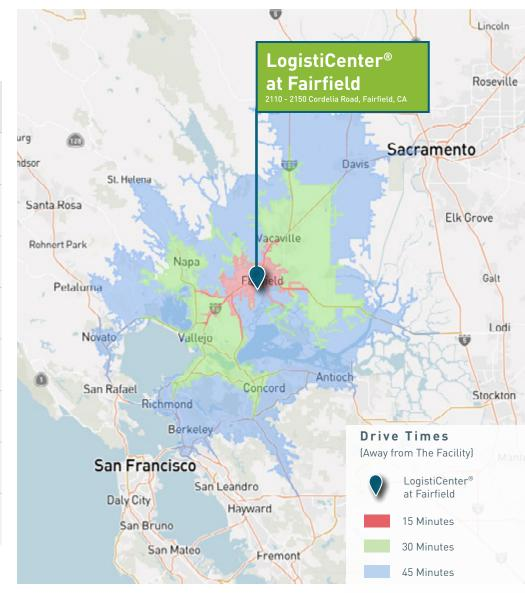
## **Demographics**

Access to consumers and a reliable workforce

### **Demographics**

Within a 45-Minute Drive (2024)

	15-min drive	30-min drive	45-min drive
Total Population	139,477	684,451	1,898,168
Total Households	46,159	239,244	682,132
Millennial Population (% of total)	25.58%	25.38%	25.54%
2024 Generation X Population (% of total)	19.51%	20.01%	19.49%
Median Household Income	\$98,797	\$103,582	\$109,315
Household Income of \$200,000 & greater	7,350	43,997	163,464
Manufacturing Workers	3,379	18,506	44,149
Warehouse/Distribution Workers	755	6,674	21,333



### Why Choose Fairfield?

### **Fairfield**

#### Phenomenal Growth & Affordable

The fastest growing city in the North Bay from 2010-2023.

In the top quintile for housing affordabilitity in Northern California with a median home value of \$620,000, Fairfield is 47% more affordable than Alameda County and 31% more affordable than Contra Costa County.

#### **Industrial Labor Profile**

The transportation and warehousing labor sector has a large excess labor force, with the labor force exceeding the number of jobs by over 3,000 workers.

Over 3,200 existing warehouse jobs in Fairfield.

Strong concentration of Packaging and Filling Machine Operators, almost 2.8 times the national average.

#### **Consumers**

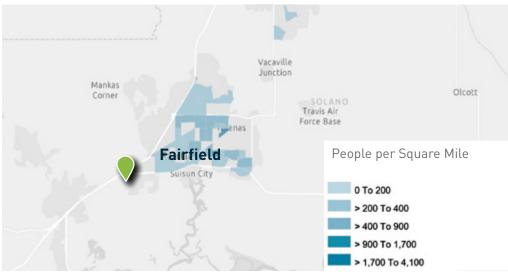
Access to over 27,000 Households directly in Fairfield that make more than \$200,000.

### **Operational Cost Savings**

	LogistiCenter® At Fairfield	Vacaville	Oakley
Annual Transit Cost	\$143,810	\$202,254	\$217,000
% Higher Cost Than Fa	irfield	40.6%	50.9%

When comparing the cost of travel from the Port of Oakland to a warehouse location to Napa, Vacaville costs 40.6% more and Oakley costs 50.9% more than the cost of operating out of the LogistiCenter at Fairfield.

### Warehouse & Distribution Labor



### **Building Features**



32' - 36' clear height for high pile storage



A warehouse to fit any need



Excellent proximity for a last mile facility



Immediate access I-80 & HWY 12







# LogistiCenter® at Fairfield

2110 - 2150 Cordelia Road, Fairfield, CA

### **About Dermody**

Dermody is a privately-owned real estate investment, development and management firm that specializes in the acquisition and development of logistics real estate in strategic locations for e-commerce fulfillment centers, third-party logistics and distribution customers. Founded in 1960, Dermody has invested more than \$10 billion of total capital across all platforms nationwide, having acquired and developed approximately 110 million square feet of logistics and industrial facilities. In addition to its corporate office in Reno, Nev., it has regional offices in northern and southern California, Atlanta, Phoenix, Seattle, Chicago, Dallas, Indianapolis and New Jersey. For more information, visit www.Dermody.com.

### About the LogistiCenter® Brand

LogistiCenter® is a national trademark brand, owned and developed by Dermody. It represents the firm's business philosophy of developing Class A distribution facilities that meet the supply-chain requirements of the most innovative companies. All LogistiCenter® facilities are designed to meet best practices in sustainable design and construction, and incorporate building features, such as additional clear height and extra trailer and car parking, that enable companies to execute their operations more effectively and efficiently.

### **About JLL**

Although information has been obtained from sources deemed reliable, JLL does not make any guarantees, warranties or representations, express or implied, as to the completeness or accuracy as to the information contained herein. Any projections, opinions, assumptions or estimates used are for example only. There may be differences between projected and actual results, and those differences may be material. JLL does not accept any liability for any loss or damage suffered by any party resulting from reliance on this information. If the recipient of this information has signed a confidentiality agreement with JLL regarding this matter, this information is subject to the terms of that agreement. ©2025 Jones Lang LaSalle Brokerage, Inc. All rights reserved.



Matt Bracco +1 925 200 3537 RE Lic #01185434 matt.bracco@jll.com

Glen Dowling +1 415 299 6868 RE Lic #00890450 glen.dowling@jll.com

Chris Neeb +1 707 495 7777 RE Lic #01324612 chris.neeb@jll.com

Patrick J Metzger +1 510 285 5362 RE Lic #01888895 patrickj.metzger@jll.com

